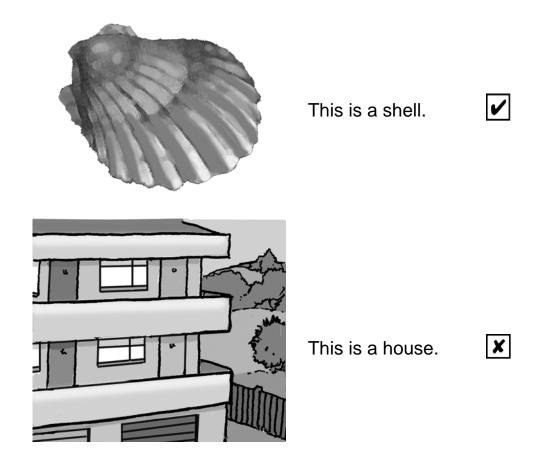
Part 1 - 5 questions -


Look and read. Put a tick (\checkmark) or a cross (X) in the box. There are two examples.

Examples



Questions

1



Part 1 - 5 questions -

2



This is an eye.


3



This is a plane.


Ш

4



This is a street.


5



This is a banana.

Part 2 - 5 questions -

Look and read. Write yes or no. There are two examples.



Examples The woman is sitting in the park. yes There's a bike under the chair. <u>no</u> **Questions** The man is eating. There are four ice-creams in the picture. The children are in front of the shop. 3 The girl in the boat is waving. There is a hat in the water between two lizards.

Part 3 - 5 questions -

Look at the pictures. Look at the letters. Write the words. There is one example.

Example

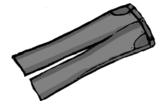


<u>s o c k</u>

c s k o

Questions

1



2



3



4



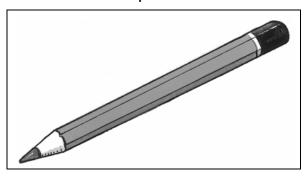
5



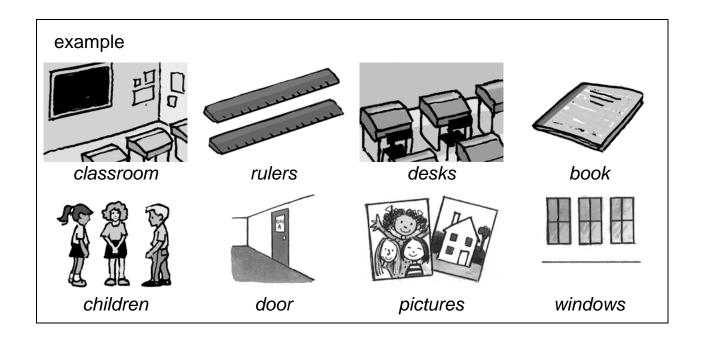
Part 4 - 5 questions -

Read this. Choose a word from the box. Write the correct word next to numbers 1-5. There is one example.

A pencil



You can see me in the <u>classroom</u> at school. (1) want me when they have their lessons. You can find me on their (2) _____. They put me with their pens, rubbers and (3) _____ . I can write in a (4) ____ . I can draw black and white (5) _____ too. When I am old I am very small. What am I? I am a pencil.



Part 5 - 5 questions -

Look at the pictures and read the questions. Write one-word answers. There are two examples.



How many frogs are there? two What is the teacher doing? drawing a pineapple Questions

1 How many fish are there?

Part 5 - 5 questions -



- 2 Who is pointing to the frogs?
- 3 Where are the frogs now? under the _____



- 4 What is the teacher holding? a _____
- 5 Where are the children putting the frogs? in the _____