



Teacher's Edition

Jack C. Richards

with Jonathan Hull and Susan Proctor



CAMBRIDGE UNIVERSITY PRESS

University Printing House, Cambridge CB2 8BS, United Kingdom

One Liberty Plaza, 20th Floor, New York, NY 10006, USA

477 Williamstown Road, Port Melbourne, VIC 3207, Australia

4843/24, 2nd Floor, Ansari Road, Daryaganj, Delhi – 110002, India

79 Anson Road, #06–04/06, Singapore 079906

Cambridge University Press is part of the University of Cambridge.

It furthers the University's mission by disseminating knowledge in the pursuit of education, learning and research at the highest international levels of excellence.

www.cambridge.org Information on this title: www.cambridge.org/9781108406062

© Cambridge University Press 1990, 2017

This publication is in copyright. Subject to statutory exception and to the provisions of relevant collective licensing agreements, no reproduction of any part may take place without the written permission of Cambridge University Press.

First published 1990 Second edition 1997 Third edition 2005 Fourth edition 2013 20 19 18 17 16 15 14 13 12 11 10 9 8 7 6 5 4 3 2 1

Printed in Malaysia by Vivar Printing

A catalogue record for this publication is available from the British Library

ISBN ISBN ISBN ISBN ISBN ISBN ISBN ISBN	9781316620311 9781316620359 9781316620427 9781316620441 9781316620458 9781316620472 9781316622476 9781316622544 9781316622667 9781108406062 9781108406062	Student's Book with Online Self-Study 1 Student's Book with Online Self-Study 1A Student's Book with Online Self-Study 1B Student's Book with Online Self-Study and Online Workbook 1 Student's Book with Online Self-Study and Online Workbook 1A Student's Book with Online Self-Study and Online Workbook 1B Workbook 1 Workbook 1A Workbook 1B Teacher's Edition 1 Class Audio CDs 1
ISBN	9781316622667	Workbook 1B
	<i>,</i> , , , , , , , , , , , , , , , , , , ,	
ISBN ISBN	9781316622261 9781316623909	Full Contact with Online Self-Study 1
ISBN ISBN ISBN	9781316623916 9781316623923 9781316622230	Full Contact with Online Self-Study 1A Full Contact with Online Self-Study 1B Presentation Plus Level 1

Additional resources for this publication at www.cambridge.org/interchange

Cambridge University Press has no responsibility for the persistence or accuracy of URLs for external or third-party internet websites referred to in this publication, and does not guarantee that any content on such websites is, or will remain, accurate or appropriate. Information regarding prices, travel timetables, and other factual information given in this work is correct at the time of first printing but Cambridge University Press does not guarantee the accuracy of such information thereafter.

CONTENTS

	troduction					
Pl	an of Book 1	iv				
In	formed by teachers	viii				
Tł	ne Fifth Edition of Interchange	Х				
St	udent's Book overview	xi				
	Self-study overview					
	Online Workbook overview					
	orkbook overview	xvii				
	acher's Edition and Assessment Program overviews	xviii				
	esentation Plus overview	xix				
	mbridge.org/interchange and Video Program overviews	XX				
	troduction to the CEFR	xxi				
	sential teaching tips	xxii				
CI	assroom language	xxiii				
Те	eaching notes					
1	Where are you from?	T-2				
2	What do you do?	T-8				
	Progress check	T-14				
3	How much are these?	T-16				
4	Do you play the guitar?	T-22				
	Progress check	T-28				
5	What an interesting family!	T-30				
6	How often do you run?	T-36				
	Progress check	T-42				
7	We went dancing!	T-44				
8	How's the neighborhood?	T-50				
	Progress check	T-56				
9	What does she look like?	T-58				
10	Have you ever been there?	T-64				
	Progress check	T-70				
	It's a really nice city.	T-72				
12	It's important to get rest.	T-78				
	Progress check	T-84				
13	What would you like?	T-86				
14	It's the coldest city!	T-92				
	Progress check	T-98				
	What are you doing later?	T-100				
16	How have you changed?	T-106				
	Progress check	T-112				
	Interchange activities	T-114				
	Grammar plus	T-132				
	Grammar plus answer key	T-148				
	dditional resources					
	opendix .	T-151				
	inguage summaries	T-152				
	orkbook answer key	T-168				
Cr	redits	T-184				

Plan of Book 1

	Titles/Topics	Speaking	Grammar
	UNIT 1PAGES 2–7Where are you from?Introductions and greetings; names, countries, and nationalitiesUNIT 2PAGES 8–13	Introducing oneself; introducing someone; checking information; exchanging personal information; saying hello and good-bye; talking about school subjects	Wh-questions and statements with be; questions with what, where, who, and how; yes/no questions and short answers with be; subject pronouns; possessive adjectives
	What do you do?Jobs, workplaces, and school; dailyschedules; clock timePROGRESS CHECKPAGES 14–15	Describing work and school; asking for and giving opinions; describing daily schedules	Simple present Wh-questions and statements; question: when; time expressions: at, in, on, around, early, late, until, before, and after
	UNIT 3 PAGES 16–21		
	How much are these? Shopping and prices; clothing and personal items; colors and materials UNIT 4 PAGES 22–27	Talking about prices; giving opinions; discussing preferences; making comparisons; buying and selling things	Demonstratives: this, that, these, those; one and ones; questions: how much and which; comparisons with adjectives
	Do you play the guitar? Music, movies, and TV programs; entertainers; invitations and excuses; dates and times PROGRESS CHECK PAGES 28–29	Talking about likes and dislikes; giving opinions; making invitations and excuses	Yes/no and Wh-questions with <i>do</i> ; question: <i>what kind</i> ; object pronouns; modal verb <i>would</i> ; verb + <i>to</i> + verb
3000	UNIT 5 PAGES 30–35		
	What an interesting family!Family members; typical familiesUNIT 6PAGES 36-41	Talking about families and family members; exchanging information about the present; describing family life	Present continuous yes/no and Wh-questions, statements, and short answers; quantifiers: all, nearly all, most, many, a lot of, some, not many, and few; pronoun: no one
	How often do you run?Sports, fitness activities, and exercise; routinesPROGRESS CHECKPAGES 42-43	Asking about and describing routines and exercise; talking about frequency; discussing sports and athletes; talking about abilities	Adverbs of frequency: always, almost always, usually, often, sometimes, hardly ever, almost never, and never; questions: how often, how long, how well, and how good; short answers
	UNIT 7 PAGES 44–49		
	We went dancing! Free-time and weekend activities UNIT 8 PAGES 50–55	Talking about past events; giving opinions about past experiences; talking about vacations	Simple past yes/no and Wh-questions, statements, and short answers with regular and irregular verbs; past of <i>be</i>
	How's the neighborhood? Stores and places in a city; neighborhoods; houses and apartments PROGRESS CHECK PAGES 56–57	Asking about and describing locations of places; asking about and describing neighborhoods; asking about quantities	There is/there are; one, any, and some; prepositions of place; quantifiers; questions: how many and how much; count and noncount nouns

Pronunciation/Listening	Writing/Reading	Interchange Activity
Linked sounds Listening for names, countries, and school subjects	Writing questions requesting personal information "Is Your Name Trendy?": Reading about popular names	"Getting to know you": Collecting personal information about classmates PAGE 114
Syllable stress Listening to descriptions of jobs and daily routines	Writing a biography of a classmate "My Parents Don't Understand My Job!": Reading about four jobs	"What we have in common": Finding similarities in classmates' daily schedules PAGE 115
Sentence stress Listening to people shopping; listening for items, colors, and prices	Writing about favorite clothes "Online Shopping: The Crazy Things People Buy": Reading about unusual online items	"Flea market": Buying and selling things PAGES 116–117
 Intonation in questions Listening for likes and dislikes	Writing text messages "The World's Most Powerful Female Musician": Reading about a famous musician	"Are you free this weekend?": Making plans; inviting and giving excuses PAGE 118
 Intonation in statements Listening for family relationships	Writing an email about family "Do Families Spend a Lot of Time Together?": Reading about four families	"Is that true?": Finding out information about classmates' families PAGE 119
Intonation with direct address Listening to people talking about free-time activities; listening to descriptions of sports participation	Writing about weekly activities "Fit and Healthy? Take the Quiz!": Reading about health and taking a quiz	"What's your talent?": Finding out about classmates' abilities PAGE 120
 Reduction of <i>did you</i> Listening to descriptions and opinions of past events and vacations	Writing a blog post "Awesome Vacations": Reading about different kinds of vacations	"Memories": Playing a board game PAGE 121
Reduction of <i>there is/there are</i> Listening for locations and descriptions of places	Writing about neighborhoods "Hip Neighborhoods of the World": Reading about popular neighborhoods	"Where are we?": describing and guessing locations PAGE 122

	Titles/Topics	Speaking	Grammar
111-1	UNIT 9 PAGES 58–63 What does she look like?	Asking about and describing people's	Questions for describing people:
	Appearance and dress; clothing and clothing styles; people UNIT 10 PAGES 64–69	appearance; identifying people	Whatlook like, how old, how tall, how long, and what color; modifiers with participles and prepositions
.	Have you ever been there?Past experiences; unusual activitiesPROGRESS CHECKPAGES 70–71	Describing past experiences; exchanging information about past experiences and events	Present perfect yes/no and Wh- questions, statements, and short answers with regular and irregular past participles; <i>already</i> and <i>yet</i> ; present perfect vs. simple past; for and <i>since</i>
500	UNIT 11 PAGES 72–77		
	It's a really nice city. Cities; hometowns; countries	Asking about and describing cities; asking for and giving suggestions; talking about travel	Adverbs before adjectives; conjunctions: and, but, though, and however; modal verbs can and should
	UNIT 12 PAGES 78–83 It's important to get rest.	Talking about health problems;	Adjective + infinitive; noun +
	Health problems; medication and remedies; products in a pharmacy PROGRESS CHECK PAGES 84–85	asking for and giving advice; making requests; asking for and giving suggestions	infinitive; modal verbs could and should for suggestions; modal verbs can, could, and may for requests
	UNIT 13 PAGES 86–91		
	What would you like? Food and restaurants UNIT 14 PAGES 92–97	Expressing likes and dislikes; agreeing and disagreeing; ordering a meal	<i>So, too, neither,</i> and <i>either;</i> modal verbs <i>would</i> and <i>will</i> for requests
	It's the coldest city! World geography and facts; countries PROGRESS CHECK PAGES 98–99	Describing countries; making comparisons; expressing opinions; talking about distances and measurements	Comparative and superlative forms of adjectives; questions: how far, how big, how high, how deep, how long, how hot, and how cold
	UNIT 15 PAGES 100–105		
	What are you doing later? Invitations and excuses; free-time activities; telephone messages	Talking about plans; making invitations; accepting and refusing invitations; giving reasons; taking and leaving messages	Future with present continuous and be going to; messages with tell and ask
	UNIT 16 PAGES 106–111 How have you changed? Life changes; plans and hopes for the future	Exchanging personal information; describing changes; talking about plans for the future	Describing changes with the present tense, the past tense, the present perfect, and the comparative; verb + infinitive
	PROGRESS CHECK PAGES 112–113		
	GRAMMAR PLUS PAGES 132–151		

vi Introduction

.....

-

15E 6

Pronunciation/Listening	Writing/Reading	Interchange Activity
Contrastive stress Listening to descriptions of people; identifying people	Writing an email describing a person "The Age of Selfies": Reading about the history of selfies	"Find the differences": Comparing two pictures of a party PAGES 123–124
Linked sounds Listening to descriptions of events	Writing an email to an old friend "Unique Experiences": Reading about four peoples' unusual experiences	"Fun survey": Finding out about a classmate's lifestyle PAGE 125
<i>Can't</i> and <i>shouldn't</i> Listening to descriptions of cities, towns, and countries	Writing about hometowns "A Big 'Hello!' From ": Reading about interesting cities	"Welcome to our city!": Creating a guide to fun places in a city PAGE 126
Reduction of <i>to</i> Listening to health problems and advice	Writing a blog post "Toothache? Visit the Rain Forest!": Reading about a plant used as medicine	"What should I do?": Give suggestions for situations PAGE 127
Stress in responses Listening to restaurant orders	Writing a restaurant review "To Tip or Not to Tip?": Reading about tipping customs	"Planning a food festival": Creating a menu PAGE 128
Questions of choice Listening to a TV quiz show	Writing an article about a place "Earth's Cleanest Places": Reading about three very clean places	"How much do you know?": Taking a general knowledge quiz PAGE 129
Reduction of <i>could you</i> and <i>would you</i> Listening to telephone messages	Writing text message requests "Cell Phone Trouble!": Reading about cell phone problems	"Weekend plans": Finding out about classmates' weekend plans PAGE 130
Vowel sounds /oʊ/ and /ʌ/ Listening to descriptions of changes	Writing a plan for a class trip "A Goal Accomplished": Reading about a person's goals	"Our possible future": Planning a possible future PAGE 131

Informed by teachers

Teachers from all over the world helped develop *Interchange Fifth Edition*. They looked at everything – from the color of the designs to the topics in the conversations – in order to make sure that this course will work in the classroom. We heard from 1,500 teachers in:

- Surveys
- Focus Groups
- In-Depth Reviews

We appreciate the help and input from everyone. In particular, we'd like to give the following people our special thanks:

Jader Franceschi, **Actúa Idiomas**, Bento Gonçalves, Rio Grande do Sul, Brazil

Juliana Dos Santos Voltan Costa, **Actus Idiomas,** São Paulo, Brazil

Ella Osorio, **Angelo State University**, San Angelo, TX, US Mary Hunter, **Angelo State University**, San Angelo, TX, US Mario César González, **Angloamericano de Monterrey**, **SC**, Monterrey, Mexico

Samantha Shipman, **Auburn High School**, Auburn, AL, US Linda, **Bernick Language School**, Radford, VA, US

Dave Lowrance, **Bethesda University of California,** Yorba Linda, CA, US

Tajbakhsh Hosseini, **Bezmialem Vakif University**, Istanbul, Turkey

Dilek Gercek, Bil English, Izmir, Turkey

erkan kolat, Biruni University, ELT, Istanbul, Turkey

Nika Gutkowska, **Bluedata International**, New York, NY, US Daniel Alcocer Gómez, **Cecati 92**, Guadalupe, Nuevo León, Mexico

Samantha Webb, **Central Middle School,** Milton-Freewater, OR, US

Verónica Salgado, **Centro Anglo Americano**, Cuernavaca, Mexico

Ana Rivadeneira Martínez and Georgia P. de Machuca, Centro de Educación Continua – Universidad Politécnica del Ecuador, Quito, Ecuador

Anderson Francisco Guimerães Maia, **Centro Cultural Brasil Estados Unidos**, Belém, Brazil

Rosana Mariano, **Centro Paula Souza**, São Paulo, Brazil Carlos de la Paz Arroyo, Teresa Noemí Parra Alarcón,

Gilberto Bastida Gaytan, Manuel Esquivel Román, and Rosa Cepeda Tapia, **Centro Universitario Angloamericano**, Cuernavaca, Morelos, Mexico

Antonio Almeida, CETEC, Morelos, Mexico

Cinthia Ferreira, **Cinthia Ferreira Languages Services**, Toronto, ON, Canada

Phil Thomas and Sérgio Sanchez, **CLS Canadian Language School,** São Paulo, Brazil

Celia Concannon, Cochise College, Nogales, AZ, US

Maria do Carmo Rocha and CAOP English team, **Colégio** Arquidiocesano Ouro Preto – Unidade Cônego Paulo Dilascio, Ouro Preto, Brazil

Kim Rodriguez, **College of Charleston North,** Charleston, SC, US

Jesús Leza Alvarado, **Coparmex English Institute,** Monterrey, Mexico

John Partain, Cortazar, Guanajuato, Mexico

Alexander Palencia Navas, **Cursos de Lenguas, Universidad del Atlántico,** Barranquilla, Colombia

Kenneth Johan Gerardo Steenhuisen Cera, Melfi Osvaldo

Guzman Triana, and Carlos Alberto Algarín Jiminez, **Cursos** de Lenguas Extranjeras Universidad del Atlantico,

Barranquilla, Colombia

Jane P Kerford, **East Los Angeles College**, Pasadena, CA, US

Daniela, East Village, Campinas, São Paulo

Rosalva Camacho Orduño, **Easy English for Groups S.A. de** C.V., Monterrey, Nuevo León, Mexico

Adonis Gimenez Fusetti, **Easy Way Idiomas,** Ibiúna, Brazil Eileen Thompson, **Edison Community College**, Piqua, OH, US

Ahminne Handeri O.L Froede, **Englishouse escola de idiomas,** Teófilo Otoni, Brazil

Ana Luz Delgado-Izazola, **Escuela Nacional Preparatoria 5**, **UNAM**, Mexico City, Mexico

Nancy Alarcón Mendoza, **Facultad de Estudios Superiores Zaragoza, UNAM,** Mexico City, Mexico

Marcilio N. Barros, **Fast English USA**, Campinas, São Paulo, Brazil

Greta Douthat, FCI Ashland, Ashland, KY, US

Carlos Lizárraga González, **Grupo Educativo Anglo Americano, S.C.,** Mexico City, Mexico

Hugo Fernando Alcántar Valle, Instituto Politécnico Nacional, Escuela Superior de Comercio y Administración-Unidad Santotomás, Celex Esca Santo Tomás, Mexico City, Mexico

Sueli Nascimento, **Instituto Superior de Educação do Rio de Janeiro,** Rio de Janeiro, Brazil

Elsa F Monteverde, **International Academic Services,** Miami, FL, US

Laura Anand, Irvine Adult School, Irvine, CA, US

Prof. Marli T. Fernandes (principal) and Prof. Dr. Jefferson J. Fernandes (pedagogue), **Jefferson Idiomas,** São Paulo, Brazil

Herman Bartelen, **Kanda Gaigo Gakuin,** Tokyo, Japan Cassia Silva, **Key Languages,** Key Biscayne, FL, US

Sister Mary Hope, **Kyoto Notre Dame Joshi Gakuin,** Kyoto, Japan

Nate Freedman, LAL Language Centres, Boston, MA, US Richard Janzen, Langley Secondary School, Abbotsford, BC, Canada Christina Abel Gabardo, Language House, Campo Largo, Manoel Fialho S Neto, Senac – PE, Recife, Brazil Brazil Jane Imber, Small World, Lawrence, KS, US Ivonne Castro, Learn English International, Cali, Colombia Tony Torres, South Texas College, McAllen, TX, US Julio Cesar Maciel Rodrigues, Liberty Centro de Línguas, Janet Rose, Tennessee Foreign Language Institute, College São Paulo, Brazil Grove, TN, US Ann Gibson, Maynard High School, Maynard, MA, US Todd Enslen, Tohoku University, Sendai, Miyagi, Japan Martin Darling, Meiji Gakuin Daigaku, Tokyo, Japan Daniel Murray, Torrance Adult School, Torrance, CA, US Dax Thomas, Meiji Gakuin Daigaku, Yokohama, Kanagawa, Juan Manuel Pulido Mendoza, Universidad del Atlántico, Japan Barranguilla, Colombia Derya Budak, Mevlana University, Konya, Turkey Juan Carlos Vargas Millán, Universidad Libre Seccional Cali, B Sullivan, Miami Valley Career Technical Center Cali (Valle del Cauca), Colombia International Program, Dayton, OH, US Carmen Cecilia Llanos Ospina, Universidad Libre Seccional Julio Velazquez, Milo Language Center, Weston, FL, US Cali, Cali, Colombia Daiane Sigueira da Silva, Luiz Carlos Buontempo, Marlete Jorge Noriega Zenteno, Universidad Politécnica del Valle Avelina de Oliveira Cunha, Marcos Paulo Segatti, Morgana de México, Estado de México, Mexico Eveline de Oliveira, Nadia Lia Gino Alo, and Paul Hyde Aimee Natasha Holguin S., Universidad Politécnica del Budgen, New Interchange-Escola de Idiomas, São Paulo, Valle de México UPVM, Tultitlàn Estado de México, Mexico Brazil Christian Selene Bernal Barraza, UPVM Universidad Patrícia França Furtado da Costa, Juiz de Fora, Brazil Politécnica del Valle de México, Ecatepec, Mexico Patricia Servín Lizeth Ramos Acosta, Universidad Santiago de Cali, Cali, Chris Pollard, North West Regional College SK, North Colombia Battleford, SK, Canada Silvana Dushku, University of Illinois Champaign, IL, US Olga Amy, Notre Dame High School, Red Deer, Canada Deirdre McMurtry, University of Nebraska - Omaha, Amy Garrett, Ouachita Baptist University, Arkadelphia, Omaha, NE, US AR, US Jason E Mower, University of Utah, Salt Lake City, UT, US Mervin Curry, Palm Beach State College, Boca Raton, Paul Chugg, Vanguard Taylor Language Institute, FL, US Edmonton, Alberta, Canada Julie Barros, Quality English Studio, Guarulhos, São Paulo, Henry Mulak, Varsity Tutors, Los Angeles, CA, US Brazil Shirlei Strucker Calgaro and Hugo Guilherme Karrer, VIP Teodoro González Saldaña and Jesús Monserrrta Mata Centro de Idiomas, Panambi, Rio Grande do Sul, Brazil Franco, Race Idiomas, Mexico City, Mexico Eleanor Kelly, Waseda Daigaku Extension Centre, Tokyo, Autumn Westphal and Noga La`or, Rennert International, Japan New York, NY, US Sherry Ashworth, Wichita State University, Wichita, KS, US Antonio Gallo and Javy Palau, Rigby Idiomas, Monterrey, Laine Bourdene, William Carey University, Hattiesburg, Mexico MS, US Tatiane Gabriela Sperb do Nascimento, Right Way, Igrejinha, Serap Aydın, İstanbul, Turkey Brazil Liliana Covino, Guarulhos, Brazil Mustafa Akgül, Selahaddin Eyyubi Universitesi, Yannuarys Jiménez, Barranquilla, Colombia Diyarbakır, Turkey Juliana Morais Pazzini, Toronto, ON, Canada James Drury M. Fonseca, Senac Idiomas Fortaleza, Marlon Sanches, Montreal, Canada Fortaleza, Ceara, Brazil

Additional content contributed by Kenna Bourke, Inara Couto, Nic Harris, Greg Manin, Ashleigh Martinez, Laura McKenzie, Paul McIntyre, Clara Prado, Lynne Robertson, Mari Vargo, Theo Walker, and Maria Lucia Zaorob.

The Fifth Edition of Interchange

Interchange, the world's favorite English course, has a long tradition of teaching students how to speak confidently. Millions of people all over the world attest to its effectiveness.

What Makes Interchange Special?

Jack C. Richards' communicative methodology: Refined over years and in countless classrooms, the *Interchange* approach is rooted in solid pedagogy.

Flexible units: Instructors can change the order of the activities in each unit, keeping lessons fresh and students engaged. Additional photocopiable activities and a full video program give teachers even more freedom to make *Interchange* their own.

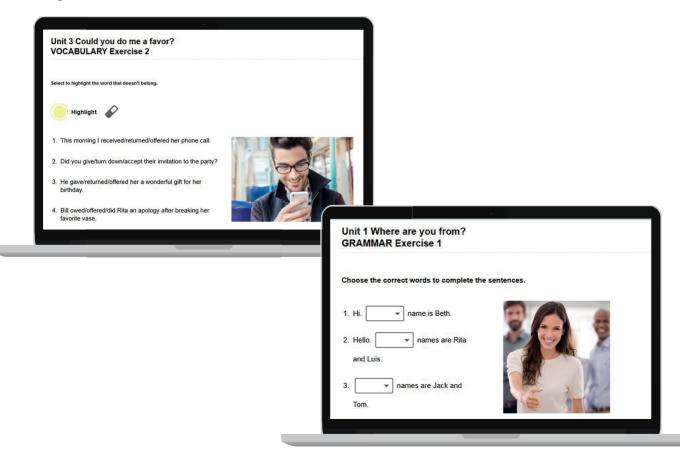
Students speak right from the start: The solid research and winning content give students the confidence to speak early and often.

What's New in the Fifth Edition?

50% new content: Readings, listenings, conversations, and Snapshots have been updated throughout the books.

Improved exercises for listenings and readings: We listened to teachers' requests for greater variety in the activities that accompany the listenings and readings.

New digital tools: Self-study for every student available online. An online workbook with fun games.



Student's Book overview

Every unit in *Interchange Fifth Edition* contains two cycles, each of which has a specific topic, grammar point, and function. The units in Level 1 contain a variety of exercises, including a Snapshot, Conversation, Grammar focus, Pronunciation, Discussion (or Speaking/Role Play), Word power, Listening, Writing, Reading, and Interchange activity. The sequence of these exercises differs from unit to unit. Here is a sample unit from Level 1.

Cycle 1 (Exercises 1–8)

Topic: routine and leisure activities Grammar: simple past Function: describe past daily and free-time activities

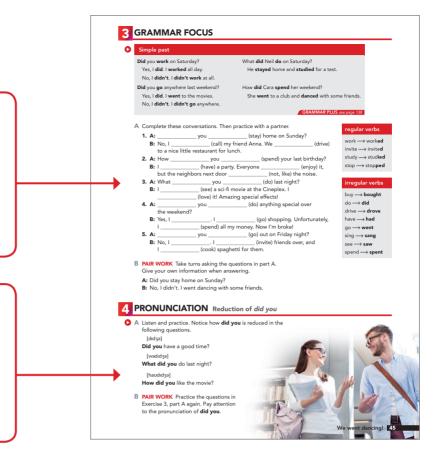



Grammar focus

- Includes audio recordings of the grammar
- Provides controlled grammar practice in realistic contexts, such as short conversations
- Provides freer, more personalized speaking practice

Pronunciation

- Provides controlled practice in recognizing and producing sounds linked to the cycle grammar
- Promotes extended or personalized pronunciation practice





Word power

- Presents vocabulary related to the unit topic
- Provides practice with collocations and categorizing vocabulary
- Promotes freer, more personalized practice

Discussion

- Provides communicative tasks that help develop oral fluency
- Includes pair work, group work, and class activities

Listening

- Provides pre-listening focus tasks or questions
- Develops a variety of listening skills, such as listening for main ideas and details
- Includes post-listening speaking tasks

Cycle 2 (Exercises 9–14)

Topic: vacations

Grammar: past of be

Function: describe past vacations

Conversation

- Provides structured listening and speaking practice
- Introduces the meaning and use of Cycle 2 . grammar, useful expressions, and discourse
- Uses pictures to set the scene and illustrate . new vocabulary

Grammar focus

- Presents examples from the previous conversation
- Provides controlled grammar practice in realistic contexts, such as short conversations

8 INTERCHANGE 7 Memories

Play a board game. Go to Interchange 7 on page 121.

9 CONVERSATION Lucky you!

A Listen and practice.


- Leah: Hi, Cody. How was your vacation? Cody: It was excellent! I went to California with my cousin. We had a great time. Leah: Lucky you! How long were you there?
- Cody: About a week Leah: Cool! Was the weather OK?
- Cody: Not really. It was pretty cloudy. But we went surfing every day. The waves were amazing.
- Leah: So, what was the best thing about the trip? Cody: Well, something incredible happened.
- B Listen to the rest of the conversation. What happened

10 GRAMMAR FOCUS

Past of be Were you in California? Yes, I was No, it wasn't. vas**n't –** was **not** Was the weather OK? Were you and your co Yes, we were veren't - were not Were your parents there? How long were you away? No, they weren't. I was away for a w How was your vacation? It was excellent Complete these conversations. Then practice with a partner. 1. A: _____ you i B: No, I _____ _____ you in New York last weekend? _____ in Chicago A: How cold and B: It ____ 2. A: How long _____ your parents in Chile? B: They there for two weeks. 2. A: How long ______ your parents in Chile? B: They ______ they in Santiago the whole time? B: No, they ______. They also went to Valparaiso. 3. A: ______ you away last week? B: Yes, I ______ in Madrid. A: Really? How long _____ you there? P: E: For the area building to the parent building to th







Reading

- Presents a variety of text types
- Introduces the text with a pre-reading task
- Develops a variety of reading skills, such as reading for main ideas, reading for details, and inferencing
- Promotes discussion that involves personalization and analysis



In the back of the book

Interchange activity

- Expands on the unit topic, vocabulary, and grammar
- Provides opportunities to consolidate new language in a creative or fun way
- Promotes fluency with communicative activities such as discussions, information gaps, and games



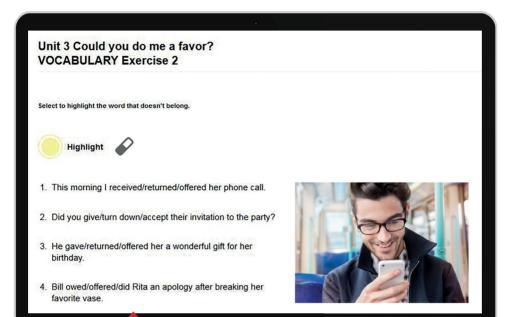
Grammar plus

- Explores the unit grammar in greater depth
- Practices the grammar with controlled exercises
- Can be done in class or assigned as homework



Online Self-study overview

Interchange Fifth Edition online Self-study provides students with hundreds of additional exercises to practice the language taught in the Student's Book on their own, in the classroom, or in the lab.



Interactive exercises

Hundreds of interactive exercises provide hours of additional:

- vocabulary practice
- grammar practice
- listening practice
- speaking practice
- reading practice

The complete *Interchange* video program

The entire *Interchange* video program for this level is included online with exercises that allow the students to watch and check comprehension themselves.



Online Workbook overview

The Interchange Fifth Edition Online Workbook provides additional activities to reinforce what is presented in the corresponding Student's Book. Each Online Workbook includes:

- A variety of interactive activities that correspond to each Student's Book lesson, allowing students to interact with workbook material in a fresh, lively way.
- Instant feedback for hundreds of activities, challenging students to focus on areas for improvement.
- Simple tools for teachers to monitor students' progress such as scores, attendance, and time spent online, providing instant information.

The Interchange Fifth Edition Online Workbooks can be purchased in two ways:

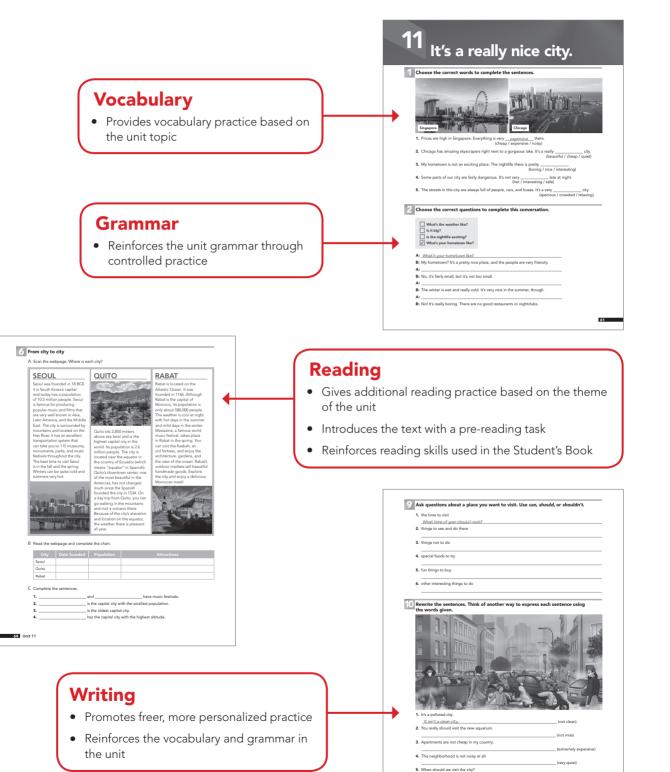
- as an institutional subscription,
- as part of a Student's Book with Online Workbook Pack.

Unit 1 Where are you from? GRAMMAR Exercise 1	
Choose the correct words to complete the	e sentences.
1. Hi. 🗾 name is Beth.	
2. Hello. 🔹 names are Rita	
and Luis.	
 names are Jack and Tom. 	



Workbook overview

Interchange Fifth Edition provides students with additional opportunities to practice the language taught in the Student's Book outside of the classroom by using the Workbook that accompanies each level.



Teacher's Edition overview

The Teacher's Editions provide complete support for teachers who are using *Interchange Fifth Edition*. They contain Supplementary Resources Overview charts to help teachers plan their lessons (for more information see page xx), Language summaries, Workbook answer keys, Audio scripts, Fresh ideas, and Games. They also include detailed teaching notes for the units and Progress checks in the Student's Books.



Complete Assessment Program

The complete assessment program contains oral and written quizzes and tests. It includes PDF and Microsoft Word versions of all quizzes, mid-term and final tests, the placement test program, audio, audio scripts, and answer keys.

		[57		
Secti	on III: Language Use			
best con	ection, you will answer questions about the use of English. Choose the word or words that nplete the sentence. For each item, fill in your answer on the answer sheet. You will have 15 to complete this section.			
41	several good restaurants in our neighborhood.			
a.	There			
b.	They're			
c.	There are			
d	Their			
	gas station is Main Street.			
	on			
	at			
	next			
d	close			
	n't swim very well."			
	n't?			
	too			
	either			
	50			
d. neither				
44. I enjoy out two or three times a week.				
	to eat			
	eating			
5	eat leat			
-				
	e days, women keep working after they get married.			
	most			
	most of			
	almost the most			
a	the most			
46. My	new job is very			
	excitement			
	excited			
	exciting			
a	excite			
47. Afte	r finishing college, I hope married.			
a.	get			
	that get			
	getting			
d	to get			
Now go	on to page 15.			
	ve Placement Test A 14			

Presentation Plus overview

Interchange Presentation Plus is a complete classroom presentation package, combining the contents of the Student's Book, the class audio, and the video program for each level of the series into a convenient one-stop presentation solution. It can be used with all types of interactive whiteboards or with just a projector and a computer to present *Interchange* core materials in the classroom in a lively and engaging way.

Presentation Plus simplifies several of the teaching tasks that take place in the classroom.

You can use Presentation Plus to display the answers for the exercises in an uncomplicated way, zoom in on a page to more efficiently focus students' attention on an activity or image, and even annotate pages for future lessons.



cambridge.org/interchange

Go online for a variety of materials to assist with your teaching of the series. Here you will find practical articles, correlations, language summaries, overviews of supplementary materials, ideas for games and extra activities, as well as a number of downloadable worksheets for projects and extra practice of vocabulary, grammar, listening, writing, and speaking.

Supplementary Resources Overviews

Indicate all the activities available in the various ancillary components that can be used after each exercise in the Student's Book units for extra practice, review, and assessment.

in class 1555 Unit 1 Extra Worksheet	Your students can use these materials cottide the clearcom SS Unit 1 Speaking 1 WB Unit 1 exercise 1 SS Unit 1 Speaking 2
55 Unit 1 Edra Worksheet	WB Unit 1 exercise 1
155 Unit 1 Extra Worksheet	55 Unit 1 Speaking 2
TSS Unit 1 Extra Worksheet	55 Unit 1 Speaking 2
TSS Unit 1 Vocabulary Worksheet	55 Unit 1 Grammar plus, Pocus 1 55 Unit 1 Grammar 1–2 GAME Sentence Runner (Esterments with bit; possessive adjective) GAME Speak or Simi (Wh-questions with bit)
	WS Unit 1 exercises 2-6
	55 Unit 1 Speaking 3
TSS Unit 1 Grammar Worksheet TSS Unit 1 Listening Worksheet	 Linit 1 Grammar plus, Pocus 2 Linit 1 Grammar 3 GAME Sentence Stacker (Pronouns and contractions, Yee/No questions and electraceware with beit
	55 Unit 1 Vocabulary 1–2 GAME Word Keys (Hello and good-bye)
TSS Unit 1 Project Worksheet VID Unit 1 VRB Unit 1	SS Unit 1 Reading 1–2 SS Unit 1 Listening 1–3 SS Unit 1 Video 1–3 WB Unit 1 exercises 7–12
	TSS Unit 1 Listening Worksheet TSS Unit 1 Writing Worksheet TSS Unit 1 Writing Worksheet TSS Unit 1 Project Worksheet TSD Unit 1

Downloadable worksheets

- Offer extra speaking opportunities
- Provide guidance for projects and extra practice of grammar, vocabulary, listening, and writing

Unit 3 Pro	joct Worksheet
WHERE ARE YOU FROM?	
Plan Images the jou will will a Generative hometour. Write quantizes that jou ware to mak y demention about his or her loses (seeing, and homet. Then that a plane of you feestly or to hyoch hometourn A planter will and you quantizes about the plant. When When When When When When When When	
How	_? _? _?
Prepare PAIR WORK Ease your pictures with your partner. Then take turns asking and enswering quantizes. White your partner's answers.	-
PTESCHI CLASS ACTIVITY Put your partner's picture on the map. Then describe your partner's homelows and the people in the photo. Give at least three pieces of information about the city or lown and the people.	
1	
Interchange Intro Teacher's Resource Worksheets © Cambridge University Press 2017	Photocopiable

Video Program overview

The Interchange Video Program is designed to complement the Student's Books. Each video provides further practice related to the topics, language, and vocabulary introduced in the corresponding unit of the Student's Book.

PROGRAM COMPONENTS Video

The sixteen videos in each level's video program complement Units 1 through 16 of the corresponding Student's Book. There are a variety of genres: dramatized stories, documentaries, interviews, profiles, and travelogues.

Video Resource Book

The Video Resource Book contains the following:

- engaging photocopiable worksheets for students
- detailed teaching notes for teachers
- answer keys for the student worksheets
- complete video transcripts

TEACHING A TYPICAL VIDEO SEQUENCE

The **worksheets** and **teaching notes** for each video are organized into four sections: *Preview*, *Watch the video*, *Follow-up*, and *Language close-up*. The unit-by-unit teaching notes in the Video Resource Book give detailed suggestions for teaching each unit.

Preview

The *Preview* activities build on each other to provide students with relevant background information and key vocabulary that will assist them in better understanding the video.

Watch the video

The carefully sequenced *Watch the video* activities first help students focus on gist and then guide them in identifying important details and language. These tasks also prepare them for *Follow-up* speaking activities.

Follow-up

The *Follow-up* speaking activities encourage students to extend and personalize information by voicing their opinions or carrying out communicative tasks.

Language close-up

Students finish with the *Language close-up*, examining and practicing the particular language structures and functions presented in the video.

xx Introduction

Introduction to the CEFR

Introduction to the Common European Framework of Reference (CEFR)

The overall aim of the Council of Europe's Common European Framework of Reference (CEFR) is to provide objective criteria for describing and assessing language proficiency in an internationally comparable manner. The Council of Europe's work on the definition of appropriate learning objectives for adult language learners dates back to the '70s. The influential Threshold series (J. A. van Ek and J. L. M. Trim, Cambridge University Press, 1991) provides a detailed description in functional, notional, grammatical, and sociocultural terms, of what a language user needs to be able to do in order to communicate effectively in the sort of situations commonly encountered in everyday life. Three levels of proficiency are identified,

called Waystage, Threshold, and Vantage (roughly corresponding to Elementary, Intermediate, and Upper Intermediate).

The Threshold series was followed in 2001 by the publication of the Common European Framework of Reference, which describes six levels of communicative ability in terms of competences or "can do" statements: A1 (Breakthrough), A2 (Waystage), B1 (Threshold), B2 (Vantage), C1 (Effective Operational Proficiency), and C2 (Mastery). Based on the CEFR descriptors, the Council of Europe also developed the European Language Portfolio, a document that enables learners to assess their language ability and to keep an internationally recognized record of their language learning experience.

Interchange Fifth Edition and the Common European Framework of Reference

The table below shows how *Interchange Fifth Edition* correlates with the Council of Europe's levels and with some major international examinations.

	CEFR	Council of Europe	Cambridge ESOL	IELTS	TOEFL iBT	TOEIC
Interchange	e					
Level Intro	A1	Breakthrough				120+
Level 1 Level 2	A2	Waystage				225+
	B1	Threshold	KET (Key English Test)	4.0-5.0	57–86	550+
Level 3			PET (Preliminary English Test)			
Passages						
Level 1	B2	Vantage	FCE (First Certificate in English)	5.5–6.5	87–109	785+
Level 2	C1	Effective Operational Efficiency	CAE (Certificate in Advanced English)	7.0–8.0	110–120	490+ (Listening) 445+ (Reading)

Source: http://www.cambridgeesol.org/about/standards/cefr.html

Essential teaching tips

Classroom management

Error correction

- During controlled practice accuracy activities, correct students' wrong use of the target language right away, either by correcting the error yourself or, whenever possible, by having the student identify and/or correct the error. This way, the focus is on accuracy, and students can internalize the correct forms, meaning, and use of the language.
- During oral fluency activities, go around the room and take notes on errors you hear. Do not interrupt students. Instead, take note of their errors in the use of target language and write these errors on the board. Encourage students to correct them first. Be sure to point out and praise students for language used correctly as well.

Grouping students

It is good to have students work in a variety of settings: individually, in pairs, in groups, and as a class. This creates a more student-centered environment and increases student talking time.

- The easiest and quickest way to put students in pairs is to have two students sitting close to one another work together. This is good for when students need to have a quick discussion or check answers.
- To ensure students don't always work with the same partner and/or for longer activities, pair students by name, e.g., Maria work with Javier.
- One way to put students in groups is to give them a number from 1 to 4, and then have all number 1s work together, all number 2s work together, and so forth.

Instructions

- Give short instructions and model the activity for the students.
- Check your instructions, but avoid asking, Do you understand? Instead ask concept questions such as, Are you going to speak or write when you do this activity?

Monitoring

- Make sure you go around the room and check that the students are doing the activity and offer help as necessary.
- Monitor closely during controlled practice, but don't make yourself too accessible during fluency activities; otherwise, students may rely on you to answer questions rather than focus on communicating their ideas to their partner or group.

Teaching lower-level students

- Teach the Classroom Language on page xxiii and put useful language up in the classroom, so the students get used to using English.
- Don't rush. Make sure all the students have had enough time to practice the material.
- Do a lot of repetition and drilling of the new target language.
- Encourage students to practice and review target language by doing activities in the Workbook and Self-study.
- Elicit answers from your students and involve them in the learning process. Even though they are beginners, they may have a passive knowledge of English. Find out what they already know by asking them questions.
- Use the optional activities within the Teaching Notes and the Supplementary Resources Overview charts at the beginning of each unit in this Teacher's Edition to add variety to your lessons.

Teaching reading and listening

- Reading and Listening texts are meant to help the students become better readers/ listeners, not to test them. Explain to your students why they need to read or listen to a text several times.
- Adapt the reading speed to the purpose of the reading. When the students read for gist, encourage them to read quickly. When students read for detail, give them more time.



Unit 1 Supplementary Resources Overview

1			
	After the following SB exercises	You can use these materials in class	Your students can use these materials outside the classroom
	1 Conversation		
	I Conversation		SS Unit 1 Speaking 1 WB Unit 1 exercise 1
			VVB Unit i exercise i
	2 Speaking		
	3 Conversation	TSS Unit 1 Extra Worksheet	SS Unit 1 Speaking 2
5	4 Pronunciation		
CYCLE	5 Grammar Focus	TSS Unit 1 Vocabulary Worksheet	SB Unit 1 Grammar plus, Focus 1
ζ			SS Unit 1 Grammar 1–2
			GAME Sentence Runner (Statements with
			be; possessive adjectives)
			GAME Speak or Swim (Wh-questions with <i>be</i>)
			WB Unit 1 exercises 2–6
	6 Snapshot		
	7 Conversation		SS Unit 1 Speaking 3
	8 Grammar Focus	TSS Unit 1 Grammar Worksheet	SB Unit 1 Grammar plus, Focus 2
		TSS Unit 1 Listening Worksheet	SS Unit 1 Grammar 3
			GAME Sentence Stacker (Pronouns and
			contractions, yes/no questions and
М			short answers with <i>be</i>)
CYCLE	9 Word Power		SS Unit 1 Vocabulary 1–2
ີວ			GAME Word Keys (Hello and good-bye)
	10 Listening		
	11 Interchange 1	TSS Unit 1 Writing Worksheet	
	12 Reading	TSS Unit 1 Project Worksheet	SS Unit 1 Reading 1–2
		VID Unit 1	SS Unit 1 Listening 1–3
		VRB Unit 1	SS Unit 1 Video 1–3
			WB Unit 1 exercises 7–12
		1	1

Key GAME: Online Game VID: Video DVD

SB: Student's BookVRB: Video Resource Book

SS: Online Self-studyWB: Online Workbook/Workbook

TSS: Teacher Support Site

My Plan for Unit 1

Use the space below to customize a plan that fits your needs.

With the following SB exercises	l am using these materials in class	My students are using these materials outside the classroom
With or instead of the following SB section	l am using these materials for assessment	

Where are you from?

Cycle 1, Exercises 1–5

Learning Objective: use be and possessive adjectives in a conversation about people meeting for the first time

TIP

To learn your Ss' names, have them make name cards. Each S folds a piece of paper in thirds and writes his or her name on one side. Then they place the name cards on their desks.



D [CD 1, Track 1]

- Focus Ss' attention on the picture. Ask: "Where are the people? What are they doing? How old are they?" Encourage Ss to make guesses.
- Set the scene. Arturo is meeting Alexa for the first time.
- Books closed. Write these questions on the board:
 - 1. Where is Alexa from?
 - 2. Where is Arturo from?
- Play the first part of the audio program. Elicit Ss' answers. (Answers: 1. Brazil 2. Mexico)

2 SPEAKING

Learning Objectives: introduce oneself; check information about others

A Pair work

- Introduce yourself to the class using your first and last names. Explain that sometimes people misunderstand information like names, so it's important to ask polite questions to check information. Focus Ss' attention on the useful expressions box. Go over each expression. Point out the intonation of the questions.
- Have Ss ask you the questions from the box. Respond with information about yourself. Then model the example dialogue with a strong S, and spell your last name.

In Unit 1, students introduce oneself and others, and talk about oneself and learn about others. By the end of Cycle 1, students will be able to introduce themselves and others using be and possessive adjectives, and ask and answer Wh-questions to find out information about others and to state information about themselves. By the end of Cycle 2, students will be able to ask and answer yes/no questions to find out information about others and to state information about themselves.

• Write this on the board for the next task:

<u>First name</u>	
Alexandra/Alexa	

- Arturo
- Play the first part of the audio program again. Ss listen to find out Alexa's and Arturo's last names. Then elicit the answers and write them on the board. (Answers: Costa, Valdez)

Last name

- Books open. Play the first part of the audio program again. Ss listen and read silently. Ss stand up and practice the conversation in pairs. Go around the class and give help as needed.
- **Option:** Ss use their own information to practice the first part of the conversation. Before they start, ask Ss to underline the names and countries, so they know what information to substitute.
- Ask: "Where is Soo-jin from?" Play the rest of the audio program and elicit the answer. (Answer: South Korea)
- Ss practice the conversation in pairs.
- Ss use their own information to ask and answer the questions with the classmate sitting next to them and then with three different classmates.
- **Option:** Review the letters of the alphabet.

B Class Activity

- Explain the task. Then choose a student and model the task for the class. Tell the class the student's name and how to spell it.
- Ss tell the class about the first person they spoke to in part A.

Learning Objective: use *be* in a conversation between three people who have just met

A [CD 1, Track 2]

- Books closed. Set the scene. Alexa is introducing Arturo to Soo-jin. Ask: "What is Soo-jin's last name?" Play the audio program and elicit the answer. (Answer: Kim)
- Books open. Elicit or explain the meaning of What's . . . like? Ask the class: "Where is Arturo from? What's it like?" Ss check answers in the Conversation on page 2. (Answers: Mexico, really beautiful)
- Play the audio program again. Ss listen and read the conversation silently. Then they practice it.
- For a new way to practice this conversation, try **Look**
- **Up and Speak!** download it from the website.

B [CD 1, Track 3]

- Elicit names of cities in Mexico (e.g., *Mexico City, Acapulco*). Then read the two focus questions.
- Play the audio program. Ss listen to find the answers to the questions. Elicit the answers.

Audio script

Soo-jin	So, Arturo, where are <i>you</i> from?
Arturo	I'm from Mexico.
Soo-jin	Really? What city?
Arturo	Puebla.
Soo-jin	Interesting. What's it like there?
Arturo	Well, it's a really beautiful city, and the
	food there is great!

Answers

Arturo is from Puebla. It's a really beautiful city, and the food is great.

4 PRONUNCIATION

Learning Objective: sound more natural by linking words

D [CD 1, Track 4]

• Explain that some English words sound unnatural when pronounced separately. Therefore, native speakers usually link these words.

5 GRAMMAR FOCUS

Learning Objectives: make statements/contractions with *be*; use possessive adjectives to describe oneself and others; ask and answer Wh-questions with *be*

[CD 1, Track 5]

Statements with be and contractions of be

- Introduce yourself ("I'm . . ."). Explain that it's common to use contractions (e.g., I'm) when speaking. Tell Ss to go around the room and introduce themselves.
- Go over the contractions in the Grammar Focus box. Close your thumb and first finger to show how the pronouns + be become contractions. For example, your thumb (you) and first finger (are) contract to become you're.

Possessive adjectives

• Explain the difference between subject pronouns and possessive adjectives by writing this on the board:

<u>I</u> am Arturo. <u>My</u> name is Arturo. <u>You</u> are Soo-jin. <u>Your</u> name is Soo-jin.

- Play the audio program. Point out the linked sounds. Ask Ss to practice the sentences.
- **Option:** Play the audio program for the Conversation on page 3 again. Then tell Ss to practice linking sounds in selected sentences (e.g., *This is Arturo.*).
- Play the audio program for the first Grammar Focus box.
- For more practice with possessive adjectives, try the **Chain Game** download it from the website.

Α

• Ss complete the sentences individually or in pairs. Go over answers with the class.

Answers

- My name is Aiko Yoshida. I'm from Japan. My family is in Nagoya. My brother is a college student. His name is Haruki.
- My name is Matias. I'm from Santiago. It's a really nice city. My sister is a student here. Our parents are in Chile right now.
- I'm Angelica, but everyone calls me Angie.
 My last name is Newton. I'm a student at City College. My parents are on vacation this week.
 They're in Las Vegas.

[CD 1, Track 6]

Wh-questions with be

• Write these questions and answers on the board:

<u>Questions</u>	<u>Answers</u>
Where's your friend?	She's my classmate.
Who's Soo-jin?	lt's a very exciting city.
What's Seoul like?	He's in class.
Where are you and Vanessa	They're really nice.
from?	We're from Brazil.
How are your classes?	They're pretty
What are your classmates	interesting.
like?	

Books closed. Ask Ss to match the questions and answers on the board.

- Books open. Ss check answers with the Grammar Focus box. Answer any questions.
- Play the audio program.
- **Option:** Divide the class into two groups. Group A asks the questions and Group B answers. Then change roles.

В

• Ss complete the questions individually. Go over answers with the class.

Answers

- 1. Who is/Who's that?
- 2. Where is/Where's she from?
- 3. What is/What's her first name?
- 4. Who are the two students over there?
- 5. Where are they from?
- 6. What are they like?

Cycle 2, Exercises 6–12



Learning Objective: discuss school subjects

- Books closed. Ask Ss what school subjects they study in addition to English. Then ask Ss to name as many school subjects as they can.
- Books open. Focus Ss' attention on the pictures. Then read the list of school subjects in the box. Did the class name all of these subjects? Elicit or explain any unfamiliar subjects.
- Students write the names of the subjects under the pictures individually.
- Go over the answers with the class.

- Explain the second part of the task. Ss practice the conversations in pairs. Model the task with a strong S and then with another S.
- Ss complete the task in pairs.

C Group work

- Explain the task. Read the example questions in the box. Elicit possible Wh-questions from the class.
- **Option:** Ss look at the Conversations on pages 2 and 3 for examples of Wh-questions with *be*. (Answers: Where are you from? Who's Soo-jin? Where's she from? What's your last name again? What's Seoul like?)
- Ss write five Wh-questions individually. Go around the class and give help as needed.
- Ss work in small groups. They take turns asking and answering their questions.
- Go around the class and write down any errors. Then write the questions or answers with errors on the board. Ss correct the errors as a class.

End of Cycle 1

See the Supplementary Resources chart at the beginning of this unit for additional teaching materials and student activities related to this Cycle.

Answers

- 1. math
- biology
 history
- 5. physical education
- 6. literature
- 7. chemistry
- 4. geography 8. physics
- Discuss the questions with the class. Say the subjects aloud. Have Ss raise their hand when you say their favorite. Then call on individual Ss to name subjects they don't like.
- **Option:** Put Ss into small groups based on their favorite subject. Then each group decides on their least favorite subjects and gives reasons. Have groups share their answers with the class.

CONVERSATION

Learning Objective: use yes/no questions and short answers with be in a conversation about finding out more information about someone

[CD 1, Track 7]

- Introduce the Conversation title. Ask: "How's it going?" Help Ss with responses (e.g., fine, not bad).
- Set the scene. A few days after meeting, Arturo sees Soo-jin and starts a conversation.
- Write these questions on the board:
 - 1. Are Arturo's classes interesting this semester?
 - 2. Are Arturo and Alexa in the same biology class?
 - 3. Is Arturo's class in the afternoon?
 - 4. Does Soo-jin invite Arturo to get coffee?

GRAMMAR FOCUS

Learning Objective: ask yes/no questions and give short answers with be

[CD 1, Track 8]

Yes/No questions

• Write several statements with be about Arturo and Soo-jin or your own Ss on the board. For example:

Arturo is a student.

Julia and Elena are sisters.

• Focus Ss' attention on the statements. Point out that statements begin with a subject + verb.

```
Arturo is a student.
```

```
S V
```

Julia and Elena are sisters. S

```
• Option: If you don't want to teach the terms subject
  and verb, use the numbers 1 and 2 instead.
```

• Explain that yes/no questions begin with a verb + subject. For example:

```
Is Arturo a student?
V S
Are Julia and Elena sisters?
 V
          S
```

- Ask Ss to change any remaining statements on the board to yes/no questions. Give help as needed.
- Ss study the Grammar Focus box questions.

Short answers with be

- Present the short answers in the Grammar Focus box. Point out that there are two ways of saying "no" for each pronoun, except for I.
- Ask yes/no questions with be about Ss in the class. Ss respond with short answers.

- Elicit or explain any new vocabulary. A semester is a part of the school year, usually about 15-18 weeks.
- Books closed. Play the audio program twice. Elicit answers to the questions on the board. (Answers: 1. yes 2. no 3. no 4. yes)
- Books open. Play the audio program again. Ss look at the picture and read the conversation silently.
- Ss stand up and practice the conversation in pairs.

• Play the audio program. Focus Ss' attention on the stress in short answers (e.g., Yes, I am. No, I'm not.).

Α

• Ss complete the conversations individually. Go over answers with the class.

Answers

- 1. A: Is Mr. Jones from the United States?
- B: Yes, he is. He's from Baltimore.
- 2. A: Is English class at 2:00? B: No, it isn't. It's at 3:00.
- 3. A: Are you and Giovanna from Italy? B: Yes, we are. We're from Milan.
- 4. A: Are Mr. and Mrs. Flores Brazilian?
- B: No, they aren't. They're Peruvian.
- Model the first conversation with a strong S and the second conversation with a different S. Then Ss practice the conversations in pairs.

В

• Explain the task. Ss write answers to the questions individually. Then they ask and answer the questions in pairs, giving the correct information for "no" answers.

C Group work

- Model the task with the first question. Ss write questions individually. Then they ask their questions.
- **Option:** Ss write questions in small groups. Collect the questions and give them to different groups. Ss take turns asking and answering the questions.

WORD POWER

Learning Objective: say *hello* and *good-bye* in various ways

TIP

To show Ss the purpose of an activity, write the learning objective on the board. At the end of the activity, ask Ss to say what they have achieved.

Α

- Explain the task. Ss write the expressions they know in the chart.
- Copy the chart headings *Hello* and *Good-bye* on the board. Go over the first two examples with the class.
- Elicit the answers from the class and write them on the chart. Go over each expression as you write it. Then elicit more expressions and have Ss write them in the chart on the board.

Answers

Hello Good morning. Hey. **Good-bye** Bye. Good night.

Learning Objective: listen for detail in conversations of people giving information about themselves

[CD 1, Track 9]

- Explain the task and the information in the chart. Ask the class: "What is William's last name? What else do we need to find out about him?"
- Play the first conversation in the audio program. Ss listen for William's last name, where he's from, and what he studies.
- Play the rest of the audio program. As Ss listen and complete the chart, copy the chart on the board.
- Elicit answers and have Ss write them in the chart on the board. Do not correct wrong answers.
- Play the audio program again. Stop after each conversation and discuss the answers on the board.

Audio script

1.

Man Bill, this is my friend Amber. She studies history, too.

William Hi, Amber. I'm William Davis. But everyone calls me Bill.

Amber Nice to meet you, Bill. What's your last name again?

William It's Davis. D-A-V-I-S.

Amber And where are you from, Bill?



Hi. How are you? How's it going? What's up? Good afternoon. Good evening. Have a good day. See you later. See you tomorrow. Talk to you later. See you. Later.

(Note: Additional expressions are italicized.)

В

- Model the first greeting and response with a few Ss.
- Ss match the greetings and responses.

Answers

1.b 2.d 3.a 4.c

C Class activity

- Model the conversation with a S.
- Ss stand up and go around the room to practice greeting their classmates using expressions from the *Hello* column in part A. Then they practice using expressions from the *Good-bye* column.

William I'm originally from Chicago. My parents have a house there.

Amber Cool! And do you like studying history? William Yes, I do. I think it's really exciting. 2.

Clerk OK, Ms. Ortiz. Let me just check this information. Is your first name Josephine?

Josefina Actually, it's Josefina. It's spelled J-O-S-E-F-I-N-A.

Clerk OK. Thanks. And you're from Costa Rica, right? Josefina Oh, no, I'm not from Costa Rica. I'm from Mexico.

Clerk Oh, sorry. Mexico. But you are studying English. *Josefina* Actually, I'm not. I'm a business student. *Clerk* Business. OK. Got it.

3.

Man Excuse me. Are you Jun-young Park? Jun-young Yes, I am. Man Is your brother Min-soo Park? Jun-young Yes, he is. Man Tall me is Min-soo still here at the univ

Man Tell me, is Min-soo still here at the university? Jun-young No, he's not. He's at home in South Korea. Man Oh, he's in South Korea. Is he in school there? Jun-young Yeah. He's studying math at Seoul University.

Answers

First	Last	Where	What do
name	name	from?	they study?
1. William	Davis	Chicago	history
2. Josefina	Ortiz	Mexico	business
3. Min-soo	Park	South Korea	math

12 READING

Learning Objective: scan and read for details in an article about names

TIP

Explain that in real life people read in different ways for different purposes. For example, they read manuals or recipes slowly and in detail, but they skim magazines or scan websites more quickly.

Α

- Ask: "What names are popular in your country?" Elicit answers.
- Focus Ss' attention on the title of the reading. Elicit or explain the meaning of *trendy*. Ask: "What do you think this article is about?" Elicit ideas.
- Ss scan the text quickly to find the names. Ask: "Are any of these names popular in your country? Can you think of other names like these?" Elicit names from the class.

B

- Explain the task. Read the statements.
- Ss read the article individually.
- Elicit or explain any unfamiliar words from the reading.

Vocabulary

trendy: fashionable, in style at this time unique: only one of its kind popular: everybody likes it space: the area outside of the Earth star: a small point of light in the sky moon: the shining round object that moves around the Earth planet: a large object in space that moves around the Sun • Then they complete the task. Go over answers with the class.

Answers

1, 4, and 5 should be checked.

• Direct Ss' attention to the question at the end of the text and the name chart. Have Ss cover the answers at the bottom. Read the names with the class and ask Ss to say who made the names popular. Then look at the answers.

C Group work

- Explain the task. Read the questions aloud and give your own answers as a model.
- Ss complete the task in small groups.
- Call on students to tell the class about some of the names they discussed.
- For a new way to practice this reading, try **Running Dictation** – download it from the website.

End of Cycle 2

See the Supplementary Resources chart at the beginning of this unit for additional teaching materials and student activities related to this Cycle.

Unit 2 Supplementary Resources Overview

	After the following SB exercises	You can use these materials in class	Your students can use these materials outside the classroom
	1 Snapshot		SS Unit 2 Vocabulary 1
	2 Word Power		SS Unit 2 Vocabulary 2
			GAME Spell or Slime (Jobs)
	3 Speaking		
Щ Ц	4 Conversation		SS Unit 2 Speaking 1
CYCLE	5 Grammar Focus	TSS Unit 2 Vocabulary Worksheet	SB Unit 2 Grammar plus, Focus 1
		TSS Unit 2 Listening Worksheet	SS Unit 2 Grammar 1–2
		TSS Unit 2 Extra Worksheet	GAME Sentence Runner (Work and
			workplaces, simple present
			Wh-questions and statements)
	6 Writing		WB Unit 2 exercises 1–6
	7 Conversation		SS Unit 2 Speaking 2
	8 Pronunciation		
	9 Grammar Focus	TSS Unit 2 Grammar Worksheet	SB Unit 2 Grammar plus, Focus 2
			SS Unit 2 Grammar 3
			GAME Speak or Swim (Time expressions)
N Ш			GAME Sentence Stacker (Time
CYCLE			expressions)
Շ	10 Listening		
	11 Interchange 2	TSS Unit 2 Writing Worksheet	
	12 Reading	TSS Unit 2 Project Worksheet	SS Unit 2 Reading 1–2
		VID Unit 2	SS Unit 2 Listening 1–3
		VRB Unit 2	SS Unit 2 Video 1–3
			WB Unit 2 exercises 7–12

With or instead of the following SB section	You can also use these materials for assessment
Units 1–2 Progress Check	ASSESSMENT PROGRAM Units 1–2 Oral Quiz
	ASSESSMENT PROGRAM Units 1–2 Written Quiz

Key VID: Video DVD

GAME: Online Game SB: Student's Book VRB: Video Resource Book **SS:** Online Self-study WB: Online Workbook/Workbook **TSS:** Teacher Support Site

My Plan for Unit 2

Use the space below to customize a plan that fits your needs.

With the following SB exercises	l am using these materials in class	My students are using these materials outside the classroom
With or instead of the following SB section	l am using these materials for assessment	



Cycle 1, Exercises 1-6

In Unit 2, students ask and answer questions about jobs, and describe routines and daily schedules. By the end of Cycle 1, students will be able to ask and answer questions about occupations using the simple present. By the end of Cycle 2, students will be able to describe routines and daily schedules using time expressions.

SNAPSHOT

Learning Objective: discuss popular part-time jobs

- Books closed. Introduce the topic of jobs. Ask: "Do you have a job? What is it? Do your parents have jobs? What do they do?"
- List three jobs from the Snapshot on the board. Ss give their opinion on the best job. (Answers will vary.)
- Books open. Ss compare their ideas with the Snapshot.
- Elicit or explain any new vocabulary.

Vocabulary

part-time job: a job for only a few hours or days a week

babysitter: a person who takes care of babies or children when the parents are away

fitness instructor: a person who leads exercise classes

office assistant: a person who provides general support in an office

sales associate: a person who sells things in a retail store

social media assistant: a person who helps create and update content on social media **tutor:** a person who teaches private lessons

- Explain the task. Encourage Ss to give reasons for their opinions.
- Ss complete the task in small groups. Go around the class and give help as needed.

2 WORD POWER

Learning Objective: categorize types of jobs

Α

 Ask Ss to look through the vocabulary list. Elicit or explain any new words. Model the pronunciation of new words.

TIP

If you don't have enough time to explain new words in class, ask Ss to look them up in a dictionary before class.

- Ss complete the word map individually or in pairs.
- While Ss are working, draw the word map on the board. Ask different Ss to come up and write their answers in the correct category. Go over answers with the class.

TIP

To provide variety, check answers in different ways. For example, write each answer on a separate card. Ss post the cards on the board in the correct category.

B

• Present and model the task. Ss write two more jobs for each category. Then they compare with a partner.

• Ask different Ss to add their ideas to the board. Go over answers with the class.

Answers

Office work	Food service
accountant	cashier
receptionist	chef
web designer	server
sales manager	dishwasher
secretary	host/hostess
Travel industry	Entertainment business
flight attendant	dancer
pilot	musician
tour guide	singer
front desk clerk	actor/actress
travel agent	disc jockey

(Note: Additional examples are italicized.)

To review jobs, play the game **Simon Says** – download it from the website. For example, if Simon says, "Be a singer," Ss act out the job.

SPEAKING

Learning Objective: describe common occupations and workplaces

Group Work

- Brainstorm workplaces with the class. Write ideas on the board.
- Divide the class into teams and explain the task. Sit in the chair and ask a student to write a job on the board. Then model how to play by asking the example questions with Ss from different teams. Say, "Is this person a server?" to make a guess. Ss should answer Yes, he or she is./No, he or she isn't.

CONVERSATION

Learning Objective: use simple present Wh-questions and statements in a conversation about jobs

A [CD 1, Track 10]

• Set the scene. Derek and Amy are talking about their jobs. Tell Ss to cover the text. Focus their attention on the picture. Ask: "What does Amy do? How does she like her job?" Encourage Ss to guess.

TIP

Give Ss (or ask Ss to bring) small cards to cover the text. That way, they can see the picture but not the text. Ask Ss to keep their cards for future classes.

- Play the audio program. Ss listen to check their guesses.
- Write these focus questions on the board:

True or false?

- 1. Derek has a full-time job.
- 2. Derek is always tired after work.
- 3. Amy doesn't like her job.
- Books closed (or text covered). Play the audio program again. Then check answers to the focus questions. (Answers: 1. false (He has a part-time job.) 2. true 3. false (She thinks her job is great.))
- Books open (or uncover the text). Play the conversation line by line, giving Ss time to repeat it.
- Ss practice the conversation in pairs.

- Then teams play the game. Go around the class and give help as needed.
- Make note of any grammar, pronunciation, or intonation problems to review with the class at the end of the game.

- For a new way to practice this conversation, try the Substitution Dialog - download it from the website. Have Ss replace the underlined words:
 - A: What do you do, Derek?
 - B: I'm a server. I serve people food. And what do you do, Amy?
 - A: I'm a dancer. I work with incredible people.

B [CD 1, Track 11]

• Read the two focus questions aloud. Then play the second part of the audio program. Elicit answers from the class.

Audio script

Derek Amy	So, where exactly do you work? I work at a dance company, but I travel a lot, too.
Derek Amy	Do you always dance with the same group of people? Yes and no. I travel with a small group of people from New York. But I also meet new dancers and musicians in every city. Last month I worked in Rome.

Answers

Amy travels with a small group of people from New York. She meets new dancers and musicians in every city.

GRAMMAR FOCUS

Learning Objective: ask and answer simple present Wh-questions

[CD 1, Track 12]

Simple present statements

- Books closed. Write these sentences on the board, allowing space between lines:
 - l work part-time as a server. l work at Stella's Café downtown. l'm on my feet all day, so l'm always tired.
- Books open. Ask: "Who said this?" (Answer: Derek) Ask Ss to describe his job. Write the new version below the original:
 - He works part-time as a server. He works at Stella's Café downtown. He's on his feet all day, so he's always tired.
- Point out that the verbs for *he, she,* and *it* end in -s.
- **Option:** Repeat the activity with sentences about Amy.

TIP

Write the letter *s* on a card. Every time Ss forget to use the final *-s*, hold up the card. Write the word *does* on a separate card for the same purpose.

 Focus Ss' attention on the last column in the Grammar Focus box. Point out the spelling changes that occur with *he/she*.

Simple present Wh-questions

- Draw a chart with six columns on the board. Number the columns from 1 to 6.
- Focus Ss' attention on the Conversation on page 9. Ask Ss to find questions with the word *do* in part A. Then read the first question about Amy in part B. Write them in the chart:

1	2	3	4	5	6
What	do	you	do?		
What	restaurant	do	you	work	at?
How	do	you	like	it?	
Who	does	Amy	travel	with?	

- Focus Ss' attention on the questions in the chart and in the Grammar Focus box. Elicit the rule for forming Wh-questions in the simple present: Wh- + do/does + subject + verb?
- Ask Ss the questions in the Grammar Focus box. Ss use their own information for the first three questions.
- Play the audio program. Ss listen and repeat.

Α

• Ss complete the task individually. Then they compare answers with a partner.

TIP

To build Ss' confidence, have them compare answers in pairs or groups before you check answers as a class.

• Go over answers with the class. Then Ss practice the conversations in pairs.

Answers

- 1. A: What **do** you **do**?
 - B: I'm a full-time student. I study the piano.
 - A: And where do you go to school?
 - B: I **go** to the Brooklyn School of Music.
 - A: Wow! **How** do you like your classes?
 - B: I **like** them a lot.
- 2. A: What **does** Tanya do?
 - B: She's a teacher. She **teaches** an art class at a school in Denver.
 - A: And what about Ryan? Where **does** he work?
 - B: He **works** for a big computer company in San Francisco.
 - A: What does he do, exactly?
 - B: He's a web designer. He **designs** fantastic websites.
- 3. A: What **do** Bruce and Ivy do?
 - B: They **work** at an Italian restaurant. It's really good.
 - A: That's nice. What is lvy's job?
 - B: Well, she manages the finances and Bruce **works** in the kitchen.
- 4. A: Where **does** Ali work?
 - B: He **works** at the university. He **has** a parttime job.
 - A: Really? What **does** he do?
 - B: He **does** office work.
 - A: How **does** he like it?
 - B: Not much, but he **has/gets** some extra money to spend!

B Pair work

- Explain the task. Model asking and answering the questions with a S. Have Ss take notes on their partner's answers so they can use the notes to write about their partner in Exercise 6.
- Ss complete the task in pairs. Go around the class and check for use of the simple present.

C Class work

- Model the task. Ask a S to tell the class about their partner.
- Go around the class, giving each S a chance to speak.

6 WRITING

Learning Objective: write a biography

A

- Tell Ss to read the model biography silently. Explain any new vocabulary. Point out that the biography does not have the person's name.
- Ss write their biographies. Go around the class and give help as needed.
- **Option:** Ss write the biographies for homework.

B Class activity

- Collect the biographies and number them. Then pass them around the class. Ss make a numbered list and write their guesses next to each number.
- Elicit Ss' guesses about each biography.

End of Cycle 1

See the Supplementary Resources chart at the beginning of this unit for additional teaching materials and student activities related to this Cycle.

Cycle 2, Exercises 7–12

7 CONVERSATION

Learning Objective: use time expressions in a conversation about daily routines

A [CD 1, Track 13]

- Point out the title and the picture. Ask: "What is this conversation about?" Elicit ideas.
- Books closed (or text covered). Ask: "Where does Kristina work?" Play the audio program. Ss listen for the answer. (Answer: She works at the National Bank.)
- Write these questions on the board:1. What time does Kristina usually start work?
 - 2. What time does Kristina eat dinner?
- Play the audio program again. Ss listen for the answers. (Answers: 1. at 1:00 in the afternoon 2. at 10:30 P.M.)
- Books open. Play the audio program again. Ss read the conversation silently. Then they practice in pairs.
- **Option:** To review the simple present, ask Ss to describe Kristina's daily routine from memory.

B [CD 1, Track 14]

- Read the two focus questions.
- Play the audio program. Elicit answers from the class.

Audio script

do you wake up? Taxi Driver Pretty early. I start work at 4:00 in the morning.	
, ,	
morning.	
Kristina Four in the morning! Wow. What's	
your typical day like?	
Taxi Driver Well, I get up at 3:00 A.M. Then I drive	
from 4:00 in the morning until 2:00 in the afternoon	
juli juli juli juli juli juli juli juli	
Taxi Driver Yes, but I like it. I talk to people from	
all over the world and see many	
beautiful parts of the city.	
Kristina That's nice. I only see the National	
Bank.	

Answers

The taxi driver starts work at 4:00 in the morning. He finishes at 2:00 in the afternoon.

8 PRONUNCIATION

Learning Objective: use correct syllable stress with two- and three-syllable words

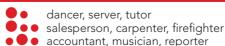
A [CD 1, Track 15]

- Explain that some syllables have more stress. Read the examples, clapping on the stressed syllable.
- Play the audio program. Ss clap on stressed syllables.

B [CD 1, Track 16]

- Ss complete the chart individually.
- Play the audio program. Ss listen and check their answers. Go over answers with the class.

Answers





Learning Objective: use time expressions with prepositions and adverbs to describe routines and schedules

[CD 1, Track 17]

Prepositions of time: at/in/on + time

- Draw three large circles on the board and label them *at, in,* and *on.*
- Focus Ss' attention on the Grammar Focus box. Ask: "What words follow *at, in,* and *on*?" Different Ss write the words inside the circles on the board.
- Elicit or explain the rules: at + times of day; night in + parts of day (except night)
 - on + days of the week

For more practice with prepositions of time, play **Barnet For It!** – download it from the website.

Adverbs of time

• Elicit or explain the meanings of *early, around, late, until, before, and after.* Then play the audio program.

Α

• Ss complete the task individually or in pairs.

10 LISTENING

Learning Objective: listen for specific information in a conversation about routines

A [CD 1, Track 18]

- Focus students' attention on the chart. Then play the audio program, stopping after each person talks about his or her schedule. Ss complete the chart individually.
- Play the audio program again.
- Go over answers with the class.

Audio script

MadisonWhat do you do, Aaron?AaronI'm a carpenter.MadisonOh, yeah? So, what hours do you work?AaronI work eight hours a day, from Monday
to Friday. I get up around 6:00 A.M., and
I work from 7:00 A.M. until 3:00 P.M. I get
home pretty early, about 4:00 P.M. I go
to bed at 10:00. And what do you do,
Madison?

Madison Well, I'm an accountant. It's a regular nine-to-five office job, so I get up at 7:00 A.M. and get home around 6:00 P.M.

11 INTERCHANGE 2

See page T-115 for teaching notes.

• Go around the class and give help as needed. Go over answers with the class.

Answers

- 1. I get up **at** six **on** weekdays.
- 2. I have lunch at 11:30 on Mondays.
- 3. I have a snack around 10:00 at night.
- 4. **On** Fridays, I leave school **early**.
- 5. I stay up until 1:00 A.M. on weekends.
- 6. I sleep **until** noon **on** Sundays.
- 7. I have dinner at 7:00 on weeknights.
- 8. I read a book **before** I go to sleep.
- 9. On weekends, I go to bed at 1:00 A.M.
- 10. On Thursdays, I leave work at 9:00 P.M.
- 11. I work **late** on Wednesdays.
- 12. I study until 11:00 after dinner.

В

- Model the task. Rewrite one or two sentences on the board so that they are true for you.
- Ss work individually. Then they go over their answers in pairs.

C Pair work

• Model the task. First, Ss ask you the questions. Then Ss complete the task in pairs.

Aaron	That's OK, though, because I like to go out at night. I go to bed around midnight on weekdays. What about you, Kayla?
Kayla	Well, my hours are a bit different – I'm a nurse. I start work at 11:00 at night. I work until 7:00 A.M.
Madison	Wow! So what time do you get up?
Kayla	I get home at 8:00 and go to bed at about 8:30. And I sleep until 4:00 р.м.
Aaron Kayla	And what do you do in the evenings? Oh, you know. I have dinner, watch TV, see friends. It's a great schedule for me.

Answers			
	Aaron	Madison	Kayla
Job Gets up at	6:00 а.м.		4:00 р.м.
Gets home at Goes to bed at			

B Class activity

• Elicit Ss' responses. Then take a class vote.

12 READING

Learning Objectives: make predictions; read for specific information in an article about jobs

TIP

To help Ss focus on the task, tell them not to worry about words they don't understand. Encourage them to keep reading when they see new words.

A

- Set the scene. Explain that young people have jobs that didn't exist when their parents were young, especially jobs related to computers, the Internet, and smartphones. There are also jobs that weren't popular many years ago. Ask: "What are some jobs that parents don't understand?" Elicit ideas and write them on the board.
- Focus Ss' attention on the pictures. Tell Ss to cover the text. Ask: "Who studies people? Who helps people exercise more?" Encourage Ss to guess.
- Then set a time limit of one minute. Ss skim the article quickly to check their guesses. (Answers: Nico studies people. Lisa helps people exercise more.) Then elicit or explain Danny's and Carla's jobs.
- Have small groups discuss why these jobs, and others, are hard to understand. Have groups share their ideas with the class.

В

- Explain the task. Tell Ss to guess the meanings of any new words.
- Ss read the article and complete the task. Go over answers with the class.

Answers

- 1. Lisa
- 2. Nico
- 3. Carla
- 4. Danny

• Elicit or explain any new vocabulary.

Vocabulary

posts: online messages, such as blog posts, comments, photos

social media: electronic communication that lets people share information on the Internet **fabrics:** cloth, especially that people use to make

clothes **sociologist:** a person who studies society and

relationships between people **behave:** to do or say things

apps: short for "applications"; small computer programs that you can use on a smartphone or other device

get fit: to exercise in order to be in good physical condition

C Pair work

- Read the focus questions with the class. Elicit ideas from the class for other jobs, hobbies, or school classes that are hard to explain.
- In small groups, Ss discuss the questions.
- Have groups share their ideas with the class.
- **Option:** Have small groups look back through the jobs in Exercises 1, 2, and 3 and find the three jobs that are most difficult to explain. Groups determine the reason each job is difficult to understand and then explain it to the class.

End of Cycle 2

See the Supplementary Resources chart at the beginning of this unit for additional teaching materials and student activities related to this Cycle and for assessment tools.

T-13 Unit 2

Progress check

SELF-ASSESSMENT

Learning Objectives: reflect on one's learning; identify areas that need improvement

- Ask: "What did you learn in Units 1 and 2?" Elicit Ss' answers.

1 ROLE PLAY

Learning Objectives: demonstrate one's ability to make an introduction using basic greeting and leavetaking expressions; demonstrate one's ability to ask for repetition or clarification

A Pair work

- Read the instructions aloud and focus Ss' attention on the picture. Explain that Ss should pretend they don't know their partners in this role play.
- Model the role play with a S. Explain how to use the conversation cues.
- Ss role-play the conversation in pairs. Encourage Ss to use appropriate body language and gestures, add follow-up questions, and ask for clarification where appropriate.

- Ss move on to the Progress check exercises. You can have Ss complete them in class or for homework, using one of these techniques:
 - 1. Ask Ss to complete all the exercises.
 - 2. Ask Ss: "What do you need to practice?" Then assign exercises based on their answers.
 - 3. Ask Ss to choose and complete exercises based on their Self-assessment.
- **Option:** Ss introduce themselves without referring to the example conversation.

B Group work

 Each pair joins another pair. Ss introduce their partners to the other pair and ask follow-up questions.

TIP

If you don't have enough class time for the speaking activities, assign each S a speaking partner. Then have Ss complete the activities with their partners for homework.

2 SPEAKING

Learning Objective: demonstrate one's ability to ask and answer questions about oneself and others

- Explain the task and model the first question. Ss should consider if the questions are Wh- or yes/no questions.
- Ss work individually to write the seven questions.
 Point out that there may be more than one correct question for each answer.
- Go over Ss' questions with the class.

Possible answers

- 1. What's your name?
- 2. Where are you from?
- 3. Are your classes interesting?
- 4. What's your favorite class?
- 5. Is your teacher American?
- 6. What are your classmates like?
- 7. Who is your best friend?
- Ss work in pairs. They take turns using the questions to interview each other. Encourage Ss to add follow-up questions.
- **Option:** Each S uses the questions to interview another S.

3 SPEAKING

Learning Objective: demonstrate one's ability to ask about and describe common jobs

Α

- Explain the task. Then elicit things a software engineer does and write them on the board.
- Ss complete the task individually or in pairs.

4 LISTENING

Learning Objective: demonstrate one's ability to understand descriptions of people's occupations and routines

CD 1, Track 19]

- Set the scene. Austin and Haley are talking about work and school.
- Play the audio program once or twice. Ss listen and complete the chart.

Audio script

Austin Dylan	I'm great, Austin. Welcome to my house.
A	Oh, Austin, this is my friend Haley.
	Hi, Haley. It's nice to meet you.
Haley	Nice to meet you, too, Austin.
Dylan	Excuse me.
Haley	So how do you know Dylan?
Austin	Oh, we work in the same office.
Haley	Really? What do you do?
Austin	I'm a web designer. I'm also in school.
Haley	That's exciting! What do you study?
Austin	I study art history.
Haley	Oh, cool! How do you like it?
Austin	It's OK. I'm very busy. I usually finish with
	work and school at 10:30 and get home
	at 11:00.
Halev	That's late!

5 SPEAKING

Learning Objective: demonstrate one's ability to ask and answer questions about routines

Α

• Elicit or explain the meaning of *a perfect day*. Model the task by having a S ask you the questions.

WHAT'S NEXT?

Learning Objective: become more involved in one's learning

• Focus Ss' attention on the Self-assessment again. Ask: "How well can you do these things now?"

B Group work

- Ss compare their lists in small groups. Encourage Ss to ask Wh-questions about the jobs (e.g., What does a software engineer do? Where does a software engineer work?).
- Go around the class and check Ss' use of the simple present.
 - Austin Yeah. After work, I usually go to bed right away. What about you? What do you do? Haley Oh, I'm a student. I study dance.
 - Austin Wow! Now that's exciting! Where do you study?
 - Haley At New York Dance.
 - Austin How do you like your classes?
 - Haley They're great. I dance all day long. It's hard, but I love it.
 - Austin What do you do after school?
 - Haley I have a new part-time job. I work in an office.
 - Austin Where is the office?
 - Haley Actually, I work in your office!
 - Austin You do? Well, stop by and say hello sometime.
 - Haley OK.

Answers

OK loves them goes to school works in an office	OR	
--	----	--

B Pair work

- Explain the task. Ss take turns asking and answering the questions in part A.
- Ss complete the task individually.

B Pair work

- Ss take turns describing their perfect day in pairs. Encourage Ss to ask follow-up questions.
- Ask Ss to underline one thing they need to review. Ask: "What did you underline? How can you review it?"
- If needed, plan additional activities or reviews based on Ss' answers.

Unit 3 Supplementary Resources Overview

A.C		
SB exercises	in class	Your students can use these materials outside the classroom
1 Snapshot		SS Unit 3 Vocabulary 1
2 Conversation		SS Unit 3 Speaking 1
3 Grammar Focus	TSS Unit 3 Extra Worksheet	SB Unit 3 Grammar plus, Focus 1
		GAME Say the Word (Demonstratives;
		one, ones)
4 Pronunciation		
5 Role Play		
6 Listening		
7 Interchange 3	TSS Unit 3 Listening Worksheet	WB Unit 3 exercises 1–5
8 Word Power	TSS Unit 3 Vocabulary Worksheet	SS Unit 3 Vocabulary 2
		GAME Name the Picture (Colors
		and materials)
9 Conversation		SS Unit 3 Speaking 2
10 Grammar Focus	TSS Unit 3 Grammar Worksheet	SB Unit 3 Grammar plus, Focus 2
		SS Unit 3 Grammar 1–2
		GAME Speak or Swim (Demonstratives
		and preferences)
		GAME Sentence Runner (Preferences;
		comparisons with adjectives)
11 Writing	TSS Unit 3 Writing Worksheet	
12 Reading	TSS Unit 3 Project Worksheet	SS Unit 3 Reading 1–2
	VID Unit 3	SS Unit 3 Listening 1–2
	VRB Unit 3	SS Unit 3 Video 1–3
		WB Unit 3 exercises 6–10
	 Snapshot Conversation Grammar Focus Grammar Focus Pronunciation Role Play Listening Interchange 3 Word Power Word Power Grammar Focus Grammar Focus Writing 	SB exercisesin class1 Snapshot

GAME: Online Game Key VID: Video DVD

SB: Student's Book

VRB: Video Resource Book

SS: Online Self-study WB: Online Workbook/Workbook TSS: Teacher Support Site

My Plan for Unit 3

Use the space below to customize a plan that fits your needs.

With the following SB exercises	l am using these materials in class	My students are using these materials outside the classroom
With or instead of the following SB section	l am using these materials for assessment	

How much are these?

In Unit 3, students ask about and describe prices and discuss preferences. By the end of Cycle 1, students will be able to use demonstratives, *one*, and *ones* to ask about and describe prices. By the end of Cycle 2, students will be able to discuss preferences using comparisons with adjectives.

Cycle 1, Exercises 1–7

SNAPSHOT

Learning Objective: describe the meaning of colors

- Books closed. Ask several Ss: "What is your favorite color?" Write the colors on the board. Help with vocabulary for colors as needed.
- Ask several Ss to choose between pairs of adjectives for colors. For example, ask: "Is red exciting or sad? Is white jealous or hopeful?"
- Books open. Explain that colors have different meanings in different countries. Discuss the meanings in the Snapshot. Elicit or explain any new vocabulary.

Vocabulary

hopeful: feeling positive about the future
truthful: honest
friendly: nice to other people; sociable
powerful: strong
jealous: unhappy because you want
someone's things
confident: believing you can do anything
creative: good at thinking of new, unique ideas

2 CONVERSATION

Learning Objective: use demonstratives, *one*, and *ones* in a conversation about asking about prices while shopping

CD 1, Track 20]

- To set the scene, focus Ss' attention on the picture. Ask: "Where are they? What are they doing?"
- Write this focus question on the board: What color sweater does he buy?
- Books closed (or text covered). Play the audio program. Ss listen for the answer. (Answer: green)
- **Option:** Write these focus questions on the board:
 - How much is the light blue sweater?
 Why does he buy the green sweater?
 Then play the audio again. Ss check answers.
 (Answers: 1. \$150 2. It's on sale./It's not
- too expensive.)Books open (or uncover the text). Play the audio
- Books open (or uncover the text). Play the audio program again. Ss listen and read along silently.
- Elicit or explain any new vocabulary.

• Focus Ss' attention on the first two questions. Draw this chart on the board:

<u>Positive meanings</u> <u>Negative meanings</u> hopeful sad

- Ask different Ss to add adjectives from the Snapshot to the chart. Does everyone agree on the placement of *exciting*? Of *creative*?
- Ss discuss the remaining questions in pairs. Allow about five minutes. Then discuss the questions as a class.
- **Option:** Select three colors. In pairs or groups, Ss make lists of all the things in the room with those colors.

Vocabulary I'll take it!: I'll buy it.

- Ss practice the conversation in pairs.
- For a new way to practice this conversation, try
- the **Onion Ring** technique download it from the website.

B [CD 1, Track 21]

• Read the two focus questions aloud. Then play the audio program. Elicit answers from the class.

Audio script

SalesclerkWe also have this beautiful blue watch.CustomerOh, that's pretty. My sister likes
watches.SalesclerkIt's on sale today only.CustomerHow much is it?SalesclerkIt's \$52.50.CustomerHmm . . . I don't think so. I'll just take
the sweater. Thanks for your help.

Answers

He looks at a watch. He doesn't buy it.

Learning Objective: use demonstratives, *one*, and *ones* to ask about and describe prices

[CD 1, Track 22]

Demonstratives

- Books closed. Point to Ss' things and make statements with *this* and *these* (e.g., "This is Paul's pen. This is Lily's necklace. These are David's glasses.").
- Hold some things close to show how we use *this* or *these* for nearby things. Explain that *this* refers to a singular thing, while *these* refers to plurals.
- **Option:** Ss place their things in a bag. Each S takes out something and says whose it is (e.g., "This is Iris's pen.").
- Place something far away to show how we use *that* and *those*. Ss point to things and make statements (e.g., "That is Hector's book. Those are Tony's keys."). Explain that *that* refers to a singular thing, while *those* refers to plural things.
- To check Ss' understanding of demonstratives and review colors, ask about things in the room (e.g., "What color is this pen? What color are those books?").

One/Ones

- Focus Ss' attention on the Conversation on page 16. Ask Ss to find examples of *one* and *ones*.
- For each example, ask: "What noun does *one* replace?" (Answers: the light blue sweater or the green sweater) Elicit the rule: *One* replaces a singular noun. Note that *ones* replaces a plural noun.
- Play the first part of the audio program.

TIP

To raise awareness of both the meaning and form of a new structure, always link the Grammar Focus to the Conversation.

Saying prices

- Play the rest of the audio program. Ss repeat the prices. Present additional examples as needed.
 - For practice in listening for prices, play **Bingo** using prices instead of words download it from the website.

Α

- Model the first line of the first conversation.
- Ss complete the task individually. Go over answers with the class.

Answers

- A: Excuse me. How much are **those** jeans?
 B: Which **ones**? Do you mean **these**?
 - A: No, the light blue **ones**.
 - B: Oh, **those** are \$59.95.
 - A: Wow! That's expensive.
- A: How much is **that** backpack?
 B: Which **one**?
 - A: The orange **one**.
 - B: It's \$36.99. But this green one is only \$22.25.
 - A: That's not bad. Can I see it, please?
- Ss practice the conversations in pairs.
- **Option:** Bring in two different pairs of sunglasses, pens, necklaces, or hats. Then Ss practice the conversations again using these things.

B Pair work

- Explain the task. Ss work in pairs to choose prices for the boots, baseball caps, and sunglasses.
- Model the example conversation with a S. Point out the useful expressions box. Elicit or explain the meaning of the words *cheap*, *reasonable*, *not bad*, and *expensive*. Elicit prices of sneakers to use as examples of each word. Then Ss take turns asking and answering questions about the items. Go around the class to check for the use of demonstratives and *one* or *ones*.
- **Option:** If you live in an English-speaking environment, have Ss go to a store to ask the prices of three things in English.
- **Option:** Bring in clothing catalogs. Ss use them to practice the conversations.
- For a new way to practice this conversation, try the **Substitution Dialog** download it from the website.

PRONUNCIATION

Learning Objective: sound more natural by using correct sentence stress

CD 1, Track 23]

- Remind Ss that in each word, one syllable has more stress. Explain that important words in a sentence also have more stress.
- Read the examples, clapping on the stressed words.

ROLE PLAY

Learning Objective: ask about prices of items for sale

A Pair work

• Place several items of different colors on your desk. Use things such as notebooks, watches, phones, or bags.

Learning Objective: listen for details in conversations about shopping

A [CD 1, Track 24]

- Set the scene. Two people are shopping. They want to know the prices of four things.
- Play the audio program. Ss listen and complete the *color* and *price* rows in their books.

Audio script

1.

Woman Look at this! It's really awesome – and it's purple!

Man It's nice. But you have a tablet. How much is it? Woman Let's see . . . Wow, it's expensive! It's \$499. I guess I don't really need it. Let's go.

2.

Man Here are some great headphones for you! Woman Which ones? Those white ones? Man No, these. The blue ones.

Woman Oh, these are nice. Are they expensive? Man Not really. They're only \$9.95.

Woman That's reasonable. I think I'll get them. 3.

Man What do you think of these sunglasses? Woman They're . . . interesting. How much are they? Man They're only \$11.50. That's cheap. Woman Try them on. They look great! Green is a

good color on you. Man OK. I'll get them.

INTERCHANGE 3

See pages T-116 and T-117 for teaching notes.

End of Cycle 1

- Play the audio program. Ss clap on each stressed word.
- Play the audio program again. Pause for Ss to repeat the sentences, stressing important words.

B Pair work

- Ss practice the conversations in part A of Exercise 3 again. Correct Ss' use of sentence stress as needed.
- Model the task with a S.
- Ss work in pairs. Tell Ss to ask about the price of more than one item.

В

• Ss change roles and try the role play again.

4.

Woman I love these T-shirts! Do you like them? Man Yeah, I do. Why don't you get one?

Woman Hmm, they're pretty expensive. I only have \$20.

Man Hey! These T-shirts aren't bad. They're only \$12. Woman Oh, those are nice, too.

- Man So, what color? How about this red and yellow one? Do you like it?
- Woman Not really. Hey, all these shirts are red and yellow. I think that's why they're on sale.

Man So do you want one?

Woman No, let's go. I'm hungry. It's time for lunch.

Answers

	1. tablet	2. headphones	3. sunglasses	4. T-shirt
color	purple	blue	green	red and yellow
price	\$499	\$9.95	\$11.50	\$12
Do they buy it?	No	Yes	Yes	No

B [CD 1, Track 25]

- Play the audio program again. Ss listen to find out if the people buy the things.
- Go over answers with the class.

See the Supplementary Resources chart at the beginning of this unit for additional teaching materials and student activities related to this Cycle.

8 WORD POWER

Learning Objective: identify common clothing items and materials

Α

- If possible, bring in one thing made of each material: cotton, rubber, gold, silk, leather, silver, plastic, and wool. Write the names of the materials on cards. Put the items on your desk with the cards next to them.
- Say the word for each material. Ss repeat the word.
- Explain the task. Ss work individually to complete the exercise. Go around the class and give help. Make sure that Ss do not add -s to the adjectives (e.g., NOT wools socks, rubbers boots).
- Go over answers with the class.

Answers

- 1. a **silk** tie
- 2. a **gold** bracelet
- 3. a **silver** ring
- 4. a **cotton** shirt
- 5. a **leather** belt
- 6. **plastic** earrings
- 7. **rubber** flip-flops
- 8. wool socks

B Pair work

• Write the names of the eight things in part A across the top of the board. Ask the question in the book.

9 CONVERSATION

Learning Objective: use comparisons with adjectives in a conversation about preferences

A [CD 1, Track 26]

- Elicit ideas and vocabulary based on the picture.
- Set the scene. Alex and Kristin are shopping. Ask Ss to listen for answers to these focus questions:
 - 1. What are they shopping for?
 - 2. Which dress does Alex prefer?
 - 3. Does Alex buy the dress?
- Books closed. Play the audio program. Then check answers to the focus questions. (Answers: 1. dresses 2. the one with lighter material 3. no)
- Books open. Play the audio program again. Ss listen and read along silently. Elicit or explain any new vocabulary.
- Ss practice the conversation in pairs.
- For a new way to teach this Conversation, try **Say It** with Feeling! download it from the website.

• Ask different Ss to write possible materials below each thing on the board. For example, under socks they can write *wool*, *cotton*, or *silk*.

TIP

Ss usually forget about 80 percent of new words after 24 hours. To help them remember more, recycle or review new vocabulary the next class.

C Class activity

- Model the sentence for the class.
- Ss make as many statements as possible. Point out that they can use other patterns (e.g., "I'm wearing . . .").
- **Option:** Ss write four sentences about what they have or what they're wearing on a piece of paper. Collect the papers and read the sentences aloud. Then Ss guess who wrote the sentences.
- **Option:** Use the materials word cards. Ask Ss to place the cards next to other items in the classroom made of these materials.
- For more practice with vocabulary for materials, play **Change Chairs** – download it from the website. Give the first command: "Change chairs if you have a leather jacket."

🜔 B [CD 1, Track 27]

• Read the two focus questions aloud. Then play the audio program. Elicit answers from the class.

Audio script

1

Alex	Wow! That dress is really expensive.
	I don't want to spend that much money.
Kristin	Oh, look. There are some things on sale
	over there.
Alex	Oh, you're right. These dresses are really
	nice. And they're cheap! I like this one. Is
	it silk?
Kristin	Let's see Yes, it is. It's perfect for the
	wedding.
Alex	Great! I'll take it.

Answers

She buys a silk dress. Kristin likes it.

GRAMMAR FOCUS

Learning Objective: use adjectives to state preferences and make comparisons

CD 1, Track 28]

Preferences

- Bring some items to class that are similar (e.g., two rings, two hats, two pens, two T-shirts).
- Focus Ss' attention on the Conversation on page 19. Ask: "Which dresses do Alex and Kristin prefer? Why?" Write the answers on the board and underline the words *likes* and *better*:

Kristin <u>likes</u> the black one <u>better</u>. It looks more stylish. Alex <u>likes</u> the other one <u>better</u>. The material is lighter than the black one.

- Point out that like better means prefer.
- Hold up two similar items (e.g., two hats). Ask two or three Ss: "Which one do you prefer?" Elicit the response: "I prefer . . ." or "I like . . . better." Repeat with other pairs of items.
- **Option:** Use two pairs of similar items to review ones.

Comparisons with adjectives

• Underline *more stylish* and *lighter* in the sentences on the board. Then draw two columns on the board, like this:

1	2
lighter	more expensive
nicer	more stylish
prettier	more beautiful

TIP

To help Ss see the differences in grammar forms, use different colors on the board.

- Point out that column 1 has two one-syllable adjectives (*light, nice*) and one two-syllable adjective that ends in *-y* (*pretty*). The comparative forms of these adjectives end in *-er*.
- Point out that column 2 has adjectives of two or more syllables (e.g., *expensive*). The comparative forms of these start with *more*.
- Elicit more comparative adjectives for both columns. Ask different Ss to write them on the board.

11 WRITING

Learning Objective: write a paragraph about favorite clothes

Α

- Have Ss read the questions and sample paragraph. Allow three minutes.
- Ask: "What are the writer's favorite clothes? What clothes doesn't the writer like so much?" (Answers: cotton T-shirts and jeans; shirts and ties, pants, suits.)

- Point out the spelling rules in the Grammar Focus box. A final -y changes to -i when we add -er (prettier), and a single vowel + consonant doubles the consonant (bigger).
- Present the irregular forms: good better and bad worse. Then play the audio program.
- Hold up two items again. Ask: "Which . . . do you prefer? Why do you prefer it/them?" Elicit answers.
- **Option:** Ask Ss to look back over previous units to find more adjectives. (See pages 7 and 16.) Elicit the comparative forms and ask different Ss to write them in column 1 or 2.

Α

- Explain the task. Remind Ss to look at the pictures when answering.
- Ss complete the task individually. Then go over answers with the class.

Answers

- A: Which of these jackets do you like more?
 B: I prefer the leather one. The design is **nicer**, and it looks **more expensive than** the wool one.
- 2. A: These sweaters are nice. Which one do you prefer?
 - B: I like the gray one better. The color is **prettier**. It's **more attractive than** the brown and yellow one.
- 3. A: Which rings do you like better?
 B: I like the silver ones more. They're smaller than the gold ones. And they're cheaper.
- Ss practice the conversations in pairs.

B Pair work

- Focus Ss' attention on the pictures in part A. Model the conversation with a S. Go over the useful expressions.
- Ss work in pairs. They talk about the items, giving their opinions.
- For more practice making comparative forms, play *Tic-Tac-Toe* download it from the website.
- Have Ss list their favorite clothes and adjectives that describe the clothes or why they like them. Then Ss list the clothes they don't like as much and the reasons.
- Ss work individually. They write a paragraph comparing their favorite clothes and the clothes they don't like.

В

• Ss work in small groups. They read each other's paragraphs and ask questions.

12 READING

Learning Objectives: skim for main ideas; read for specific information in an article about online shopping

TIP

To help Ss understand what reading strategy to use, focus their attention on the purpose of the task. For example: "Today we're going to practice skimming a text to find the main points."

Α

- Set the scene. Ask: "How often do you go shopping? Do you shop online? What kind of things do you buy on the Internet?"
- Explain that this article is about unusual things people can buy online.
- **Option:** If Ss have access to the Internet, tell them to look at shopping or online auction websites to look for odd and unusual things for sale. If Ss have smartphones, they can look on shopping apps.
- Go over the task. Elicit some reasons from the class. Then they skim the text quickly to check their reasons.
- Elicit or explain any new vocabulary.

Vocabulary

crazy: strange

extraordinary: unusual or out of the ordinary online: using the Internet land: the surface of a planet certificate: an official document place a bid: compete against other people to buy something by offering a specific amount of money pet rock: a small rock used as a humorous "pet" in place of living animals or plants in the 1970s

В

- Explain the task. Ss read the article. Ss then answer the questions individually.
- **Option:** Ss work in pairs. One S answers questions a and b, while the other S answers questions c and d. Then they share their answers.
- Ss compare answers in pairs or small groups.

Answers

- a. sneakers, paragraph 3
- b. digital pet rock, paragraph 4
- c. someone to stand in line, paragraph 2
- d. a piece of land on the moon, paragraph 1

C Group Work

- Explain the task. Read the first sentence. Ask the class where they can find information about pet rocks in the article. (Answer: paragraph 4) Read the remaining questions.
- Ss work in small groups to discuss the questions. Go around the class and give help as needed.
- Have groups share their discussions with the class.

End of Cycle 2

See the Supplementary Resources chart at the beginning of this unit for additional teaching materials and student activities related to this Cycle.

Unit 4 Supplementary Resources Overview

	After the following SB exercises	You can use these materials in class	Your students can use these materials outside the classroom
	1 Snapshot		
	2 Word Power	TSS Unit 4 Extra Worksheet	SS Unit 4 Vocabulary 1–2
			GAME Spell or Slime (Entertainment)
	3 Conversation		SS Unit 4 Speaking 1
Ш	4 Grammar Focus		SB Unit 4 Grammar plus, Focus 1
CYCLE			SS Unit 4 Grammar 1
ີວ	5 Pronunciation		GAME Sentence Runner (Simple present
			questions; short answers)
	6 Speaking	TSS Unit 4 Vocabulary Worksheet	
		TSS Unit 4 Writing Worksheet	
	7 Listening		WB Unit 4 exercises 1–6
	8 Conversation	TSS Unit 4 Listening Worksheet	SS Unit 4 Speaking 2
	9 Grammar Focus	TSS Unit 4 Grammar Worksheet	SB Unit 4 Grammar plus, Focus 2
			SS Unit 4 Grammar 2
			GAME Word Keys (Simple present
2			questions and Would)
CYCLE	10 Writing		GAME Speak or Swim (Text message
ž			abbreviations)
	11 Interchange 4		
	12 Reading	TSS Unit 4 Project Worksheet	SS Unit 4 Reading 1–2
		VID Unit 4	SS Unit 4 Listening 1–3
		VRB Unit 4	SS Unit 4 Video 1–3
			WB Unit 4 exercises 7–12

With or instead of the following SB section	You can also use these materials for assessment
Units 3–4 Progress Check	ASSESSMENT PROGRAM Units 3–4 Oral Quiz
	ASSESSMENT PROGRAM Units 3–4 Written Quiz
Units 3–4 Progress Check	

Key GAME: Online Game VID: Video DVD SB: Student's BookVRB: Video Resource Book

SS: Online Self-studyWB: Online Workbook/Workbook

TSS: Teacher Support Site

My Plan for Unit 4

Use the space below to customize a plan that fits your needs.

With the following SB exercises	l am using these materials in class	My students are using these materials outside the classroom
With or instead of the following SB section	l am using these materials for assessment	

Do you play the guitar?

Cycle 1, Exercises 1–7

SNAPSHOT

Learning Objective: discuss popular types of music

- Books closed. Ask: "What kind of music is popular in your country?" Help with vocabulary as needed. Write answers on the board.
- Books open. Point out the percentage signs. Ask: "What is this symbol called? What does this chart show?" (Answers: percent; music sales in the U.S.)
- Read out the names of the music styles. Ask: "What kind of music is popular in the U.S.? What music is unpopular? Does anything surprise you about the information?" Elicit answers.
- Elicit or explain any new vocabulary.

2 WORD POWER

Learning Objective: categorize types of movies, TV shows, and music

A

- Explain the task. Ss work in pairs or small groups. Allow them to use dictionaries. Remind Ss that some words can go in more than one category.
- Draw the word map on the board. Ask different Ss to write the answers on the board. Model the pronunciation of the words as you check answers.

В

- Ss add two more words to each category. Then they compare answers in pairs.
- Ask different Ss to write their new words on the board. Go over their answers and model the pronunciation.

In Unit 4, students discuss entertainment likes and dislikes and make, accept, and decline invitations. By the end of Cycle 1, students will be able to discuss entertainment likes and dislikes using yes/no and Wh-questions with *do*. By the end of Cycle 2, students will be able to make, accept, and decline invitations using *would* and verb + *to* + verb.

Vocabulary

R&B: rhythm and blues **hip-hop:** music of African American origin, with rhyming words and a strong beat **country:** music from the southern and western U.S. **electronic:** music created by electric instruments and computers **Latin:** music from any Spanish-speaking area (e.g., Latin America and Spain) **jazz:** music of African American origin, with a strong rhythm

- Brainstorm with Ss what the "other" category might include (e.g., *reggae*, *salsa*).
- Go over the discussion questions. Ss discuss them in small groups. Then elicit answers from the class.
- **Option:** What kind of music does the class like best? Take a poll.

Answers		
TV shows game show reality show soap opera talk show cartoon documentary news sitcom sports event	Movies action horror musical science fiction adventure animation comedy drama western	Music electronic rap reggae salsa classical hip-hop jazz opera pop
	examples are itali	

• **Option:** To help Ss remember the words in the categories, add names of popular TV shows, movies, and songs or musicians.

C Group work

- Explain the task. Ss work individually to rank their items from 1 to 6.
- Option: Review language for preferences from Unit 3.
- Ss compare their ideas in small groups.

3 CONVERSATION

Learning Objective: use yes/no and Wh-questions with *do* in a conversation about entertainment likes and dislikes

A [CD 1, Track 29]

- Set the scene. Seth and Leanne are talking about music. Ask: "Who do you see in the pictures?" (Answers: Taylor Swift, Drake)
- Books closed. Write these statements on the board:
 - 1. I can't wait for the Taylor Swift concert this Friday!
 - 2. I guess I don't listen to pop music a lot.
 - 3. I really like hip-hop.
 - 4. Drake is my favorite musician.
- Ask: "Who says these things Seth or Leanne?" Play the audio program and Ss listen for the answers. Then elicit the answers. (Answers: 1. Leanne 2. Seth 3. Seth 4. Seth)
- Point out the expressions I guess I don't listen to ..., I really like ..., and ... is my favorite. Ask: "What do you think of Taylor Swift? Drake?"
- Books open. Play the audio program again. Ss listen and read silently.
- Ask these comprehension questions: "What kind of music does Seth like? What does he think of pop music?" Elicit Ss' answers. (Answers: Hip-hop. He doesn't listen to it.)

4 GRAMMAR FOCUS

Learning Objective: ask and answer yes/no and Wh-questions with *do* to discuss entertainment likes and dislikes

[CD 1, Track 31]

Yes/No and Wh-questions with do

• Ask Ss to find three questions with *do* or *does* in the Conversation in Exercise 3. Write the questions on the board, in columns:

1	2	3	4	5
	Does	she	play	the violin?
What kind of	do	you	like?	
	Doesn't	Drake	play	the guitar?

• Focus Ss' attention on the questions on the board. Elicit the rule for forming questions with *do*:

Wh-question + *do/does* + subject + verb?

- Elicit new questions from Ss and write them in the columns on the board.
- Point out the language in the Grammar Focus box. Play the audio program for the first and second columns.

- Ss practice the conversation in pairs. Go around the class and give help as needed.
- For a new way to practice this conversation, try **Say It** with **Feeling!** download it from the website.

🜔 B [CD 1, Track 30]

- Read the focus questions aloud. Play the audio program once or twice.
- Ss compare answers in small groups. Go over answers with the class.

Audio script

Leanne	What about bands, Seth? Who do you like?
Seth	Well, they're not new, but my favorite
	band of all time is Maroon 5.
Leanne	Maroon 5? Really?
Seth	Why? Don't you like them? They're
	classic!
Leanne	No, I don't. I guess they have some good songs, but they're very noisy.

Answers

His favorite band is Maroon 5. No, because she thinks their music is very noisy.

Object pronouns

- Go over the object pronouns in the Grammar Focus box. Play the audio program for the third column.
- Ask Ss to find and circle the example of an object pronoun in the Conversation in Exercise 3. (Answer: her) Ask: "What does her refer to?" (Answer: Taylor Swift)
- Explain the task. Model the first answer.
- Ss complete the task individually. Then Ss compare answers with a partner. Go over the answers with the class.

Answers

- A: I like Alabama Shakes a lot. Do you know them?
 B: Yes, I do, and I love this song. Let's download it.
- A: Do you like science fiction movies?
 B: Yes, I do. I like them very much.
- A: Do Vinnie and Midori like soap operas?
 B: Vinnie does, but Midori doesn't. She hates them.
- 4. A: What kind of music **does** Maya like?
 B: Classical music. She loves Yo-Yo Ma.
 A: Yeah, he's amazing. I like **him** a lot.
- Ss practice the conversations in pairs.

5 PRONUNCIATION

Learning Objective: sound more natural by using intonation when asking questions

A [CD 1, Track 32]

- Books closed. Use your voice and gestures to demonstrate intonation. Explain that intonation is the rise and fall of the voice.
- Play the audio program. After each question, ask: "Is the voice going up or down?"
- Elicit or explain the rule: Yes/no questions have rising intonation, and Wh-questions have falling intonation.
- Books open. Play the audio program again. Ss repeat the questions. Ask different Ss to read the questions and check their intonation.

6 SPEAKING

Learning Objective: discuss entertainment likes and dislikes

A Group work

• Write two example questions on the board, e.g.: Do you like TV?

What kind of TV shows do you like?

- Ask different Ss to answer the questions.
- Explain the task. Ss work individually to write five questions. Go around the class and give help as needed.
- Ss take turns asking their questions in small groups. Set a time limit of five to seven minutes. Remind students to pay attention to intonation.
- Go around the class and listen to Ss' responses.
- **Option:** Encourage Ss to give longer responses (e.g., No, I don't, but I love . . . , I'm a big fan of . . . , I prefer . . .).

B Group work

- Ss work in small groups. One S leads the discussion to make sure everybody speaks (e.g., What's your favorite . . . ? What about you, . . . ? What do you think, . . . ? It's your turn to ask a question.). Another S records the answers.
- The S who recorded the answers reads the responses, and the group decides the favorites. Then the Ss complete their charts.

TIP

Assigning each S in the group a role (e.g., note-taker, leader, English monitor, reporter) encourages all Ss to participate.

TIP

If Ss repeat things as a group, it's hard to hear if they're using correct pronunciation or intonation. Therefore, check some individual Ss' pronunciation.

B Pair work

- Explain the task. Model the questions using correct intonation.
- Ss work in pairs. Go around the class and check individual Ss' use of intonation.
- **Option:** Ss look back at the Conversation in Exercise 3 on page 23 and mark (with arrows) rising or falling intonation above the questions. Ss then practice the conversation again in pairs, paying special attention to intonation.

C Class activity

- Write these expressions on the board: Our favorite ... is ... We all like ... We don't agree on ...
- Explain that Ss can use these expressions to report their group's favorites.
- One S from each group reports the results to the class. Another S from each group writes the results on the board.
- Discuss the favorites as a class.
- For more practice with yes/no questions, play
- **Twenty Questions** download it from the website.

Learning Objective: listen for details about people's likes and dislikes

A [CD 1, Track 33]

- Set the scene. Alexis is on a game show. She is going to interview three men. The audience will choose one for a date.
- Play the audio program. Ss complete the chart.

TIP

If an audio program is long and contains many details, break it into parts. Pause the audio program after each part.

Ss compare answers in pairs.

Audio script

Host [applause] Welcome to The Perfect Date, the show where we help people find their perfect date! Today, we're going to help Alexis. I'm going to introduce her to Jacob in Miami, Tyler in Chicago, and Andrew in Los Angeles. They're all waiting for her right now on video chat. Right, guys? Jacob, Tyler, and Andrew Right! Host So, Alexis, are you ready? Alexis Yes, I'm ready. Host Then go ahead! Alexis OK. My first question is about music. Jacob, what kind of music do you like? Jacob Oh, classical music. Alexis Classical. OK. And how about you, Tyler? Tyler Well, I like jazz. Alexis And you, Andrew? Andrew My favorite music is rock. Host How about you, Alexis? Alexis Well, I like pop music. I don't like jazz or classical music very much. Host Hmm. The guys aren't doing very well, yet. Try another question, Alexis. Alexis OK. Next I'll ask about movies. Jacob, what kind of movies do you like?

Jacob I like action movies.

Alexis And how about you, Tyler?

Cycle 2, Exercises 8–12

8 CONVERSATION

Learning Objective: use *would* and verb + to + verb in a conversation about making, accepting, and declining invitations

A [CD 1, Track 34]

• Play the audio program. Ss look at the picture and read the conversation silently. Then Ss practice the conversation in pairs.

B [CD 1, Track 35]

• Read the focus questions aloud. Then play the audio program. Elicit answers from the class.

- Tyler Oh, I like musicals.
- Alexis And how about you, Andrew?
- Andrew I love horror movies.
- Host And what about you, Alexis?
- Alexis I really like horror movies, too. [applause]
- Host That's better! We have time for another question. Go ahead!
- Alexis OK. Jacob, what kind of TV shows do you like?
- Jacob Well, I like to watch reality shows.
- Alexis Tyler?
- Tyler Uh, well, you know, I really like talk shows.
- Alexis And, Andrew, how about you?
- Andrew I like game shows a lot.
- Host So, Alexis, what do you like?
- *Alexis* Well, I like talk shows and game shows. *Host* OK! Time is up! Now, who's the perfect date
 - for Alexis? Go to perfectdate.cambridge.org to choose, or text us at the number on your screen.

Answers

Music	Jacob classical		Andrew rock	Alexis pop
TV	action	musicals	horror	horror
	reality	talk	game	talk and
	shows	shows	shows	game shows

B Class activity

• Ss discuss the best date for Alexis as a class and give reasons for their opinions.

Possible answers

Andrew is the best date because he and Alexis like horror movies and game shows. They all disagree about music.

End of Cycle 1

See the Supplementary Resources chart at the beginning of this unit for additional teaching materials and student activities related to this Cycle.

Audio script

Connor So, do you like the concert?

- Camila Well, the Purple Lips are a little noisy. But I like The Arcades a lot. Where is your brother? I don't see him.
- Contisee nini.
- *Connor* Um . . . he's at home. *Camila* What? Why?
- Connor He's in bed with the flu. See, here's his text.
- Camila Oh, that's too bad!
- *Connor* I know. Would you like to go to his concert next month?

Answers

She thinks it is OK. No, he didn't play because he is in bed with the flu.

GRAMMAR FOCUS

Learning Objective: use *would* and verb + to + verb to make, accept, and decline invitations

[CD 1, Track 36]

Would

- Refer Ss to the Conversation on page 25. Ask: "How does Connor invite Camila?" Write his question on the board: Would you like to go?
- Explain that we use *Would you like to . . . ?* for polite invitations. It is more polite than *Do you want to . . . ?*
- Ask Ss to find Camila's response. Ask: "What does she say?" Write it on the board: Thanks, I'd love to.
- Point out that I'd = I would. Explain that there are different ways to accept an invitation. Camila uses one. Add two more to the board:

Yes, I would.

Yes, I'd love to (go).

• Play the audio program for the first column in the Grammar Focus box. Ss read silently.

Verb + to + verb

 Refer Ss again to the Conversation on page 25. Camila invites Connor to have dinner at 6:00, but he doesn't accept. Ask: "What were his words?" Write them on the board:

Well, I'd like to, but I have to work late.

Learning Objective: write and respond to text messages

A

- Point out that Ss practiced oral invitations. Now they will make text message invitations.
- Focus Ss' attention on the text message. Ask Ss to guess its meaning. (Answer: Are you busy Saturday? Do you want to go to the beach? I don't know. I have to ask my parents. I'll be right back.)
- Discuss abbreviations. Explain that people use abbreviations because there is very little space on smartphone screens. Elicit the words the text message abbreviations stand for. (Answers: R = are, u = you, 2 = to, IDK = I don't know, BRB = be right back)
- Ask the class: "Who do you write text messages to? What do you write about? Which abbreviations do you use?"

11 INTERCHANGE 4

See page T-118 for teaching notes.

- Explain that we often use the structure verb + to + verb when making excuses. Focus Ss' attention on the Grammar Focus box. Elicit examples.
- Play the audio program for the second and third columns.

Α

- Explain the task. Questions 1–3 require an acceptance or a refusal. Questions 4–6 require an invitation.
- Ss work individually. Go around the class and check their answers. If you notice common problems, stop and go over them with the class.

B Pair work

• Explain the task. Ss work in pairs. They take turns asking and answering the questions.

C Pair work

- Explain the task. With Ss, brainstorm three things to do. Model inviting a S to do one of those things. Your S partner uses some of the follow-up questions.
- Have Ss first think of three real or imaginary things they would like to do. Then they practice inviting each other. Remind Ss to use *Would you like to . . . ?* and to include follow-up questions.

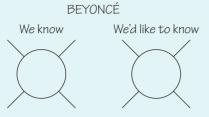
B Group work

- Ss work in groups of three. Ss work individually to write a message to the other two Ss in their group.
- Ss exchange messages with the other Ss in the group. They read each message and write a response (e.g., *Would u like 2 study English 2morrow? / Yes pls.*). Then they return the responses. (Note: If Ss can't think of an invitation, encourage them to look at the Grammar Focus or at the Conversation on page 25 for ideas.)
- **Option:** In Ss' responses, they write questions asking for more information. They continue to exchange and return responses, answering questions and asking for more information until they accept or refuse the invitations.
- **Option:** If Ss have smartphones, they can practice sending text messages in class or for homework.

12 READING

Learning Objectives: scan a time line for details; read a biography of an entertainer; develop skills in sequencing events

• Books closed. Draw these diagrams on the board:



• Ss brainstorm ideas in pairs. If they have difficulty, suggest possible topics (e.g., *hit songs, age, full/real name, nationality*). Then Ss come to the board and write things they know or would like to know in the correct diagram. Don't correct Ss if they are wrong. Just correct their language.

A

- Books open. Point out that the time line shows the history of Beyonce's life.
- Focus Ss' attention on the pictures. Ask Ss to talk about who and what they see.
- Allow Ss two minutes to scan the article quickly and find the dates for the pictures. (Answers: 2008 and 2013) Remind Ss not to read the whole article but to look quickly for key words (e.g., *Jay-Z*, *president*).

For a new way to introduce this Reading, try **Cloud Prediction** – download it from the website.

В

- Explain the task. Focus Ss' attention on the first event on the time line. Tell Ss to find the sentence in part B that matches this event. (Answer: b)
- Elicit or explain any new vocabulary.

Vocabulary

performer: a person who sings or acts
go platinum: to sell more than a million
(1,000,000) albums/records/CDs
chill out: relax
fans: people who love a celebrity
recording contract: a legal agreement between
a musical performer and a recording company to
sell the performer's albums
album: a collection of songs on a CD or record

Grammy Awards: a set of prizes given to people who work in the music industry

hurricane victims: people who have been in a violent storm (e.g., Hurricane Katrina in New Orleans, U.S., in 2005)

inauguration: a ceremony to celebrate a new start, such as a new job or a new building

- Ss complete the task individually. Go around the class and give help as needed.
- Ss compare answers in pairs. Then go over answers with the class.

Answers

- 8. a. She performs at a president's inauguration.
- 1. b. She is born in Texas.
- 3. c. She acts in a movie.
- 5. d. She wins five Grammys.
- 4. e. She releases her first solo album.
- 7. f. She has a baby.
- 2. g. Her group gets its first recording contract.
- 6. h. She helps hurricane victims.

TIP

If your Ss speak languages that have similar vocabulary to English, encourage them to look for cognates, or words with similar forms and meanings (e.g., *solo*, *president*).

- Focus Ss' attention on the diagrams on the board. Ask: "What did you learn? What do you still want to know? Where can you find this information?"
- **Option:** Books closed. Ask: "How much can you remember about Beyoncé?" Ss work in pairs to list facts.

C Pair work

- Read the questions aloud. Ss discuss their favorite musicians in pairs. Then ask Ss to share information with the class.
- To review vocabulary from this reading, play **Picture It!** – download it from the website.

End of Cycle 2

See the Supplementary Resources chart at the beginning of this unit for additional teaching materials and student activities related to this Cycle and for assessment tools.

T-27 Unit 4

Progress check

SELF-ASSESSMENT

Learning Objectives: reflect on one's learning; identify areas that need improvement

- Ask: "What did you learn in Units 3 and 4?" Elicit Ss' answers.

Learning Objectives: demonstrate one's ability to listen for prices; demonstrate one's ability to discuss likes and dislikes

A [CD 1, Track 37]

- Set the scene. Price Cut City is having a sale today. Ss will hear the prices of six items.
- Play the audio program once or twice. Ss listen and circle the correct price of each item. Then check the answers.

Audio script

Announcer Come in to Price Cut City today! Everything is on sale – for one day only. Here are some of our terrific sale prices. First, in the clothing department, we have great sales on both men's and women's jackets. We have leather jackets for only \$70. That's right! All our stylish leather jackets are only \$70. And wool jackets are on sale for \$50. Just \$50 for a wool jacket. Amazing! But that's not all. Every style and color of shirt is on sale. Designer silk shirts are now only \$40. Again, that's \$40 for a silk

2 ROLE PLAY

Learning Objective: demonstrate one's ability to state preferences and make comparisons while shopping

- Focus Ss' attention on the pictures in Exercise 1 and explain the task. Ss work in pairs. Student A wants to buy presents for his or her family at Price Cut City. Student B is helping Student A choose presents.
- Model the example conversation with a S. Elicit other expressions and comparisons to use in the role plays.

- Ss move on to the Progress check exercises. You can have Ss complete them in class or for homework, using one of these techniques:
 - 1. Ask Ss to complete all the exercises.
 - 2. Ask Ss: "What do you need to practice?" Then assign exercises based on their answers.
 - 3. Ask Ss to choose and complete exercises based on their Self-assessment.

shirt. And cotton shirts are on sale for just \$18. Unbelievable! Finally, in the electronics department, we have a great selection of computers. We have laptops for only \$319. And we have desktop computers for \$460. A complete computer system for only \$460. What a deal! Remember, these prices are for today only, so come in and save at our one-day sale. Get everything you need . . . at Price Cut City!

Answers

leather jacket: \$70 wool jacket: \$50 silk shirt: \$40 cotton shirt: \$18 laptop: \$319 desktop computer: \$460

B Pair work

- Explain the task. Ss talk about the items in part A and give their own opinions about them in pairs. Are the things expensive, reasonable, or cheap? Where would they buy these items?
- Ss practice the role play in pairs. Then they change roles. Go around the class and give help as needed.
- **Option:** Have Ss give the items different prices and try the role play again.

3 SPEAKING

Learning Objective: demonstrate one's ability to ask and answer questions about entertainment using the simple present

Α

• Explain the task. Ss work individually. They write one more question in the first column. Then they write answers to the questions in the *Me* column.

B Class activity

• Explain and model the task. Say: "I usually watch TV at (7:00). When do you usually watch TV?" Ask different Ss until someone gives the same answer.

4 SPEAKING

Learning Objective: demonstrate one's ability to make, accept, and decline invitations using *would* and verb + to + verb

A

- Explain the task. Then ask a S to read the example invitation in the book.
- Elicit suggestions for other interesting activities and write them on the board.
- Hand out three index cards to each S. Explain the task. Ss write three different invitations individually (one per card). Point out that they should not put their names on the cards.
- Ss complete the task. Go around the class and give help as needed.

В

• Ask different Ss to read the three response cards. Elicit other ways of accepting or refusing an invitation. Encourage Ss to suggest silly or unusual excuses for refusals.

- Explain that you will write that person's name in the *My classmate* column. Point out that Ss should write a classmate's name only once.
- Ss go around the class and ask questions to complete the activity. Note any grammar, vocabulary, or pronunciation errors.
- **Option:** Go over any grammar, vocabulary, or pronunciation errors after Ss complete the activity.

- Hand out three index cards to each S. Explain the task. Ss write one acceptance and two refusals. The acceptance cards should include a question about where or when to meet. Point out that they should not put their names on the cards.
- Ss complete the task. Go around the class and give help as needed.

C Group work

- Ss work in small groups. One S collects all the invitation cards, shuffles them, and puts them in a pile.
- A different S collects all the response cards, shuffles them, and puts them in a different pile.
- Explain the task. Each S takes three invitation cards and three response cards. Then they read them silently.
- Model the task. Read an invitation card aloud. Ss accept or refuse the invitation by reading a response card.
- Ss take turns completing the task.

WHAT'S NEXT?

Learning Objective: become more involved in one's learning

- Focus Ss' attention on the Self-assessment again. Ask: "How well can you do these things now?"
- Ask Ss to underline one thing they need to review. Ask: "What did you underline? How can you review it?"
- If needed, plan additional activities or reviews based on Ss' answers.

Unit 5 Supplementary Resources Overview

	After the following SB exercises	You can use these materials in class	Your students can use these materials outside the classroom
	1 Word Power	TSS Unit 5 Vocabulary Worksheet	SS Unit 5 Vocabulary 1–2 GAME Sentence Runner (Family)
	2 Listening		
	3 Conversation	TSS Unit 5 Listening Worksheet	SS Unit 5 Speaking 1
~	4 Pronunciation		
CYCLE	5 Grammar Focus	TSS Unit 5 Extra Worksheet	 SB Unit 5 Grammar plus, Focus 1 SS Unit 5 Grammar 1–2 GAME Say the Word (Present continuous) GAME Speak or Swim (Present continuous)
	6 Discussion		
	7 Interchange 5		WB Unit 5 exercises 1–6
	8 Snapshot		
	9 Conversation		SS Unit 5 Speaking 2
LE 2	10 Grammar Focus	TSS Unit 5 Grammar Worksheet TSS Unit 5 Writing Worksheet	 SB Unit 5 Grammar plus, Focus 2 SS Unit 5 Grammar 3 GAME Sentence Stacker (Quantifiers)
CYCLE	11 Writing		
	12 Reading	TSS Unit 5 Project Worksheet VID Unit 5 VRB Unit 5	SS Unit 5 Reading 1–2 SS Unit 5 Listening 1–3 SS Unit 5 Video 1–3 WB Unit 5 exercises 7–11

Key GAME: Online Game VID: Video DVD

SB: Student's BookVRB: Video Resource Book

SS: Online Self-study

TSS: Teacher Support Site

WB: Online Workbook/Workbook

My Plan for Unit 5

Use the space below to customize a plan that fits your needs.

With the following SB exercises	l am using these materials in class	My students are using these materials outside the classroom
With or instead of the following SB section	l am using these materials for assessment	

What an interesting family!

Cycle 1, Exercises 1–7

WORD POWER

Learning Objective: identify and discuss family relationships

Α

- Write the word family in a circle on the board. Then write the words mother and father around the circle.
- In pairs, Ss brainstorm words for family members and make a list. Then they compare lists with another pair. Go around the class and note the words on their lists.

TIP

To avoid teaching words Ss already know, start by asking Ss the words they know. Then teach any remaining vocabulary.

- Ask Ss to find Joseph and circle his picture. Then ask: "Who is Keiko?" (Answer: his wife) Ask Ss to write wife under Keiko's picture and check (✓) wife in the vocabulary list.
- Ss complete the exercise in pairs. Go over the answers with the class and check pronunciation.

Answers

grandfather and **grandmother** (Betty) **father** (Robert) and mother aunt and **uncle** (Arturo) Joseph (husband) and his **wife** (Keiko) brother and **sister-in-law** (Nicole) **cousin** (Veronica) son and **daughter** (Emily) **niece** (Alyssa) and nephew

- As needed, teach other family words (e.g., greatgrandfather, great-grandmother, grandson, granddaughter, son, stepbrother, stepsister, only child, twins, parents, ex-wife, ex-husband). Use pictures to present additional vocabulary.
- **Option:** For more practice, ask questions about another person in the family tree (e.g., *Deborah*). Possible questions include: Who is Deborah's husband? Who is her sister-in-law?

In Unit 5, students describe families and talk about habitual and current activities. By the end of Cycle 1, students will be able to describe families and ask and answer questions using the present continuous. By the end of Cycle 2, students will be able to use quantifiers to describe families.

В

- Explain the task. Ss draw their family trees individually. Point out that single Ss can include their grandparents, parents, brothers, and sisters, while married Ss can include their husband or wife, children, and grandchildren.
- Draw your family tree on the board while Ss complete the task.
- Model the task by describing your own family. Then encourage Ss to ask you questions. If needed, present or review words such as *married*, *single*, *divorced*, *widowed*, or *deceased*.
- Ss complete the task in pairs or small groups. Go around the room and encourage Ss to ask follow-up questions (e.g., *How old is he? What does he do?*).
- Elicit interesting things Ss learned about their partners.
- **Option:** Ask Ss to bring in pictures of their family. Ss show each other family photos in small groups. Encourage them to add two pieces of information for each photo (e.g., *This is my brother. He's 27, and he's a lawyer.*).

TIP

To personalize the class and make the language more meaningful, encourage Ss to bring their own materials to class.

- To review the vocabulary of family, try **Picture**
- **Dictation** download it from the website. Ask Ss to draw a family tree while you say: "Amanda has one brother and one sister. Her brother, Edward, is married to Jean. They have three children. Amanda's sister, Mary, is married to Mike. They have one daughter. Amanda has a husband. His name is Charlie."
- For more practice matching words for family
 members with their meanings, play Concentration download it from the website.

2 LISTENING

Learning Objective: listen for specific information on how people are related

[CD 1, Track 38]

- Focus Ss' attention on the pictures. Ask: "How are the people related?" Encourage Ss to make guesses.
- Play the audio program. Ss listen and complete the task.

Audio script

1.

Woman Who's that guy?

- Ryan That's Quincy Jones. He's famous for his work in the music business, and he's a great musician himself.
- *Woman* That's strange. I don't think I've seen him before.

Ryan Well, I know you've seen his daughter.

Woman Is her last name Jones, too?

Ryan Yes, it is. Her name's Rashida Jones.

Woman Rashida Jones? Oh, I love her! She was in my favorite TV show!

2.

Man What are you reading, Brianna?

Brianna An article about Ashton Kutcher. He's in a new TV show.

Man That's good news! I really liked his last show. Brianna Do you know who he married in 2015?

Man Hmm . . . Demi Moore?

Brianna No. Mila Kunis.

Man I didn't know that! What a cool couple!

3 CONVERSATION

Learning Objective: use the present continuous in a conversation about families

A [CD 1, Track 39]

- Set the scene. Max is asking about Tina's family.
 Focus Ss' attention on the pictures. Ask: "How do you think they're related to Tina?" Elicit ideas.
- Play the audio program. Ss listen and read silently.
- Ss practice the conversation in pairs.

B [CD 1, Track 40]

- Read the two focus questions aloud. Play the audio program once or twice.
- Go over answers with the class.

4 PRONUNCIATION

Learning Objective: sound more natural when using intonation in statements

A [CD 1, Track 41]

• Play the audio program. Point out the falling intonation. Ss repeat the statements. Ask different Ss to say the statements to check their intonation.

3.

- *Mom* What are you watching, Samantha?
- Samantha Oh, hi, Mom. I'm watching a new movie with Emma Roberts.
- Mom Oh, yes, Emma Roberts. I thought her aunt was great in Notting Hill.
- Samantha Who's her aunt?
- Mom Julia Roberts. She's such a great actress.
- Samantha I've never heard of her. What's Notting Hill? Mom It's a movie from the nineties. You should watch it. It's great.
- Samantha The nineties? That's kind of old. But I'll watch it if I can find it.
- 4.

Man What website is that?

- *Woman* It's called Star Watcher. It has all kinds of news about famous people. Look at this picture.
- Man Oh, cool! That's Cameron Diaz. I love her. But who's that with her?
- Woman That's Nicole Richie, the fashion designer. Man Oh, yeah, I know her. But I didn't know they were
- friends. Woman Actually, they're more than just friends.
- Cameron married the musician Benji Madden, and Nicole married Joel Madden, Benji's brother. Man So they're sisters-in-law! I didn't know that. I
- need to follow celebrity news more often.

Go over answers with the class.

Answers

1. daughter 2. wife 3. aunt 4. sister-in-law

Audio script

- *Tina* So, what about your parents, Max? Where do they live?
- Max They live in California.
- Tina Oh, where in California?
- Max In Sausalito. It's a small city, but it's very nice.
- Tina Are they still working?

Max Oh, yes. My mother is teaching at a university in San Francisco, and my father has a bookstore.

Answers

They live in Sausalito, California. Max's mother teaches at a university in San Francisco, and his father has a bookstore.

B Pair work

• Explain the task. Ss work in pairs. Go around the class and check Ss' intonation.

Learning Objective: ask and answer questions using the present continuous

[CD 1, Track 42]

Simple present vs. present continuous

Usually

• Draw this chart on the board:

<u>Right now</u>

Tina's sister Tina's brother

- Focus Ss' attention on the Conversation on page 31. Ask: "What does Tina's sister do? What is she doing right now?" (Answers: She works for a medical aid organization. She's treating patients in Cameroon.) Complete the chart. Repeat the procedure for Tina's brother. (Answers: He's a writer. He's traveling in Thailand.)
- Elicit or explain the difference between the two tenses (simple present = habitual actions; present continuous = actions that are happening right now).
- Compare the formation of the two tenses: She works. (subject + verb)
 She is working. (subject + be + verb + -ing)

Present continuous questions and statements

• Focus Ss' attention on the Conversation on page 31. Ask: "Why can't Max meet Tina's family?" Elicit the answers, and write them on the board:

Tina's sister is not working in the U.S. right now. Tina's brother is traveling in Thailand.

 Focus Ss' attention on the Grammar Focus box. Elicit the rule for forming yes/no and Wh-questions in the present continuous: Be + subject + verb + -ing?

(Wh-question) + be + subject + verb + -ing?

- Ask Ss to underline the time expressions in the Grammar Focus box that show the action is temporary or current: *this year, now, these days.*
- Play the audio program.

6 DISCUSSION

Learning Objective: ask and answer questions about current activities using the present continuous

Group work

- Explain the task and go over the topics in the box. Explain any new vocabulary and elicit other possible discussion topics.
- Model the conversation with one or two Ss. Encourage Ss to add follow-up questions and introduce new topics.
- Give Ss a few minutes to prepare things to say about what they are doing these days.

Α

- Explain the task and model the first question.
- Ss complete the task individually. Encourage Ss to use contractions in statements. Review contractions as needed.
- Ss go over their answers in pairs. Then go over answers with the class.

Answers

- A: Hi, Brittany. What are you doing?
 B: Hey, Zach. I'm eating a sandwich at
 - O'Connor's.
 - A: Mmm! Is it good?
 - B: Yeah. It's delicious. Wait, they**'re bringing** my dessert now. It's chocolate cake with ice cream. Call you later! Bye!
- 2. A: So, Madison, how **are** you and your sister **doing** in college?
 - B: We're having a lot of fun, Mom!
 - A: Fun? OK, but **is** your sister **going** to class every morning?
 - B: Yeah, Mom. She**'s working** hard and I am, too. I'm serious!

B Pair work

- Explain the task. Elicit some examples of opening questions that use the present continuous.
- Ss complete the task in pairs. Encourage Ss to use contractions in statements. Go around the class and help as needed.
- Ss practice their dialogues in pairs.
- **Option:** Ss practice the conversations sitting back-to back or with their cell phones.

C Class work

- Pairs read their dialogue to the class.
- **Option:** Collect all of the written dialogues and distribute them randomly to new pairs. Each pair reads a new dialogue aloud.
- Ss complete the task in small groups. Go around the class and note any common errors. Then go over them with the class.

TIP

To help you decide if additional controlled grammar practice is necessary, watch the Ss' performance during the speaking activities.



See page T-119 for teaching notes.

End of Cycle 1

See the Supplementary Resources chart at the beginning of this unit for additional teaching materials and student activities related to this Cycle.

Cycle 2, Exercises 8–12

8 SNAPSHOT

Learning Objective: discuss facts about different countries

- Books closed. Write these statements on the board:
 - 1. In Argentina, 80% of the population lives in rural areas.
 - 2. In Russia, 99.7% of the population can read and write.
- Review percentages if needed. Ask Ss to guess if these facts are true or false. Then elicit their guesses.
- Books open. Tell Ss the answers. (Answers: 1. False (around 10% live in rural areas) 2. True) Ask: "Who was right? Do these facts surprise you? Why?"

9 CONVERSATION

Learning Objective: use quantifiers in a conversation about families

A [CD 1, Track 43]

- Ask the class: "How many brothers do you have? How many sisters?" Elicit answers.
- Draw this chart on the board:

Where from? Number of Typical? brothers/sisters?

- 1. Vicky
- 2. Luis
- Books closed. Set the scene. Luis and Vicky are talking about their families.
- Play the audio program. Ss listen for the answers. Ask Ss to complete the chart on the board if they know the answers. Play the audio program again as needed and ask Ss to add to or change the information in the chart. (Answers: 1. China, no brothers or sisters, yes 2. Peru, two brothers and four sisters, no)
- Books open. Play the audio program again. Ss look at the picture and read the conversation silently.
- Ss practice the conversation in pairs.
- For a new way to practice this conversation, try
- the **Disappearing Dialog** download it from the website.

- Go over the other facts about the countries. Explain any unfamiliar vocabulary. Then Ss mark each fact as *True* or *False*.
- Go over the answers with the class. Elicit a few examples of facts that surprised the Ss.
- Ss then discuss which facts surprised them and why in small groups. Ss discuss how they think their country compares to the facts in the quiz and then share other interesting facts they know.
- Have groups share their discussion with the class.

B [CD 1, Track 44]

- Ask: "Why does Luis like having a big family?" (Answer: Because he gets lots of birthday presents.)
- Read the focus question aloud. Ask Ss to make predictions and write them on the board.
- Play the audio program. Ss listen to find out if any prediction on the board is correct.

Audio script

LuisSo, do you like being an only child?VickyOf course. I get all my parents' attention.LuisYeah, I share my parents' attention with six
other people.VickyWell, you probably never feel lonely!LuisDo you ever feel lonely?VickySure. But it's OK. I have a lot of friends.

Answer

She gets all her parents' attention.

O GRAMMAR FOCUS

Learning Objective: use quantifiers to state facts

CD 1, Track 45]

- Explain that when people don't know the exact percentage of something, they use words like *most* or *some*. Point out the quantifiers in the Grammar Focus box.
- Explain that all these quantifiers come before plural nouns except one. Ask Ss which one does not. (Answer: no one)
- Play the audio program.
- Ask Ss to find two sentences with quantifiers in the Conversation on page 33. (Answers: a lot of families in China . . . , Many families . . .)
- Ask: "Who is from a big family? Raise your hand." Then elicit a statement about the class that starts with a quantifier (e.g., Most students in the class are from big families.). Ask more questions and elicit more statements with quantifiers (e.g., Are you single? Do you live at home? Are you an only child?).

A

• Explain the task. Model the first answer.

11 WRITING

Learning Objective: write an email describing one's family

A

- Ss read the example email silently.
- Elicit information Ss can include in a description of their family (e.g., names, ages, jobs, where they live). Write all ideas on the board.

- Ss rewrite the sentences individually. Point out that more than one quantifier may be possible. Then Ss go over their answers in pairs.
- Go over answers with the class.

Possible answers

- 1. In the U.S., most high school students go to college.
- 2. Few people in Brazil are age 65 or older.
- 3. In India, no one votes before the age of 18.
- 4. Some people in Sweden live alone.
- 5. In Canada, not many people speak French at home.

B Pair work

- Explain the task and elicit the first answer. Write it on the board.
- Ss complete the task in pairs. Go around the class and give help as needed. Then each pair joins another pair to compare answers.
- **Option:** Ss make statements about the true versions of the facts in the Snapshot on page 33 using quantifiers instead of percentages.
- For more practice with quantifiers, play *Tic-Tac-Toe* download it from the website.
- For a new way to prepare for this Writing, try **Mind Mapping** – download it from the website.
- Ss write emails about their family. Encourage them to use quantifiers.

B Group work

• Ss read each other's emails in small groups and ask each other for more information.

12 READING

Learning Objectives: make predictions; read an article for main ideas and details about families

• Books closed. Ask: "Does your family spend a lot of time together?" Elicit answers from Ss.

Α

- Books open. Read the title and go over the task.
- Explain that the first sentence of a paragraph usually gives you its main idea. This is called a "topic sentence."
- Ss read the topic sentences of the paragraphs. Ask: "Do families spend a lot of time together?" (Answer: Some families do, some families don't.)

В

- Go over the six questions. Then Ss read the article silently and answer the questions.
- Elicit or explain any new vocabulary.

Vocabulary

fresh air: air outside buildings that is clean
and cool
barbecue: cooking food over a fire outdoors
housework: work people do to take care of the
home, such as cleaning
make an effort: try to do something

- Ss compare their answers in groups. Go around the class and give help as needed.
- Go over answers with the class.

Answers

- 1. Billy
- 2. Carla
- 3. Jane
- 4. Nick
- 5. Billy 6. Nick

C Group work

- Read the four questions. Then Ss discuss the questions in small groups.
- Go over the answers with the class.

End of Cycle 2

See the Supplementary Resources chart at the beginning of this unit for additional teaching materials and student activities related to this Cycle.

Unit 6 Supplementary Resources Overview

	After the following SB exercises	You can use these materials in class	Your students can use these materials outside the classroom
	1 Snapshot		SS Unit 6 Vocabulary 1
	2 Word Power	TSS Unit 6 Vocabulary Worksheet	SS Unit 6 Vocabulary 2
			GAME Speak or Swim (Sports
			and exercise)
			GAME Name the Picture (Sports and exercise)
	3 Conversation		SS Unit 6 Speaking 1
Ш	4 Grammar Focus	TSS Unit 6 Listening Worksheet	SB Unit 6 Grammar plus, Focus 1
CYCLE			SS Unit 6 Grammar 1
ິ ບ			GAME Say the Word (Adverbs of
			frequency, questions with <i>how</i>)
	5 Pronunciation		
	6 Speaking		
	7 Listening		
	8 Discussion	TSS Unit 6 Extra Worksheet	
	9 Writing	TSS Unit 6 Writing Worksheet	WB Unit 6 exercises 1–6
	10 Conversation		SS Unit 6 Speaking 2
	11 Grammar Focus	TSS Unit 6 Grammar Worksheet	SB Unit 6 Grammar plus, Focus 2
			SS Unit 6 Grammar 2–3
2			GAME Sentence Runner (Questions with <i>do</i> and <i>how</i>)
CYCLE	12 Listening		
Շ	13 Interchange 6		
	14 Reading	TSS Unit 6 Project Worksheet	SS Unit 6 Reading 1–2
		VID Unit 6	SS Unit 6 Listening 1–3
		VRB Unit 6	SS Unit 6 Video 1–3
			WB Unit 6 exercises 7–11

With or instead of the following SB section	You can also use these materials for assessment
Units 5–6 Progress Check	ASSESSMENT PROGRAM Units 5–6 Oral Quiz
	ASSESSMENT PROGRAM Units 5–6 Written Quiz
<u>-</u>	

Key GAME: Online Game VID: Video DVD

SB: Student's BookVRB: Video Resource Book

SS: Online Self-studyWB: Online Workbook/Workbook

TSS: Teacher Support Site

My Plan for Unit 6

Use the space below to customize a plan that fits your needs.

With the following SB exercises	l am using these materials in class	My students are using these materials outside the classroom
With or instead of the following SB section	l am using these materials for assessment	

How often do you run?

Cycle 1, Exercises 1-9

SNAPSHOT

Learning Objective: identify and discuss common sports and fitness activities

• Books closed. Introduce the topics of sports and fitness. Ss brainstorm sports and fitness activities. Write Ss' ideas in two columns on the board:

ties

<u>Sports</u>	<u>Fitness activiti</u>
football	walking
paseball	jogging
pasketball	weight training

TIP

To make new vocabulary easy for your Ss to copy, make a vocabulary list on one side of the board. Add new words to the list throughout the class.

- Ask Ss to guess the sports and fitness activities people from the U.S. like best.
- Books open. Ss look at the Snapshot. Tell Ss the answers. (Answers: football, walking) Ask: "Who guessed right?"

2 WORD POWER

Learning Objective: describe sports and fitness activities using collocations with *do*, *go*, and *play*

Α

- Go over the activities in the chart. In pairs, Ss match the activities to the pictures. Elicit or explain any unfamiliar vocabulary. *Martial arts* are traditional methods of fighting and self-defense, and include karate, judo, and taekwondo. *Pilates* is a fitness activity done on a machine or a mat that strengthens the body's core.
- Explain and model the task. Ask: "What age groups like bike riding?" Point out that there is no single correct answer.
- While Ss complete the task individually, write this conversation on the board:
 - A: What age groups like (bike riding)?
 - B: I think it's popular with (young adults).
 - A: I agree OR I don't really agree. I think it's popular with (children).
- Model the conversation with one or two Ss. Then Ss use the model conversation to compare answers in pairs.

In Unit 6, students discuss sports and exercise habits, and ask and answer questions about frequency of free-time activities. By the end of Cycle 1, students will be able to discuss sports and exercise habits. By the end of Cycle 2, students will be able to ask and answer questions about frequency of free-time activities.

• Elicit or explain any new vocabulary. Help Ss with the pronunciation of difficult words (e.g., *weight*, *treadmill*). If needed, explain that American football is different from international football. Players use their hands, throw and run with the ball, and wear safety equipment. In the U.S., international football is called *soccer*.

Vocabulary

ice hockey: a game played on ice between two teams who use a curved stick to try to get a puck into the other team's goal treadmill: a machine for walking or running bowling: a game where you roll a heavy ball down a long wooden lane to try to knock down ten wooden "pins" that are arranged in a triangle weight training: lifting weights to become stronger

- Go over the discussion questions and tasks.
- Ss complete the tasks individually. Go around the class and give help as needed. Then elicit Ss' answers.

B Pair work

- Present the rules for these collocations: go + activities ending in -ing, except weight training play + games, such as sports played with a ball do + fitness activities and individual exercises
- Ss complete the task in pairs. To check answers, write the verbs *do*, *go*, and play on the board. Ask different Ss to write the answers. Give help as needed.

Answers		
do	go	play
do martial arts	go bike riding	play golf
do Pilates	go jogging	play soccer
do yoga	go swimming	play volleyball

- **Option:** Ss circle the activities and sports they enjoy. Then they compare with a partner.
- For more practice with sports and exercise
- vocabulary, play Sculptures download it from the website.

Learning Objective: use adverbs of frequency in a conversation about exercise

A [CD 2, Track 1]

- Use the pictures to set the scene. Ask: "Where are Riley and Aaron? What are they doing? What do you think they like to do in their free time?"
- Books closed. Write these sentences on the board:
 - 1. Riley does yoga often.
 - 2. Aaron exercises every day.

Ask: "Are these sentences true or false?" Play the audio program and elicit the answers. (Answers:

- 1. false 2. false) Elicit the correct answers. (Answers:
- 1. Riley runs on the treadmill/lifts weights often.
- 2. Aaron hardly ever exercises.)
- Elicit or explain any new vocabulary.

Vocabulary

Seriously?: Really? **couch potato:** a person who watches a lot of TV and is not very active

4 GRAMMAR FOCUS

Learning Objective: ask and answer questions about how frequently one engages in various free-time activities

CD 2, Track 3] [CD 2, Track 3]

Adverbs of frequency

• Write these sentences on the board:

I ______ exercise.

- I_____just watch TV.
- Ask Ss to find the missing words in the Conversation in Exercise 3 and write them on the board. (Answers: hardly ever, usually) Explain that these are adverbs of frequency. Point out that they go before most verbs. Focus Ss' attention on the second column of the Grammar Focus box.
- On the board, write: I'm always late. Point out that adverbs of frequency go after the verb be.
- Point out the third column. Explain that the percentages show how often something happens.
- Now focus Ss' attention on the first column. Ask: "Where do these adverbs go?" (Answer: at the end of a statement or question)
- Play the audio program.

- Books open. Play the audio program again. Ss listen and read silently. Ask: "Are you more like Riley or Aaron?" Elicit Ss' answers.
- Ss practice the conversation in pairs.
- For a new way to practice this conversation, try the
- Moving Dialog download it from the website.

🜔 B [CD 2, Track 2]

- Read the focus question aloud. Ask Ss to make guesses. Write their ideas on the board.
- Play the audio program. Then elicit the answer.

Audio script

- Aaron What else do you like to do, Riley?
- *Riley* Well, I like to play the drums a lot. I play every day. It drives my mom crazy!
- Aaron Hey, I play the guitar!
- *Riley* Well, listen, we could start our own band! Why don't we play after class today?
- Aaron Cool!

Answer

She plays the drums.

- Α
- Explain the task. Model the first example. Ss complete the task individually.
- Check the answers with the class. Then Ss practice the conversations in pairs.

Answers

- A: Do you ever play sports?
 B: Sure. I play soccer twice a week.
- 2. A: What do you **usually** do on Saturday
- mornings? B: Nothing much. I **almost always** sleep until noon.
- A: Do you often lift weights at the gym?
 B: No, I hardly ever lift weights.
- 4. A: Do you always exercise on Sundays?
 B: No, I never exercise on Sundays.
- 5. A: What do you **usually** do after class?
- B: I go out with my classmates **about three times a week**.
- 6. A: Do you often go to the movies?B: Yes, I go to the movies once a week.
- 7. A: Do you **ever** go bike riding?
- B: No, I **hardly ever** ride a bike.
- 8. A: Do you **sometimes** walk to school?
- B: Sure. I walk to school **five days a week**.

B Pair work

- Explain the task. Ss ask and answer the questions in part A in pairs, using their own information.
- For more practice with adverbs of frequency, play **Tic-Tac-Toe** – download it from the website. Write different adverbs of frequency in the nine boxes.

PRONUNCIATION

Learning Objective: sound more natural when using direct address

CD 2, Track 4]

• Play the audio program. Use gestures to demonstrate falling intonation. Elicit or explain that direct address statements end with falling intonation.

6 SPEAKING

Learning Objective: ask and answer questions about how frequently one exercises

A Group work

- Focus Ss' attention on the directions. Explain that a poll has two parts. First everyone answers the same questions. Then you compare and summarize the answers.
- In small groups, Ss take turns asking each other questions. One S takes notes. Go around the class and give help as needed.

7 LISTENING

Learning Objective: listen for key words and specific information in a conversation about exercise

A [CD 2, Track 5]

- Set the scene. Three people are talking about their favorite evening activities. Have Ss brainstorm things people do in the evening.
- Explain the task. Ss listen only for favorite activities and complete the first column in the chart. Write the chart on the board.
- Play the audio program. Ss complete the task individually and compare their answers in pairs. Ask different Ss to write the answers on the board.
- Explain the task. Ss listen only for how often Joseph, Victoria, and Carlos do the activities. Ss complete the second column.
- Play the audio program again. Ss complete the task individually and compare their answers in pairs. Ask different Ss to write the answers on the board.

TIP

If Ss have difficulty understanding the audio program, try to find out where they have difficulty. Replay that part of the program and ask what they hear.

Audio script

Victoria	So, what do you usually do in the
	evening, Joseph?
Joseph	Well, I exercise a lot. I like to go
	swimming after work.

• Play the audio program again. Ss repeat the statements individually.

B Pair work

- Explain the task and model it by writing an example statement.
- Ss write four statements in pairs. Then they practice them. Go around the class and check Ss' intonation.

B Group work

• Ss add up their points and compare the results of their poll to see who got at least six points. Then one S in each group reports the information to the class.

C Class work

- Explain the task. Model the example. Give groups a few minutes to decide who to tell about. One S in each group reports on another person from their group.
- Victoria Oh yeah? How often do you go swimming? Joseph I swim twice a week - on Tuesdays and Thursdays. Victoria Well, you are in great shape. Joseph Thanks! Carlos You're in great shape, too, Victoria. Victoria Oh, thanks, Carlos. I usually exercise in the evenings. I love it! My friends and I take a yoga class at a gym downtown. Joseph How often do you go? Victoria Three times a week. And what about you, Carlos? Do you ever go to the gym in the evenings? Carlos Actually, I don't exercise very much. I play tennis about twice a month, but I'm not very good.

Answers			
Joseph Victoria Carlos	Activity swimming yoga tennis	How often? twice a week three times a week twice a month	

B [CD 2, Track 6]

• Play the audio program again. Ss listen to find out who is most similar to them. Then they discuss their answers in pairs or small groups.

DISCUSSION

Learning Objective: discuss Olympic sports and athletes

Group work

- Focus Ss' attention on the picture. Ask: "What are the Olympics?" Elicit or explain that the Olympics are a series of sports contests that take place every four years in winter and in summer. See if Ss can name when and where any of the recent Olympics have taken place (e.g., Winter: 2014 Sochi, Russia; 2010 Vancouver, Canada; 2006, Turin, Italy; Summer: 2016 Rio de Janeiro, Brazil; 2012 London, U.K.; 2008 Beijing, China)
- Explain that you want Ss to discuss the questions for ten minutes. Point out that it's important to speak fluently, so it's OK to make errors.
- Ss take turns asking and answering the questions in small groups. Go around the class and ask follow-up questions.
- **Option:** If the groups want to discuss the questions in more depth, allow them to look up answers to the questions and additional information on their smartphones.

9 WRITING

Learning Objective: write about weekly activities

Α

- Explain the task. Point out that Ss can write about any weekly activities, not just sports. Ss read the example paragraph silently.
- Ss make notes about their weekly activities individually.
- Ss write a paragraph based on their notes. Remind Ss to include their favorite activity, but not to reveal which one it is.

For a new way to teach this Writing, try **Pass the Paper** – download it from the website.

B Group work

• Explain the task and read the example question. In small groups, Ss read their own descriptions and group members guess which activity is the writer's favorite.

End of Cycle 1

See the Supplementary Resources chart at the beginning of this unit for additional teaching materials and student activities related to this Cycle.

Cycle 2, Exercises 10-14

Learning Objective: ask and answer questions with *how* in a conversation about exercise

A [CD 2, Track 7]

- Ss cover the text and look at the picture. Elicit ideas and vocabulary.
- Write this focus question on the board: Do Steph and Mick usually play tennis together?
- Then play the audio program and elicit the answer. (Answer: no)
- Write these focus questions on the board:
 - 1. How often does Mick play tennis?
 - 2. How well does Mick play tennis?
 - 3. How good is Steph at tennis?
- Play the audio program again and elicit the answers. (Answers: 1. three times a week 2. pretty well 3. not very good)
- **Option:** Have Ss close their eyes as they listen to the audio program.

• Ss read the conversation silently. Then they practice the conversation in pairs.

🜔 B [CD 2, Track 8]

• Read the focus question and ask Ss to guess who wins. Then play the audio program. Ss listen to find the answer.

Audio script

Steph Good game, Mick.

- *Mick* Thanks. You, too. And congratulations on the win. You play pretty well.
- Steph Oh, no, not really.
- Mick How often do you play?
- Steph Once or twice a year. I'm just lucky today, I guess. Want to play another game?
- *Mick* Um . . . sure. Just let me take a five-minute break.

Answer

Steph is the winner.

11 GRAMMAR FOCUS

Learning Objective: ask and answer questions with how

[CD 2, Track 9]

Questions with how

• Books closed. Write these questions and answers on the board in two columns:

ABHow often do you work out?Pretty well.How long do you spend at
the gym?Twice a week.Not so good.Not so good.How well do you play tennis?Two hours a week.How good are you at sports?Two hours a week.

- Ss match the questions in A with the answers in B.
- Books open. Ss check their answers in the Grammar Focus box.
- Focus Ss' attention on the first column of the Grammar Focus box. Elicit or explain the difference between how often and how long (how often = with what frequency, how long = in how much time).
- Focus Ss' attention on the second column. Ask: "How are how well and how good different?" (They have the same meaning, but good is an adjective and well is an adverb. Use how good with be and how well with other verbs.)

12 LISTENING

Learning Objective: listen for details in a conversation about exercise

CD 2, Track 10]

- Books closed. Set the scene. Four friends (Rachel, Nicholas, Zack, and Jennifer) are talking about sports and exercise.
- Play the audio program.
- Books open. Focus Ss' attention on the pictures and read the captions aloud. Ask: "What do you think each type of person is like?"
- Play the audio program again. Have Ss identify the four people.
- Go over answers with the class.

Audio script

RachelHow good are you at sports, Nicholas?NicholasAre you kidding? I'm terrible! But I
love to watch sports. I go to basketball
games all the time. I really love college
basketball. I like to read sports news,
too. I check a few websites every day.RachelAwesome!



See page T-120 for teaching notes.

Short answers

- Point out that answering in complete sentences sounds unnatural. Therefore, people use short answers.
- Play the audio program.

A

- Explain the task. Ss work individually to complete the questions. Check Ss' work as they finish. Ask Ss with correct questions to write them on the board.
- Ss check answers against the board. Then they practice the conversations in pairs.

Answers

- 1. A: How good are you at sports?
- 2. A: How long do you spend online?
- 3. A: How often do you go to the beach?
- 4. A: How well can you swim?

B Group work

• Explain the task. Ss take turns asking and answering the questions in small groups. Tell Ss to ask follow-up questions using how often, how long, how well, and how good.

Zack Rachel	Do you like sports, Rachel? Oh, yeah. I like to exercise. But I don't watch sports very much, and I never follow sports news.
Zack	How much time do you spend exercising?
Rachel	Well, I guess I exercise about two or three hours a day. I do aerobics at home three times a week, and the other days I go swimming. Oh, and sometimes I ride my bike.
Zack	That's great, Rachel. Hey, Jennifer, you're in great shape, too!
Jennifer Rachel Jennifer	Thanks. I go to the gym six days a week. Six days a week? Wow!
Nicholas Zack	

Answers

1. Zack 2. Rachel 3. Nicholas 4. Jennifer

READING

Learning Objective: skim and make inferences about items in a health and fitness quiz

Α

- Read the title. Ask: "What is this? How is it different from a quiz in class?" Elicit ideas.
- Tell Ss to look over the quiz. Ask: "Where can you find this kind of quiz? What is the quiz about?" (Answers: in a magazine or newspaper; health and fitness)
- Go over the task. Then Ss skim the questions in the quiz. Ask Ss to write down the score they think they're going to get.

В

- Explain the task. Read the first question and ask Ss to choose the answer that is true for them.
- Ss read the quiz individually and mark their answers.
- **Option:** Ss work in pairs and take turns asking each other the questions. They complete the quiz for each other.
- Go around the class and elicit or explain any new vocabulary.

Vocabulary

servings: portions of food junk food: food that is not good for you

- Ss add up their points. Then they read the Rate vourself! section.
- Ask: "Are the points the same as you guessed? More than you guessed? Fewer than you guessed? Do you agree with your score? Why or why not?"
- **Option:** Ss give the guiz to friends or family members for homework. Then they share the results in class.

C Group work

- Ss compare their scores in small groups. Ask Ss to list five things they can do to improve their health and fitness. Point out that they can use ideas from the quiz.
- Each group joins another group and shares ideas. Then elicit ideas from the groups.

End of Cycle 2

See the Supplementary Resources chart at the beginning of this unit for additional teaching materials and student activities related to this Cycle and for assessment tools.

SELF-ASSESSMENT

Learning Objectives: reflect on one's learning; identify areas that need improvement

- Ask: "What did you learn in Units 5 and 6?" Elicit Ss' answers.

Learning Objective: demonstrate one's ability to listen and infer what people are doing

CD 2, Track 11]

- Explain the task. Ss will hear four sounds of people doing different things. Ss guess what the person is doing and write sentences using the present continuous.
- Model the task. Ask Ss to close their eyes. Then do something that makes a distinctive sound (e.g., write on the board, sharpen your pencil). Ask: "What am I doing?" Ss answer in the present continuous (e.g., You're writing on the board.).
- Play the audio program once or twice. Ss listen and complete the chart. Help with vocabulary as needed.

2 SPEAKING

Learning Objective: demonstrate one's ability to ask and answer questions about present activities

Group work

• Explain the task. Ss work in small groups. One S chooses a person in the room. The other Ss take turns asking present continuous yes/no questions until they guess the person's identity. The S who guesses correctly has the next turn.

- Ss move on to the Progress check exercises. You can have Ss complete them in class or for homework, using one of these techniques:
 - 1. Ask Ss to complete all the exercises.
 - 2. Ask Ss: "What do you need to practice?" Then assign exercises based on their answers.
 - 3. Ask Ss to choose and complete exercises based on their Self-assessment.

Answers

- 1. Someone is using/running on a treadmill.
- 2. Someone is weight training/lifting weights.
- 3. Someone is bowling.
- 4. Someone is playing a computer game.

B Pair work

- Explain the task. Model the example conversation with a S. Elicit different ways of agreeing and disagreeing.
- Ss compare answers in pairs. Go around the class and check Ss' use of the present continuous.

- Model the example conversation. Take the role of Student A and ask other Ss to take the roles of Students B, C, D, and E.
- Ss play the game in small groups.

3 SPEAKING

Learning Objective: demonstrate one's ability to ask and answer questions about oneself, one's routines, and one's family

A Group work

- Explain the task and read the instructions aloud.
- Ss read the questions in small groups. Then, as a group, they add two more yes/no questions about family life. Encourage Ss to use both the simple present and the present continuous.
- Explain the task. Ss take turns asking and answering the questions. They write the number of *yes* and *no* answers in the correct columns. Remind Ss to include their own answers.

4 DISCUSSION

Learning Objective: demonstrate one's ability to ask and answer questions about free-time activities, routines, and abilities

Group work

WHAT'S NEXT?

Learning Objective: become more involved in one's learning

• Focus Ss' attention on the Self-assessment again. Ask: "How well can you do these things now?" • **Option:** Ss think of their own questions beginning with *Do you ever* . . . ?

• Explain the task. For each question, Ss add up the number of yes/no responses in their group. Then they write a sentence to describe the group's

• Option: Complete the activity as a class.

responses using determiners (e.g., most, some,

• Ss complete the task in groups. Then they read their

B Group work

a few, all).

sentences to the class.

- Ask three Ss to read the example conversation. Elicit other possible follow-up questions.
- Ss complete the task. Go around the class and check for use of follow-up questions.

- Ask Ss to underline one thing they need to review. Ask: "What did you underline? How can you review it?"
- If needed, plan additional activities or reviews based on Ss' answers.

Unit 7 Supplementary Resources Overview

	After the following SB exercises	You can use these materials in class	Your students can use these materials outside the classroom
	1 Snapshot		SS Unit 7 Vocabulary 1
	2 Conversation		SS Unit 7 Speaking 1
	3 Grammar Focus		SB Unit 7 Grammar plus, Focus 1
			SS Unit 7 Grammar 1–2
~			GAME Speak or Swim (Simple past)
븱			GAME Word Keys (Simple past)
CYCLE 1	4 Pronunciation		
	5 Word Power	TSS Unit 7 Vocabulary Worksheet	SS Unit 7 Vocabulary 2
	6 Discussion		
	7 Listening		
	8 Interchange 7		WB Unit 7 exercises 1–6
	9 Conversation		SS Unit 7 Speaking 2
	10 Grammar Focus	TSS Unit 7 Grammar Worksheet	SB Unit 7 Grammar plus, Focus 2
		TSS Unit 7 Listening Worksheet	SS Unit 7 Grammar 3
		TSS Unit 7 Extra Worksheet	GAME Sentence Runner (Past of <i>be</i>)
2	11 Discussion		GAME Sentence Stacker (Simple past and
			descriptions of vacations)
CYCLE	12 Writing	TSS Unit 7 Writing Worksheet	
	13 Listening		
	14 Reading	TSS Unit 7 Project Worksheet	SS Unit 7 Reading 1–2
		VID Unit 7	SS Unit 7 Listening 1–2
		VRB Unit 7	SS Unit 7 Video 1–3
			WB Unit 7 exercises 7–11

Key GAME: Online Game VID: Video DVD SB: Student's BookVRB: Video Resource Book

SS: Online Self-study **WB:** Online Workbook/Workbook

TSS: Teacher Support Site

Unit 7 Supplementary Resources Overview Interchange Teacher's Edition 1 © Cambridge University Press 2017 Photocopiable

My Plan for Unit 7

Use the space below to customize a plan that fits your needs.

With the following SB exercises	l am using these materials in class	My students are using these materials outside the classroom
With or instead of the following SB section	l am using these materials for assessment	

We went dancing!

Cycle 1, Exercises 1-8

In Unit 7, students describe past daily and free-time activities, and describe past vacations. By the end of Cycle 1, students will be able to discuss daily and free-time activities using the simple past with regular and irregular verbs. By the end of Cycle 2, students will be able to discuss vacations using the past tense of *be*.

SNAPSHOT

Learning Objective: discuss free-time activities

- Books closed. Ask: "What do you do in your free time?" Help with vocabulary as needed. Write Ss' responses on the board.
- **Option:** Ask Ss to guess eight free-time activities. Later, Ss compare their ideas with the Snapshot.
- Books open. Ask different Ss to read the leisure activities aloud. Elicit or explain any new vocabulary.
- Ask: "Do you think these are popular free-time activities? Why or why not?" Elicit Ss' answers.

2 CONVERSATION

Learning Objective: use the simple past in a conversation about past events

A [CD 2, Track 12]

- Set the scene. Neil and Cara are talking about their weekends. Ask Ss to use the pictures to predict what each person did. Elicit or explain vocabulary in the pictures.
- **Option:** Ss list all the words they can see in the pictures. Find out who has the most words.
- Books closed. Write these focus questions on the board:
 - 1. What did Cara do on Saturday?
 - 2. What did Neil do?
- Play the audio program. Ss listen for the answers. Then elicit the answers. (Answers: 1. She had pizza and then went dancing with some friends.
 2. He stayed home all weekend and studied for the Spanish test.)
- Books open. Play the audio program again. Ss listen and read silently.
- Ss practice the conversation in pairs. Go around the class and give help as needed.
- For a new way to practice this conversation, try
- the Disappearing Dialog download it from the website.

- Read and explain the four tasks. Point out that, for the third task, Ss should list the activities starting with their favorite. For the last task, Ss should list the activities they don't like.
- Ss complete the tasks individually. Go around the class and give help as needed.
- Elicit Ss' responses.
- **Option:** Use Ss' responses to make a list of the top five activities for the class.
- For a new way to practice the Snapshot vocabulary,
- try **Vocabulary Steps** download it from the website.

B [CD 2, Track 13]

- Read the focus question aloud. Ask Ss to guess. Write some of their ideas on the board.
- Play the audio program. Ss work individually. Then go over the answer with the class.

Audio script

	So, Cara, what did you do on Sunday?
Cara	I stayed home in the morning. I just
	watched TV and read.
Neil	How about in the afternoon?
Cara	Oh, I worked. I have a part-time job at the
	university bookstore.
Neil	l didn't know you had a job.
Cara	Yeah, I'm a cashier there. I work every
	Sunday from 1:00 to 6:00.

Answer

She works on Sunday afternoons.

For more practice talking about last weekend's activities, play the **Chain Game** – download it from the website.

TIP

To help Ss who are weak at listening, write the answers on the board. That way, they can see the answers.

GRAMMAR FOCUS

Learning Objectives: ask and answer simple past questions; use simple past regular and irregular verbs

[CD 2, Track 14]

Simple past questions with did

• Focus Ss' attention on the Conversation on page 44. Ask Ss to find three questions with *did*. Then write them on the board. (Answers: What did you do last weekend? Did you go to the Treadmill? Did you go anywhere?)

TIP

Use a different color for target features (e.g., did + verb). This helps Ss visualize the grammar pattern.

- Point out the questions in the Grammar Focus box. Elicit the rules for forming yes/no and Wh-questions in the simple past: Did + subject + verb?
 - Wh-question + did + subject + verb?
- Elicit more examples and write them on the board.
- Play the audio program. Have Ss repeat the questions and responses.

Regular and irregular verbs

• Point out the regular and irregular verbs to the right of part A. Then draw this chart on the board:

<u>Regular verbs</u>	<u>Irregular verbs</u>
work – worked	do – did
invite – invited	drive – drove

- Focus Ss' attention on the Conversation on page 44 again. Ask Ss to find the simple past forms of stay and study. (Answers: stayed, studied) Ask a S to write them on the board in the *Regular* column. Then ask Ss to find and circle the simple past of go and forget. (Answers: went, forgot) Ask a different S to write them in the Irregular column.
- Have Ss turn to the appendix at the back of the book. Tell them to use this list as needed.
- Option: Ask Ss to look for patterns in the list of irregular verbs (e.g., $i \rightarrow a$: sit \rightarrow sat, swim \rightarrow swam, drink \rightarrow drank).

PRONUNCIATION

Learning Objective: use the reduction of did vou to sound more natural when asking past-tense questions

A [CD 2, Track 15]

- Play the audio program. Ss listen for the reduction of did you.
- Play the audio program again. Ss practice saying the questions with reductions.

TIP

Some Ss like to repeat things aloud. Others prefer to mouth words or sentences silently. Help Ss find learning styles they prefer.

Α

- Explain the task. Model the first conversation with a strong S. Then model it with a different S.
- Ss complete the task individually. Go over answers with the class.

Answers

- 1. A: **Did** you **stay** home on Sunday? B: No, I **called** my friend Anna. We **drove** to a nice little restaurant for lunch.
- 2. A: How **did** you **spend** your last birthday? B: I had a party. Everyone enjoyed it, but the neighbors next door **didn't like** the noise.
- 3. A: What **did** you **do** last night?
- B: I saw a sci-fi movie at the Cineplex. I loved it! Amazing special effects!
- 4. A: Did you do anything special over the weekend?
 - B: Yes, I did. I went shopping. Unfortunately, I spent all my money. Now I'm broke!
- 5. A: **Did** you **go** out on Friday night? B: No, I didn't. I invited friends over, and I cooked spaghetti for them.
- Ss practice the conversations in pairs.

B Pair work

- Explain the task. Then model it by asking different Ss to ask you the questions in part A. Give your own responses.
- Point out that Ss can avoid answering a question by saying I'd rather not say. They can also make up answers.
- Ss complete the task in pairs.
- For more practice with regular and irregular verbs, 🔢 play **Bingo** – download it from the website.
- Tell different Ss to ask the questions. Check their use of reduced forms.

B Pair work

• Explain and model the task. Ss complete the task in pairs. Go around the class and check Ss' use of reductions.

WORD POWER

Learning Objective: discuss daily chores and activities using *do*, *go*, *have*, *make*, and *take*

A Pair work

- Copy the chart onto the board. Explain the task.
- Ss complete the task in pairs. Go around the class and give help with new vocabulary.
- Option: Allow Ss to use dictionaries.
- Ask different Ss to write their answers on the board. Give help with any collocations they don't know.

6 DISCUSSION

Learning Objective: discuss past activities and ask follow-up questions

Group work

- Model the example discussion with three Ss.
- Point out that a good listener shows interest in a conversation by asking follow-up questions.

Learning Objective: listen for details about past activities

CD 2, Track 16]

- Set the scene. Explain that Andrew is telling Elizabeth what he did, but things didn't go according to plan.
- Explain the task. Play the audio program and Ss complete the chart.
- Ss compare answers in pairs. Then go over answers with the class.

Audio script

Elizabeth So, did you have a good holiday yesterday?

Andrew Yes. It was nice to have the day off. *Elizabeth* Did you go to the gym?

- Andrew No, I couldn't. It was closed. They were repairing the machines. Instead, a friend and I played soccer.
- *Elizabeth* That's nice. At least you were able to get some exercise. Did you do anything else interesting?
- Andrew Well, I wanted to see the new Matt Damon movie. I went to the movie theater, and it wasn't playing.
- Elizabeth I hate when that happens.
- Andrew I know. So, I went back to my house and watched TV for a while.
- *Elizabeth* Did you do anything fun in the evening?

Answers

do	my homework	chores	the laundry
go	online	dancing	shopping
	a party	a lot of fun	a good time
	a phone call		a video
take	a day off	a bike ride	a trip

B Group work

- Explain the task. Model the conversation with two Ss. Then Ss complete the task and compare with a partner.
- Ss complete the activity in groups. Remind Ss to use reduced forms of *did you*.
- **Option:** The Ss get one point for each follow-up question they ask. The Ss with the most points in each group win.

Andrew I had tickets for last night's baseball game, but it was canceled because of the rain. So, I went to my parents' house and spent the evening with them instead. My mother baked an awesome chocolate cake.

Elizabeth Oh, I love chocolate cake.

Andrew I know. That's why I brought you a piece. Here, enjoy!

Elizabeth Thanks, Andrew!

Answers

Andrew played soccer, watched TV, and spent time with family.

B [CD 2, Track 17]

- Explain the task. Read the questions aloud.
- Play the audio program.
- Go over the answers with the class.

Answers

Activities Andrew didn't do:

Reason: It was closed.
Reason: The movie wasn't
playing.
Reason: The game was
canceled because of the rain.

. .

8 INTERCHANGE 7

See page T-121 for teaching notes.

End of Cycle 1

Cycle 2, Exercises 9-14

Learning Objective: use the simple past of *be* in a conversation about vacations

A [CD 2, Track 18]

- Books closed. Set the scene. Leah and Cody are talking about Cody's vacation. Write these focus questions on the board:
 - 1. Did Cody enjoy his vacation?
 - 2. Where did he go?
 - 3. How long was he there?
- Play the audio program. Elicit Ss' answers to the focus questions. (Answers: 1. yes 2. California 3. about a week) Go over any expressions Ss don't understand.
- Books open. Play the audio program again. Ss listen and read the conversation silently.
- Ss practice the conversation in pairs.

10 GRAMMAR FOCUS

Learning Objective: use the past of *be* in questions and short answers

[CD 2, Track 20]

Past of be questions

- Write these questions from the Conversation in Exercise 9 on the board, with *was* or *were* underlined:
 - 1. Was the weather OK?
 - 2. What was the best thing about the trip?
 - 3. How was your vacation?
 - 4. How long were you there?
- Focus Ss' attention on the underlined words on the board and elicit the rules for yes/no and Whquestions: *Was/Were* + subject + verb?
 - Wh-question + was/were + subject + verb?

Was/Were and contractions

• Elicit when to use *was* and *were*. Focus Ss' attention on the Grammar Focus box if they aren't sure.

See the Supplementary Resources chart at the beginning of this unit for additional teaching materials and student activities related to this Cycle.

B [CD 2, Track 19]

- Ask Ss to predict what happened. Write their ideas on the board.
- Play the audio program. Ss listen to find out if any prediction was correct.

Audio script

- Leah So, tell me! What happened?
- Cody Well, like I said, I went surfing every day. One day, I entered a contest and I won. I got first prize!
- Leah Wow! Congratulations!
- Cody But that's not all. Someone made a video of me surfing and posted it online. Do you want to see it?
- Leah Sure!

Answers

Cody went surfing. He won a contest. Someone made a video of him surfing and posted it online.

- Use the audio program to present the questions, short answers, and contractions.
- Explain the task. Model the first conversation with a S.
- Ss complete the task individually. Then Ss practice the conversations in pairs.

Answers

- A: Were you in New York last weekend?
 B: No, I wasn't. I was in Chicago.
 - A: How **was** it?
 - B: It **was** great! But it **was** cold and windy as usual.
- 2. A: How long were your parents in Chile?B: They were there for two weeks.
 - A: Were they in Santiago the whole time?
 - B: No, they **weren't**. They also went to Valparaiso.
- 3. A: Were you away last week?
 - B: Yes, I **was** in Madrid.
 - A: Really? How long **were** you there?
 - B: For almost a week. I was there on business.

Learning Objective: discuss past vacations and retell a story using the simple past

A Group work

- Books closed. Ss work in small groups. Assign different groups the topics *transportation, weather,* and *food.* Groups brainstorm words related to the topics.
- Ask a S from each group to write their words on the board. For example:

<u>Transportation</u>	<u>Weather</u>	Food
car, bus	rainy, sunny	good, bad

• Books open. Explain the task and read the example questions. Ask Ss to think of more questions related to vacations. Write their questions on the board.

12 WRITING

Learning Objective: write a post about a past vacation

Α

• Ss read the blog post silently. Elicit or explain any new vocabulary. *Snorkeling* is swimming while using a curved pipe called a *snorkel* to breathe. *Ceramic* means made from clay.

B Pair Work

• Explain the task. Tell Ss to use the questions in Exercise 11 for ideas about the topic.

13 LISTENING

Learning Objective: listen for main ideas and details about vacations discussed using the simple past of be

A [CD 2, Track 21]

- Set the scene. Two friends, Daniel and Amanda, are talking about their vacations.
- Play the audio program. Ask Ss to listen to find out if they enjoyed their vacations. They check *yes* or *no* in the chart.

Audio script

- Amanda Daniel! Hi! Welcome back. You were away last week, right? Daniel Yeah, I was on vacation.
- Amanda Where did you go?
- Daniel I went to San Francisco.
- Amanda Nice! How was it?
- Daniel Oh, I loved it! It's a really pretty city.
- Amanda So . . . why San Francisco?
- Daniel Oh, my sister lives there. I stayed with her. I went sightseeing, and she loves to shop, so we went shopping every day. Look, I got this sweater.
- Amanda Nice! I didn't go anywhere on my last vacation. I didn't have enough money to go anywhere.

- Model the task by describing a vacation you took.
- Ss take turns talking about their vacations in small groups. Go around the class and note any errors.
- Write any errors you noted on the board. Ss try to correct them as a class.

TIP

It's best not to interrupt Ss during a discussion or fluency activity. Instead, listen and note any errors you hear. Go over the most common ones after the activity.

B Class activity

- Ss in each group vote for the most interesting vacation. Then one S from each group tells the class about it. Encourage other Ss to ask questions.
- Ss write blog posts individually. Go around the class and check Ss' work.
- Ss exchange posts with a partner. Partners read each other's posts and ask questions about each other's vacations.
- **Option:** Ss find vacation posts from social media or travel websites and share them with the class.
- For a new way to teach this Writing, try **Pass the**
- **Paper** download it from the website.

Daniel Oh, that's too bad.

Amanda Oh, not really. I actually enjoyed my vacation a lot. A friend from college stayed with me for a week. We just talked and watched a lot of old movies.

Daniel That sounds fun, too.

Answers

Daniel: Yes Amanda: Yes

🜔 B [CD 2, Track 22]

- Play the audio program again. Ss complete the chart with information about Daniel's and Amanda's vacations. Pause the audio for Ss to write as needed.
- Go over answers with the class.

Answers

Daniel's vacation

Place: San Francisco Who with: sister Activities: went sightseeing, went shopping

Amanda's vacation

Place: home Who with: a friend from college Activities: talked, watched movies

14 READING

Learning Objective: read for main ideas and details in online posts about past vacations

• **Option:** Ask Ss to bring in recent vacation photos. In pairs or small groups, Ss talk about the places.

Α

- Ask Ss to cover the writing of the online posts and look at the pictures. Ask: "Where did each person go on his or her vacation? What do you think he or she did there?" Elicit ideas. Help with vocabulary as needed (e.g., *China, mountains, desert, Egypt, lake, Bolivia*).
- **Option:** Bring in a world map and help Ss find the Tianzi Mountains, Hunan Province, China; the Sahara Desert, Hurghada, Egypt; and Salar de Uyuni, Uyuni, Bolivia. Elicit Ss' knowledge about these places.

В

- Explain the task. Remind Ss to try to guess the meanings of any words they don't know.
- Ss read the three posts silently and complete the task individually. Then they compare answers in pairs or small groups.
- **Option:** Ask pairs or groups to find the place in each post where the sentences fit best.
- Elicit or explain any new vocabulary.

Vocabulary

cable car: a vehicle that hangs from cables and carries people up mountains
man-made: made by people, not natural desert: a large, hot dry area of land with little water and few plants
land art: art that uses the natural materials of the earth in the landscape
satellite: a piece of equipment that travels in space and sends signals to Earth
prehistoric: of a time in the past before there were written records

• Go over answers with the class.

Answers

1.3 2.1 3.2

C Pair work

- Ss discuss the questions in pairs. Go around the class and give help as needed.
- To check answers, have pairs share their responses with the class.

Answers

- 1. Marco took a cable car.
- 2. Letitia saw a piece of land art.
- 3. Kelly had a very active vacation.
- 4. Answers will vary.

For a new way to teach this Reading, try **Jigsaw Learning** – download it from the website.

End of Cycle 2

See the Supplementary Resources chart at the beginning of this unit for additional teaching materials and student activities related to this Cycle.

Unit 8 Supplementary Resources Overview

1			
	After the following SB exercises	You can use these materials in class	Your students can use these materials outside the classroom
	1 Word Power	TSS Unit 8 Extra Worksheet	SS Unit 8 Vocabulary 1–2GAME Sentence Runner (Places and activities)
	2 Conversation		SS Unit 8 Speaking 1
CYCLE 1	3 Grammar Focus	TSS Unit 8 Vocabulary Worksheet	 SB Unit 8 Grammar plus, Focus 1 SS Unit 8 Grammar 1 GAME Speak or Swim (There is, there are; one, any, some)
	4 Pronunciation		
	5 Speaking		
	6 Listening		WB Unit 8 exercises 1–5
	7 Snapshot		
	8 Conversation		SS Unit 8 Speaking 2
CYCLE 2	9 Grammar Focus	TSS Unit 8 Grammar Worksheet TSS Unit 8 Listening Worksheet	 SB Unit 8 Grammar plus, Focus 2 SS Unit 8 Grammar 2 GAME Sentence Stacker (Quantifiers: how many and how much) GAME Word Keys (There is, there are; one, any, some and quantifiers)
υ	10 Interchange 8		
	11 Writing	TSS Unit 8 Writing Worksheet	
	12 Reading	TSS Unit 8 Project WorksheetVID Unit 8VRB Unit 8	SS Unit 8 Reading 1–2 SS Unit 8 Listening 1–3 SS Unit 8 Video 1–3 WB Unit 8 exercises 6–9

With or instead of the following SB section	You can also use these materials for assessment
Units 7–8 Progress Check	ASSESSMENT PROGRAM Units 7–8 Oral Quiz
	ASSESSMENT PROGRAM Units 7–8 Written Quiz
	ASSESSMENT PROGRAM Units 1–8 Test

 Key
 GAME: Online Game
 SB:
 Student's Book
 SS:
 Online Self-study
 TSS:
 Teacher Support Site

 VID:
 Video DVD
 VRB:
 Video Resource Book
 WB:
 Online Workbook/Workbook
 TSS:
 Teacher Support Site

My Plan for Unit 8

Use the space below to customize a plan that fits your needs.

With the following SB exercises	l am using these materials in class	My students are using these materials outside the classroom
With or instead of the following SB section	l am using these materials for assessment	

How's the neighborhood?

Cycle 1, Exercises 1–6

WORD POWER

Learning Objective: describe what you do at places in a neighborhood

A

- Introduce the topic of neighborhoods. Ask: "What places do you need to find in a neighborhood?" Elicit Ss' answers and write them on the board.
- Focus Ss' attention on the picture. Elicit the names of places that might be in the picture (e.g., *clothing store, gift shop*).
- Model the task. Ask: "What's a clothing store?" Tell Ss to say "stop" when you read the correct definition. Read out possible answers (e.g., It's a place where you get food and small items for the home. It's a place where you can connect to the Internet.) until the Ss say "stop."
- Ss match the words and definitions individually. Then go over answers with the class.

Answers 1. f 2. a 3. c 4. g 5. d 6. e 7. b

- Ss take turns asking and answering the questions in pairs. Go around the class and give help as needed.
- Go over any errors you noticed, including pronunciation errors.

2 CONVERSATION

Learning Objective: use there is/there are and one/any/some in a conversation about places in a neighborhood

CD 2, Track 23]

- Books closed. Write this question on the board: When you move to a new neighborhood, what do you need to find?
- Elicit answers from the class and write them on the board.
- Set the scene. Greg just moved into a new neighborhood, and he is looking for two things. What are they? Play the audio program.

In Unit 8, students ask about and describe places, and describe a neighborhood. By the end of Cycle 1, students will be able to ask about and describe places using *there is/there are* and prepositions of place. By the end of Cycle 2, students will be able to describe features of a neighborhood using quantifiers.

B Pair work

- Present the example definition for *coffee shop*. Then elicit more possible definitions from the class (e.g., *It's a place where you meet friends after class.*) and write them on the board.
- Ss write definitions for each place in pairs. Go around the class and give help as needed.

Possible answers

Place coffee shop	It's a place where you drink coffee and eat small meals
drugstore	buy medicine and toiletries
gas station	get gas for your vehicle
library	read and borrow books
post office	mail letters, cards, and packages

C Group work

• Model the task. Each pair from part B joins another pair. Pairs take turns giving definitions and guessing places.

- Go over answers with the class. (Answer: He's looking for a grocery store and a laundromat.)
- Books open. Elicit information about the picture. Ask: "What other place does Mrs. Cook suggest? Why?" Then play the audio program again. Ss listen and find the answers. (Answer: She suggests a hair salon because Greg needs a haircut.)
- Play the audio program again. Ss listen and read the conversation silently.
- Ss practice the conversation in pairs.

How's the neighborhood? **T-50**

GRAMMAR FOCUS

Learning Objectives: ask and answer questions with there is/there are; answer questions with one/any/some/ prepositions of place

D [CD 2, Track 24]

Is there/Are there?

• Before class, write these words on nine large cards:

is	There	a laundromat
one	are	grocery stores
any	some	near/around here

TIP

Cards are useful for helping Ss visualize grammar in an active way. They work well with grammar topics such as word order and substitution.

• Focus Ss' attention on the Conversation on page 50. Ask: "What question does Greg ask beginning with *is there*?" Elicit the question. Then ask four Ss to come to the front of the class. Have them stand in line holding up these cards:

S1: isS2: thereS3: a laundromatS4: near/around here

• Ask: "What question does Greg ask beginning with *are there?*" Elicit the question. Then ask five Ss to stand in line holding up these cards:

S1: are	S2: there	S3: any
S4: grocery stores	S5: near/around	here

 Focus Ss' attention on the two questions in the Grammar Focus box. Elicit the rule for forming questions with *is there* and *are there*.
 Is there + a/an + singular noun + near/around here?
 Are there + any + plural noun + near/around here?

One and some

• Ask four Ss to hold up these cards:

S1: there	52: is
S3: a laundromat	S4: near/around her

- Point out that a singular noun and its article such as a *laundromat* can be replaced by *one*. Ask another S to take the card *one* and replace S3.
- Repeat the activity with plural nouns. This time, replace *grocery stores* with *some*.
- Play the audio program.

Prepositions

- Elicit or explain the meaning of the prepositions. Use the map. Ask: "What places are on Elm Street?" (Answer: Star Plaza Hotel, Bing's Café, Clifford Hotel) Ask Ss about other places using prepositions.
- **Option:** For more practice visualizing the prepositions in an active way, ask Ss to stand *across* from each other, next to the wall, near the board, etc.

Α

- Explain the task and read the example questions. Ss write questions individually. Point out that there should be a preposition in each question.
- Ss compare their questions in small groups. They read out their questions and check for grammatical accuracy.
- Go around the class and give help as needed. Ask three or four Ss with correct questions to write them on the board.

Possible answers

All questions should follow these patterns: Is there + a singular noun + a preposition + a place? (e.g., Is there a bank across from the hotel?) Are there any + plural noun + a preposition + a place? (e.g., Are there any hotels on Elm Street?)

B Pair work

- Model the task two or three times using the map and the questions on the board:
 - T: Is there a bank across from the hotel?
 - S1: Yes, there is. There's one next to the grocery store.
 - T: Are there any gas stations on Pine Street?
 - S2: No, there aren't. But there's one on Main Street.

TIP

To make sure that Ss understand instructions, always model the task at least twice. If possible, model it with different Ss each time.

- Ss take turns asking and answering their questions in pairs. Go around the class and give help as needed.
- For a new way to teach this Grammar Focus, try **Picture Dictation** – download it from the website. Describe a town or city center to your Ss. Include streets and places.

PRONUNCIATION

Learning Objective: sound more natural by reducing *there is/there are* in long answers

CD 2, Track 25]

• Play the audio program. Point out the reduced forms. Ask Ss to practice the short conversations using the reductions. Point out that *there is* is often contracted to *there's* in writing, but *there are* is not.

5 SPEAKING

Learning Objective: ask and answer questions with *there is/there are* and *one/any/some/prepositions* of place

A Pair work

- Model the task. Tell the class the name of a neighborhood that they are familiar with. Then model some examples, such as, "In the village center, there's a bank on Green Street. There aren't any restaurants on Tenth Avenue."
- Focus Ss' attention on the chart. Explain the task. Elicit what Ss will write to explain *where*. (Answer: a preposition and a place) Encourage Ss to look at Exercises 1 and 3 and to use their own ideas.

6 LISTENING

Learning Objective: listen for details about places

A [CD 2, Track 26]

- Read out the instructions to set the scene. Then play the audio program. Ss listen and complete the *Location* column in the chart.
- Play the audio program again. Ss listen, decide if the hotel clerk thinks the places are interesting, and check (✓) Yes or No.
- Go over answers with the class.

Audio script

Clerk Good morning. Can I help you? Guest 1 Yes, please. We need some directions. Clerk Sure. What are you looking for?

Guest 1 Well, first of all, we're looking for the Flavors of Hollywood restaurant. How far is it from here?

Clerk Oh, it's just a few minutes from here – right across from the post office.

Guest 2 The post office on Western Avenue? *Clerk* Yes, that's the one.

Guest 2 Is Flavors of Hollywood a nice place?

Clerk Well, I think so. The food is good, and there are some interesting things to look at in the restaurant from movies like *Rocky*, *The Terminator*, and *Titanic*.

Guest 2 Great! And where is the Museum of Modern Art?

Clerk Well, that's near the City Concert Hall. Guest 1 Near the City Concert Hall. OK, I know where that is. And what's the museum like?

В

- Go over the instructions and model the task.
- Go around the class and give individual feedback on Ss' use of reductions.

TIP

It's more important to recognize reductions than to produce them. Don't force Ss to produce reductions if they are not ready.

• Ss complete the task in pairs. Go around the class and help where needed.

B Group work

- Explain the task. Model the conversation with three Ss. Point out that Ss should say, "Sorry, I don't know," if they don't know about a place.
- In groups, pairs take turns asking and answering about places. Go around and listen for Ss' use of *there is/there are.* Note any errors, but don't correct them.
- Have groups report who got the most "yes" answers. Then go over any errors on the board with the class.

Clerk Actually, it's small, and it doesn't have any famous art, so some people think it's not very interesting. Guest 1 Oh, then maybe we won't go there.

Guest 2 Hmm, one last question – is there a zoo in the city?

Clerk Yes, there's a very good one. The City Zoo is only about six blocks from here. It's in the park next to the train station.

Guest 2 Oh, good! That's not very far from here. *Clerk* No, it isn't. Definitely visit the zoo.

Guest 1 OK! Thanks a lot.

Clerk You're welcome. Have a good day.

Answers

Place Flavors of Hollywood	Location across from the post office on Western Avenue	Interesting? Yes
Museum of Modern Art	near the City Concert Hall	No
City Zoo	in the park next to the train station	Yes

B Pair work

• Ss discuss the questions in pairs.

End of Cycle 1

See the Supplementary Resources chart at the beginning of this unit for additional teaching materials and student activities related to this Cycle.

7 SNAPSHOT

Learning Objective: describe different neighborhoods

• Focus Ss' attention on the pictures. Elicit information about the pictures. Elicit or explain new vocabulary.

Vocabulary

suburb: an area outside of a city where people live

district: a part of a city that has a lot of one kind of business

campus: the land and buildings that belong to a college or university

industrial: connected with industry; having a lot of factories

8 CONVERSATION

Learning Objective: ask and answer questions and use quantifiers in a conversation about a neighborhood

D [CD 2, Track 27]

- Elicit information about the picture. Ask: "What is the woman doing? What floor do you think she lives on? What does the neighborhood look like?"
- Books closed. Write these focus questions on the board:
 - 1. What are Barry and Alana talking about?
 - 2. What does Alana invite Barry to do at the end of the conversation?
- Play the audio program. Ask Ss to listen for the answers to the focus questions. Then go over the answers. (Answers: 1. Alana's new apartment and neighborhood 2. She invites him to have dinner at the Italian restaurant downstairs.)

TIP

To reduce anxiety, point out that Ss will hear the audio program several times. Remind them that they aren't expected to understand every word.

- Ask pairs of Ss to brainstorm businesses and things that you might find in one of the neighborhoods. Elicit ideas from the class and write them on the board.
- Ss answer the questions in small groups. Go around the groups and give help as needed.

- Write these additional focus questions on the board:
 - 1. Where is Alana's new apartment?
 - 2. Is Alana's new neighborhood safe?
 - 3. When does it get noisy in Alana's apartment?
- Play the audio program again. Elicit Ss' answers. (Answers: 1. downtown 2. yes, there isn't much crime 3. on the weekends) Then elicit or explain any new vocabulary.

Vocabulary

downtown: the business center of a cityconvenient: easy to get to or find thingstraffic: the amount of cars and trucks using a roadcrime: illegal activitiessafe: not dangerous; without crime

- Books open. Play the audio program again. Ss listen and read the conversation silently.
- Ss practice the conversation in pairs.
- **Option:** Ss practice the conversation in pairs again but change the details, such as the amounts of traffic, noise, and crime, and the restaurant type.
- For a new way to practice this conversation, try the **Onion Ring** technique – download it from the website.

9 GRAMMAR FOCUS

Learning Objective: ask and answer questions with count and noncount nouns and quantifiers

[CD 2, Track 28]

Count and noncount nouns

• Write this chart on the board:

<u>Count nouns</u>	Noncount nouns
restaurant	traffic
café	crime

 Ask: "Which nouns take a plural -s ending?" (Answer: restaurant and café) "Which nouns usually don't take a plural -s ending?" (Answer: traffic and crime) Explain that restaurant and café are count nouns because we can count them (e.g., one restaurant, two restaurants). However, we don't count traffic or crime.

For more practice with count and noncount nouns, **B** play *Tic-Tac-Toe* – download it from the website.

How many and how much

- Focus Ss' attention on the Conversation on page 53. Have Ss underline questions with *is there* and *are there* (e.g., *Is there much traffic? Is there much crime in that area? Is there a lot of noise?*).
- Elicit or explain the rules: Is there + much + noncount noun? How many + count noun + are there?

Quantifiers

• Focus Ss' attention on the Grammar Focus box. Point out that quantifiers are used to describe different amounts of things (e.g., *a lot, a few, any, many, much, none*).

10 INTERCHANGE 8

See page T-122 for teaching notes.

11 WRITING

Learning Objective: write a paragraph about one's neighborhood

A

- Ss read the example paragraph silently. Elicit or explain any new vocabulary.
- Point out that Kate wrote about what she likes and doesn't like about her neighborhood, the places in it, and what she does every day.

- Ask Ss to look at the Grammar Focus box. Ask "How are *a lot, any*, and *none* similar?" (Answer: They can be used with both count or noncount nouns.)
- Play the audio program.

A

- Model the first question. Ss complete the exercise individually. Then Ss compare their answers in pairs.
- Go over the answers as a class.

Possible answers

- 1. Yes, there's a lot. There's a little. No, there isn't much/any. No, there's none.
- 2. Yes, there are a lot/many. There are a few. No, there aren't any. No, there are none.
- There's a lot/a little/none. There isn't much/any.
 There are a lot/many. There are a few. There
- aren't any. There are none.
- 5. Yes, there's a lot. There's a little. No, there isn't much/any. No, there's none.
- 6. Yes, there are a lot/many. There are a few. No, there aren't any. No, there are none.
- 7. There is a lot/a little/none. There isn't much/ any.
- 8. There are a lot/many. There are a few. There aren't any. There are none.
- Ss ask and answer the questions in pairs.
- **Option:** Ss repeat the task with a new partner.

B Group work

- Explain and model the task.
- Ss write questions individually. Then they take turns asking and answering the questions in pairs.

В

• Explain the task. Ss write their paragraphs individually. Go around the class and give help as needed.

C Pair work

• Explain the task. While Ss are asking questions, check for correct use of count and noncount nouns.

12 READING

Learning Objective: scan and read for details in an article about three neighborhoods

Α

- Ss cover the text and look at the pictures. Ask: "What do you think this neighborhood in Tokyo is like?" Elicit ideas from the class.
- Go over the task. Point out that Ss should scan quickly to look for the word *nightlife*. Set a time limit.

TIP

When Ss scan an article, set a time limit. This encourages them to read quickly, focusing only on the task.

 Ss silently scan the article and check (
) the neighborhood that is famous for nightlife. (Answer: Pigneto, Rome) Elicit answers from the class.

В

- Model the task. Ask Ss to read the first paragraph. Then elicit the main idea.
- Ss read the article in detail. Elicit or explain any new vocabulary.

Vocabulary

hip: very fashionable at the moment
indie: not controlled by anyone else
live music venue: a place where musicians
perform music for an audience
festival: a series of special events or
performances
boutique: a small shop that carries specially
selected items
locally made: something that is created very close
to where it is sold

- Ss write the paragraph letters next to the items.
- Go over answers with the class.

Answers					
1. C 5. C	2. A 6. B		4. A 8. B		

C Pair work

- Read the questions aloud. Model an example of your favorite neighborhood.
- Ss discuss the questions in pairs. Have some pairs share their answers with the class.

End of Cycle 2

See the Supplementary Resources chart at the beginning of this unit for additional teaching materials and student activities related to this Cycle and for assessment tools.

SELF-ASSESSMENT

Learning Objectives: reflect on one's learning; identify areas that need improvement

- Ask: "What did you learn in Units 7 and 8?" Elicit Ss' answers.

Learning Objective: demonstrate one's ability to understand descriptions of and describe past events

A [CD 2, Track 29]

- Explain the task. Elicit or explain that a *thief* is someone who commits the crime of *stealing*, which is taking something that doesn't belong to him. When the thief enters a house illegally and steals, it is called *robbing*. A *detective* is a member of the police who tries to find out what happened.
- Play the audio program. Ss complete the task. Then go over answers with the class.

Audio script

	-
Detective	Hello, Jimmy. I'm Detective Roberts. Can I ask you a few questions about your weekend?
Jimmy	Hi, Detective. Um, sure. What do you want to know about my weekend?
Detective	Now just tell the truth. Where were you at 1:00 P.M. on Saturday?
Jimmy	Ah 1:00 P.M on Saturday? Well, oh, I remember! I was at home. I watched the baseball game on TV. Yeah, the White Hats won, four to nothing. It was a great game.
Detective Jimmy	OK OK. Where were you at 3:00 P.M.? Ah at 3:00? Oh yeah, I went to my martial arts class like I always do, every Saturday at 3:00.
Detective	Martial arts, huh? Well OK. And what did you do after that? At 5:00 P.M.?
Jimmy	Uh oh, well, after class, I visited some old friends of mine – Jordan and Stephanie Smith, on Lake Street.

- Ss move on to the Progress check exercises. You can have Ss complete them in class or for homework, using one of these techniques:
 - 1. Ask Ss to complete all the exercises.
 - 2. Ask Ss: "What do you need to practice?" Then assign exercises based on their answers.
 - 3. Ask Ss to choose and complete exercises based on their Self-assessment.

Detective	Yeah? Jordan and Stephanie Smith. We'll talk to them. Now, Jimmy, 6:00. Where were you at 6:00?
Jimmy	Hmm at 6:00? Well, I went home at 6:00 yeah to uh clean the house.
Detective	Yeaĥ, yeah, so you cleaned the house. Now, listen carefully, Jimmy. Where were
Jimmy	you at 8:00 on Saturday night? Uh at 8:00? Uh oh, yeah I remember now. I was at home. I watched a
Detective	terrific movie online. Yeah it was great! Oh, you watched a movie? And what movie did you watch? What was the name of the
Jimmy	movie, Jimmy? The movie? The name of the movie? Uh, let me think a minute. It was a fantastic movie.
Detective Jimmy	Really? No, wait! I remember, it was, uh uh well, it was exciting.
Detective	OK, Jimmy
Jimmy	and I clearly remember that I went to bed at 10:30, uh, exactly Yeah. I watched the movie, and I went to bed right after uh the movie. Yeah, boy, I was tired – a long day, like I said.
Detective	Interesting. Very interesting, Jimmy. Come on, Jimmy. Let's go down to the police station.
Jimmy	The police station? Me? Why me? I was at home on Saturday night!
Detective	Sure, Jimmy, sure.

Answers

T, T, F, T, F, F

B Pair work

• Ss retell the story in pairs.

2 DISCUSSION

Learning Objective: demonstrate one's ability to ask and answer questions about past activities

A

 Ss check (
) the things they did individually yesterday. Then they add two more things.

B Group work

• Model the conversation with a S. Then Ss ask and answer questions about the things in part A in small groups.

SPEAKING

Learning Objective: demonstrate one's ability to give and follow simple directions

Α

- Explain the task. Ss create a neighborhood. They choose five places from the list and add them to My map.
- For plurals, tell Ss to be sure to draw two places on their maps.
- Ss complete the task individually.
- Go around the class and give help as needed.

B Pair work

- Read the instructions aloud. Ask two Ss to model the example conversation. Explain that Student A draws one gas station on the corner of Center Street and First Avenue and another gas station on Center Street across from the park on My partner's map. Point out that Ss cannot look at their partners' maps.
- Ss take turns asking and answering questions in pairs.
- Tell Ss to ask any additional questions to find the exact location of each place (e.g., Is it next to the grocery store?).
- Ss then compare maps. Ask: "Did you draw the places in the correct locations?"

ROLE PLAY

Learning Objective: demonstrate one's ability to describe a neighborhood

- Explain the task. Ss work in pairs. Student A is a visitor in Student B's neighborhood. Student A asks questions and Student B answers them.
- Model the example conversation with a S.

WHAT'S NEXT?

Learning Objective: become more involved in one's learning

• Focus Ss' attention on the Self-assessment again. Ask: "How well can you do these things now?"

- Go over the topics in the box. Explain or elicit any new vocabulary.
- Ss practice the role play in pairs. Then they change roles and practice again.
- Go around the class and check Ss' use of how many, how much, and quantifiers.
- Ask Ss to underline one thing they need to review. Ask: "What did you underline? How can you review it?"
- If needed, plan additional activities or reviews based on Ss' answers.



Unit 9 Supplementary Resources Overview

	After the following SB exercises	You can use these materials in class	Your students can use these materials outside the classroom
	1 Word Power		SS Unit 9 Vocabulary 1 GAME Sentence Runner (Describing people; Modifiers)
	2 Conversation		SS Unit 9 Speaking 1
CYCLE 1	3 Grammar Focus	TSS Unit 9 Vocabulary Worksheet	 SB Unit 9 Grammar plus, Focus 1 SS Unit 9 Grammar 1 GAME Word Keys (Describing people; Modifiers)
	4 Listening		
	5 Interchange 9		
	6 Writing	TSS Unit 9 Writing Worksheet	WB Unit 9 exercises 1–5
	7 Snapshot		SS Unit 9 Vocabulary 2
	8 Conversation		SS Unit 9 Speaking 2
E 2	9 Grammar Focus	TSS Unit 9 Grammar Worksheet	 SB Unit 9 Grammar plus, Focus 2 SS Unit 9 Grammar 2–3 GAME Speak or Swim (Modifiers with participles and prepositions)
CYCLE	10 Pronunciation		GAME Sentence Stacker (Contrastive stress in responses)
	11 Reading	 TSS Unit 9 Listening Worksheet TSS Unit 9 Extra Worksheet TSS Unit 9 Project Worksheet VID Unit 9 VRB Unit 9 	SS Unit 9 Reading 1–3 SS Unit 9 Listening 1–3 SS Unit 9 Video 1–3 WB Unit 9 exercises 6–11

Key GAME: Online Game VID: Video DVD SB: Student's BookVRB: Video Resource Book

SS: Online Self-study

TSS: Teacher Support Site

WB: Online Workbook/Workbook

Unit 9 Supplementary Resources Overview Interchange Teacher's Edition 1 © Cambridge University Press 2017 Photocopiable

My Plan for Unit 9

Use the space below to customize a plan that fits your needs.

With the following SB exercises	l am using these materials in class	My students are using these materials outside the classroom
With or instead of the following SB section	l am using these materials for assessment	

What does she look like?

Cycle 1, Exercises 1-6

WORD POWER

Learning Objective: describe people's physical characteristics

A

- Books closed. Explain that Ss will learn ways to describe what people look like. Ask questions about different Ss: "Is he tall or short? Does she have straight or curly hair?"
- **Option:** Ask Ss to bring pictures of friends or family members to class. Alternatively, bring magazine pictures of people to class.
- Books open. Focus Ss' attention on the expressions and pictures. Ask them to circle any words they don't know.
- Ask different Ss to read the expressions. Give help with pronunciation as needed. Point out that handsome usually refers to men and pretty to women, but good-looking describes both men and women. Also point out that adverbs such as fairly and pretty can modify the strength of different descriptions (e.g., fairly short, pretty tall).
- Write these headings across the top of the board: Hair Age Looks Height Other
- Ss work in groups. Ask Ss to brainstorm at least three more expressions to describe people. Then ask a S from each group to write their expressions under the correct headings on the board.

Possible answers

Hair: light brown hair, dark brown hair, gray hair, medium length hair, wavy hair, a ponytail Age: ten, in his or her teens/twenties/thirties, old Looks: thin, heavy, cute, beautiful, gorgeous Height: rather short, quite tall Other: blue eyes, green eyes, dark eyes, brown

Other: blue eyes, green eyes, dark eyes, brown eyes

TIP

Don't give your Ss too much new vocabulary. If they already know the presented vocabulary, add more. If not, add just a few extra words they want to know. In Unit 9, students describe people's physical appearance and identify people by describing how they look and what they're doing. By the end of Cycle 1, students will be able to describe people's physical appearance. By the end of Cycle 2, students will be able to identify people using modifiers with participles and prepositions to describe how they look, what they are wearing, what they're doing, and where they are.

 Explain or elicit the rules for using the new words: be + adjective have + noun

Then ask Ss to write *have* or *be* next to the expressions on the board. Stress that we use *be* with age.

• **Option:** Ss write sentences about famous people using expressions from the boxes (e.g., *Chris Hemsworth is handsome.*). Then they read their sentences to their classmates, who agree or disagree.

B Pair work

- Ss choose at least four expressions to describe themselves and their partners. They complete the chart individually. Go around the class and give help as needed.
- Ask two Ss to read the example conversation. Elicit other expressions for agreeing or disagreeing (e.g., *That's true. No way!*). Write them on the board.
- Ss compare charts in pairs. Go around the class and give help as needed.
- **Option:** Ss work with different partners. This time, they sit back-to-back and describe each other from memory.
- For a new way to review, categorize, or expand
- on the vocabulary in this Word Power, try **Mind Mapping** – download it from the website.

CONVERSATION

Learning Objective: ask and answer questions to describe a person in a conversation

A [CD 2, Track 30]

- Ss cover the text. Ask Ss to describe the people in the picture.
- Write these focus questions on the board:
 - 1. Who are Justin and Lauren talking about?
 - 2. How does Justin describe her?
 - 3. How old is she?
- Play the audio program and elicit the answers. (Answers: 1. Justin's new girlfriend 2. She's really smart and pretty. She's tall and has beautiful brown hair. 3. Justin doesn't know.)
- Ss uncover the text. Play the audio program again. Ss listen and read silently.
- Elicit or explain any new vocabulary.

Vocabularv 5 foot 10: 178 centimeters rude: not polite

• Ss practice the conversation in pairs. Go around the class and give help as needed.

GRAMMAR FOCUS

Learning Objective: ask and answer questions about physical appearance and age

[CD 2, Track 32]

- Books closed. Write these questions and statements on the board:
 - 1. What does she look like? a. It's pretty short.
 - 2. How old is she?
- b. She's pretty.
- c. She's about 32. 3. How tall is she? d. She's 5 foot 10.
- 4. How long is her hair?
- Ask Ss to match the questions with the answers. (Answers: 1. b, 2. c, 3. d, 4. a)
- Books open. Tell Ss to look at the Grammar Focus box to check their answers. Play the audio program.

Α

- Explain the task. Read the first answer and elicit the question.
- Ss complete the task individually. Then they compare answers in pairs.
- Write the numbers 1 to 7 on the board. Ask different Ss to write the questions on the board. Then go over them as a class.

• **Option:** Ss cover the conversation and look only at the picture. Then they practice the conversation again using their own words.

B [CD 2, Track 31]

- Read the focus question aloud. Ask Ss to make predictions. Write their predictions on the board.
- Play the audio program. Ss listen for the answer to the focus question.
- Ss compare answers in small groups. Then go over answers with the class. Was anyone's prediction correct?

Audio script

Lauren So you don't know her age? Justin No. But I don't really care. Lauren OK. Well, how old do you think she is? Justin Who knows? I think she's in her thirties. Lauren And how old are you? Justin I'm 29. Lauren Oh, cool, so she's older than you.

Possible answer

TIffany is probably in her thirties. Tiffany is older than Justin.

Answers

- 1. How old is your father?
- 2. How tall are you?
- 3. What color is your cousin's hair?/What color hair does your cousin have?
- 4. Does he wear glasses?
- 5. What does he look like?
- 6. How long is your sister's hair?
- 7. What color are your eyes?/What color eyes do you have?

B Pair work

- Explain the task and model the example conversation with a S.
- Ss complete the task in pairs. Go around the class and check Ss' grammar.
 - For more practice asking questions about
- appearance, play Twenty Questions download it from the website.

T-59 Unit 9

Learning Objective: listen for details about people's physical appearance and age

A [CD 2, Track 33]

- Focus Ss' attention on the picture. In pairs Ss brainstorm words or expressions to describe each person. Point out that they should describe the people, not their clothes.
- Each pair joins another pair and compares ideas. Go around the class and give help as needed.
- Explain the task. Tell Ss to listen for key words (e.g., *short, glasses*) and not worry about understanding every word.
- Play the audio program. Ss complete the task individually.
- Go over answers with the class.

Audio script

- 1. I think Chris is good-looking. He's pretty tall, with dark brown hair, and he has a beard. I think he's about 30.
- 2. Courtney's 18. She has blond hair shoulder length and straight and she always wears interesting hats, just for fun.
- 3. Victoria is pretty tall for her age. She has curly red hair and always wears a baseball cap. She just turned 10.

5 INTERCHANGE 9

See pages T-123 and T-124 for teaching notes.

6 WRITING

Learning Objective: write an email describing someone

Α

- Set the scene. Say: "Imagine you're organizing a special event at your school and a *celebrity* – a famous person like a singer, actor, or sports star – will be the surprise guest. You will write an email to a friend describing the celebrity without naming him or her. How will you describe the celebrity?"
- Ask a S to read the model email. Elicit or explain any new words or expressions.
- Explain the task. Each S writes an email describing a celebrity. Point out that Ss should not write the name of the celebrity.
- **Option:** Ss write the email for homework.

- 4. Justin's in his twenties. He's fairly short and wears glasses. His hair isn't very long.
- 5. Mark is middle-aged. He's going bald and has a mustache. He likes to wear sunglasses. And he always wears a leather jacket.
- 6. Hannah is very tall, and she has long black hair. She's around 25. Oh, and she's very slim. I don't think she wears glasses, but I'm not sure.

Answers

3, 5, 2, 6, 1, 4

🜔 B [CD 2, Track 34]

- Ask a S to read the focus question aloud. Then play the audio program. Ss listen for the answers.
- Ss compare answers in pairs. Elicit their answers. Play the audio program again if needed.

Answers

- 1. Chris is 30.
- 2. Courtney is 18.
- 3. Victoria is 10.
- 4. Justin is in his twenties.
- 5. Mark is middle-aged.
- 6. Hannah is around 25.

B Group work

- Explain the task and read the question.
- Ss take turns reading their descriptions in small groups. Their classmates guess which celebrity they are describing.

End of Cycle 1

See the Supplementary Resources chart at the beginning of this unit for additional teaching materials and student activities related to this Cycle.

7 SNAPSHOT

Learning Objective: discuss clothing styles

- Books closed. Ask: "What kind of clothing is in fashion now?" Help Ss with vocabulary as needed.
- Write these clothing styles on the board: *boho, classic prep, hipster,* and *streetwear.* Elicit or explain their meanings.

Vocabulary

boho: short for "bohemian"; an informal style
flowy: moves in a floating manner
floral print: a pattern made from flowers
classic: always fashionable
prep: short for "preparatory school";
a traditional style
pastel: pale, soft colors
hipster: someone who is influenced by the latest ideas
hip: short form of "hipster"; fashionable
logo: a company's symbol or design

8 CONVERSATION

Learning Objective: use modifiers, prepositions, and participles in a conversation about identifying people

CD 2, Track 35]

- Write these questions on the board:
 - 1. Where are these people?
 - 2. What are they doing?
 - 3. What are they wearing?
 - 4. What do they look like?
- Focus Ss' attention on the picture. Have Ss ask each other the questions about the people in the picture. Then elicit possible answers.
- Set the scene. Diego comes to a party alone. He meets his friend Brooke. She tells him about some people at the party.
- Write these focus questions on the board:
 - 1. Where's Cora?
 - 2. Where's Paula?
 - 3. Does Paula know anyone at the party?
- Play the audio program once or twice. Elicit Ss' answers to the focus questions. (Answers: 1. She's at a concert. 2. She's standing near the window. 3. No, she doesn't.)
- Play the audio program again. Ss look at the picture and read the conversation silently.
- Elicit or explain any new vocabulary.

Vocabulary

couldn't make it: wasn't able to come

- Ss practice the conversation in pairs.
- For a new way to teach this Conversation, try the
- **Musical Dialog** download it from the website.

- Ss brainstorm examples of clothing for each style.
- Books open. Ss compare their ideas with the Snapshot.
- Ask different Ss to read the questions.
- Ss complete the task individually. Then they compare answers in pairs or small groups. Elicit Ss' answers.
- **Option:** Bring fashion magazines to class. Ss discuss which styles are boho, classic prep, hipster, or streetwear.
- **Option:** Assign classes of younger Ss to make their own Snapshots. Ss cut pictures of clothing from fashion magazines, put them on cards, and label the items and styles. Then display the Ss' work. Or Ss can create online picture boards and share them with the class.

B [CD 2, Track 36]

- Explain the task.
- Play the audio program. Ss listen and label the people in the picture individually.
- Ss compare answers in pairs. Then go over answers with the class. Play the audio program again if needed.

Audio script

Brooke	
Diego Brooke	Liam? He's really nice. No, I don't. Which one is he? He's over there. He's the one wearing gray pants, a white shirt, and
Diego Brooke	and a light blue sweater?
Diego	Oh? Which one is Hina?
Brooke	She's the woman in a long dress. She's wearing glasses.
Diego	Yeah, I see her. She's the one talking to Liam, right?
Brooke	. 5
Diego	And who are those two people dancing?
Brooke	
	Sierra. She's really nice.
Diego	That's a pretty red dress. And who's that
- /	guy dancing with her?
Brooke	That's Matt Segal, her new boyfriend.
Diego Braaka	Oh, that's her boyfriend?
Brooke	Yeah. Hey, didn't you want to meet Paula?
Diego	Sorry, but which one is Paula again?

Answers

(from left to right) Sierra, Liam, Hina, Matt

GRAMMAR FOCUS

Learning Objective: use modifiers with participles and prepositions to describe people

CD 2, Track 37]

Modifiers with participles and prepositions

- Write these five sentences on the board:
 - 1. He's the man dancing in the living room.
 - 2. She's the one wearing a red dress.
 - 3. She's the one with glasses.
 - 4. He's the one in gray pants.
 - 5. She's the tall person next to the window.
- Focus Ss' attention on the Conversation on page 61. Ss identify each person in pairs.
- Go over the answers as a class. (Answers: 1. Matt 2. Sierra 3. Hina 4. Liam 5. Paula)
- Explain the form of a present participle (verb + -ing). Then elicit the participles in the sentences on the board (*dancing* and *wearing*) and underline them.
- Elicit the prepositions in the sentences on the board (*with, in, and next to*) and circle them.
- Focus Ss' attention on the Grammar Focus box. Point out that *one* replaces *man* or *woman* and *ones* refers to more than one person.
- Play the audio program. Answer any remaining questions.

Α

- Explain the task and ask two Ss to read the example statement and rewritten statement.
- Ss complete the task individually. Then they compare answers in pairs.
- Ask different Ss to write the answers on the board. Then go over them with the class.

Answers

- 1. Kyle is the tall guy wearing a yellow shirt and brown pants.
- 2. Mark and Eve are the middle-aged couple talking to Michael.
- 3. Alexis is the young girl in a white T-shirt and blue jeans.
- 4. Britney is the woman in the green dress sitting to the left of Javier.
- 5. J.P. is the serious-looking boy playing a video game.

B Pair work

- Explain the task. Ss complete the task using the names of classmates.
- Ss complete the task individually. Go around the class and give help as needed.
- Ss take turns asking and answering their questions in pairs. Go around the class and note any grammar errors.
- **Option:** For more practice, Ss change partners and complete the task again.

10 PRONUNCIATION

Learning Objective: sound more natural by using contrastive stress

A [CD 2, Track 38]

- Play the audio program. Ss listen for the stressed words.
- Focus Ss' attention on the conversations. Point out that people use more stress when they correct information. Ask: "What words does Student B stress?" (Answers: black, Jen)
- Play the audio program again. Ss listen and clap when they hear the stressed words.

B [CD 2, Track 39]

- Focus Ss' attention on the conversations. Ask them to mark the words they think Student B will stress.
- Play the audio program. Ss check and correct their guesses.

• Check answers as a class. Then Ss practice the conversations in pairs.

Answers

(Contrastive stress is in boldface.)

- A: Is Sophie the one sitting next to Judy?
 B: No, she's the one standing next to Judy.
- 2. A: Is David the one on the couch?
- B: No, he's the one **behind** the couch.
- **Option:** Ask Ss to write questions about classmates or classroom objects with incorrect information (e.g., *Is the teacher the one sitting in the back? Is your backpack the one on the floor?*). Then Ss ask each other the questions in pairs. Go around the class and check their use of contrastive stress.
- For a new way to teach this Pronunciation, try
- **Walking Stress** download it from the website.

Learning Objective: read for main ideas and details in a reading about selfies

Α

- Books closed. Write *The Age of Selfies* on the board. Ask Ss to write down words related to this topic in pairs. If Ss don't know anything about the topic, ask them to write questions they have about it. Elicit Ss' answers and questions.
- Books open. Go over the task. Read the descriptions with the class.
- Ss match the descriptions with the pictures individually. Then check the answers.

Answers

This picture is out of this world!: B My life in fashion.: D An old idea meets the twenty-first century.: A The real me or the "perfect" me?: C


В

• Ss read the blog silently. Ask Ss to guess the meanings of any words they don't know.

TIP

Encourage Ss to guess the meaning of a new word by looking at the part of speech, its position in the sentence, and the context.

- Explain the task and model the first question as an example. Ss should read the questions and answers first. Then Ss find the name *Poppy Dinsey* in the blog. They scan that section of the blog to find one of the answers.
- Ss complete the task individually. Then they compare their answers in pairs.
- Go over answers with the class.



• Elicit or explain any remaining vocabulary.

Vocabulary

selfie: a photo taken of oneself, by oneself
astronaut: a person who travels in space
International Space Station: a space station
that orbits the Earth; astronauts live on it
orbit (v): to make a circular path around a
planet that has gravity
psychologist: someone who studies
human behavior
control: to decide how something will happen
flattering: making someone appear attractive

- Ask Ss what they learned or found interesting in the blog.
- **Option:** Ask Ss to find these details in each paragraph. Write these questions on the board:
 - 1. When was the first selfie taken?
 - 2. What do people use to look "perfect"?
 - 3. What two things appeared with astronaut Aki Hoshide in his selfie?
 - 4. What kind of dress did Poppy wear?

(Answers: 1. 1839, 2. apps, 3. the sun and deep space, 4. a hip dress)

C Pair work

- Ss discuss the questions in pairs. Then elicit their ideas.
- **Option:** In small groups, Ss share and discuss their own selfies.
- Option: Take a class selfie.

End of Cycle 2

See the Supplementary Resources chart at the beginning of this unit for additional teaching materials and student activities related to this Cycle.

Unit 10 Supplementary Resources Overview

	After the following SB exercises	You can use these materials in class	Your students can use these materials outside the classroom
	1 Snapshot		SS Unit 10 Vocabulary 1
	2 Conversation		SS Unit 10 Speaking 1
CYCLE 1	3 Grammar Focus		 SB Unit 10 Grammar plus, Focus 1 SS Unit 10 Grammar 1 GAME Sentence Runner (Present perfect; already, yet) WB Unit 10 exercises 1–3
	4 Conversation		SS Unit 10 Speaking 2
	5 Grammar Focus	TSS Unit 10 Extra Worksheet TSS Unit 10 Grammar Worksheet	SB Unit 10 Grammar plus, Focus 2 SS Unit 10 Grammar 2 GAME Word Keys (Present perfect vs. simple past) GAME Sentence Stacker (For and since)
	6 Pronunciation		
2	7 Listening		
CYCLE	8 Word Power	TSS Unit 10 Vocabulary Worksheet	SS Unit 10 Vocabulary 2–3 GAME Speak or Swim (Activities)
	9 Speaking	TSS Unit 10 Listening Worksheet	
	10 Writing	TSS Unit 10 Writing Worksheet	
	11 Interchange 10		
	12 Reading	TSS Unit 10 Project Worksheet VID Unit 10 VRB Unit 10	SS Unit 10 Reading 1–2 SS Unit 10 Listening 1–3 SS Unit 10 Video 1–3 WB Unit 10 exercises 4–10

With or instead of the following SB section	You can also use these materials for assessment	
Units 9–10 Progress Check	ASSESSMENT PROGRAM Units 9–10 Oral Quiz	
	ASSESSMENT PROGRAM Units 9–10 Written Quiz	

Key VID: Video DVD

GAME: Online Game SB: Student's Book VRB: Video Resource Book **SS:** Online Self-study WB: Online Workbook/Workbook **TSS:** Teacher Support Site

My Plan for Unit 10

Use the space below to customize a plan that fits your needs.

With the following SB exercises	l am using these materials in class	My students are using these materials outside the classroom
With or instead of the following SB section	l am using these materials for assessment	

Have you ever been there?

Cycle 1, Exercises 1–3

SNAPSHOT

Learning Objective: discuss activities one has done or would like to try

- Books closed. Explain that this unit is about fun and unusual activities. Elicit fun or unusual activities Ss like to do and write them on the board.
- Books open. Ss look at the Snapshot and compare their ideas. Elicit or explain any new vocabulary.

In Unit 10, students describe recent activities and experiences from the recent and distant past. By the end of Cycle 1, students will be able to describe recent activities using the present perfect, *already*, and *yet*. By the end of Cycle 2, students will be able to describe experiences from the recent and distant past using the present perfect, simple past, *for*, and *since*.

Vocabulary

theme park: a park with rides, entertainment, and restaurants, usually about one subject (such as cartoon characters or superheroes) **space center:** a center for human spaceflight

- Point out that this information is from an online travel guide, a website that lists things to do. Explain the task and read the questions.
- Ss do the task individually. Go around the class to give help as needed. Then elicit the answers from the class.

2 CONVERSATION

Learning Objective: use the present perfect in a conversation about recent activities

CD 2, Track 40]

- Books closed. Ask: "Where is Orlando? What famous theme parks are there? What space center is there?" (Answers: Florida, Disney World and Universal Studios, NASA's Kennedy Space Center)
- Books open. Set the scene. Carlos is visiting Orlando. His friend Erin wants to show him the city.

No

• Draw this chart on the board:

<u>Activities</u>	Yes
-------------------	-----

- 1. Go to a theme park
- 2. Go shopping
- 3. Visit the space center
- 4. Relax

Ask Ss to copy the chart.

- Explain the task. Ss listen to the audio program and check (✓) Yes if Carlos has done the activities and No if he hasn't.
- Play the audio program and Ss complete the task. Then elicit their answers. (Answers: 1. yes 2. yes 3. yes 4. no)
- Play the audio program again. Ss listen and read along silently.
- Ask these comprehension questions: "When did Carlos arrive in Orlando? Who has he met?" Elicit Ss' answers. (Answers: about a week ago, an astronaut)
- Elicit or explain any new vocabulary.

Vocabulary

I can't wait to: I'm excited about; I'm looking forward to take it easy: relax My feet are killing me!: My feet really hurt!

• Ss practice the conversation in pairs.

🜔 B [CD 2, Track 41]

- Explain the task and read the focus question.
- Play the audio program. Ss listen for the answer individually. Then elicit the answer.

Audio script

Carlos	Thanks, Erin. We can plan something for
	tomorrow.
Erin	Great! Have you been to a Cuban
	restaurant yet?
Carlos	No, I haven't. But I've heard Cuban food
	is delicious. Let's have lunch at a Cuban
	restaurant tomorrow.
Erin	Good idea. I know a great little place on
	Orange Blossom Trail.
Carlos	Cool! Maybe in the evening we can go
	listen to some jazz. Do you know a good
	club?
Erin	Sure, I've been to several. We can go
	to Casey's on Central. I've been there a
	couple of times. It's really good.
Erin	to Casey's on Central. I've been there a

Carlos OK! Sounds like a plan!

Answers

They plan to have lunch at a Cuban restaurant and listen to jazz in the evening.

Have you ever been there? T-64

GRAMMAR FOCUS

Learning Objectives: ask and answer questions using the present perfect with regular and irregular past participles; use already and yet with the present perfect in responses

[CD 2, Track 42]

Present perfect

- Focus Ss' attention on the Conversation on page 64. Ask: "What has Carlos done in Orlando?" Elicit Ss' answers and write them on the board:
 - been to three theme parks.
 - He has been to many stores. been to the Kennedy Space Center.
- Ask: "When did he do these things?" (Answer: sometime in the past week)
- Explain that these sentences are in the present perfect. We use this tense with past actions when the exact time is not important.
- Draw this time line on the board:



Explain that Carlos has been to a theme park sometime in the past week. We don't know the exact time, and it's not important.

- Say: "Carlos said he's been to three theme parks this week." Draw two more X's on the time line and say: "Carlos has been to a theme park three times this week."
- Focus Ss' attention on the Grammar Focus box. Elicit or explain the rules for forming present perfect statements and yes/no questions:

Subject + has/have + past participle.

Has/Have + subject + past participle?

- Point out the placement of yet and already and explain the meaning. Yet goes at the end of present perfect questions and at the end of negative statements. Already goes before the past participle and means "earlier than expected."
- Play the audio program and answer any questions.

- Explain the task and read the examples. Elicit adverbs of frequency such as once, twice, and a couple of times. Then ask different Ss and elicit their answers
- Call on Ss to read the regular and irregular past participles. Then point out the list of irregular past participles in the appendix.

• Ss complete the task individually and compare answers in pairs. Then ask different Ss to write their answers on the board.

Possible answers

- 1. I've cooked dinner every day/four times this week. I haven't cooked dinner this week.
- 2. I've washed the dishes once/five times this week. I haven't washed the dishes this week.
- 3. I've listened to music every day/three times this week. I haven't listened to music this week.
- 4 I've done laundry once/twice this week. I haven't done laundry this week.
- 5. I've gone to a restaurant once/twice this week. I haven't gone to a restaurant this week.
- 6. I've cleaned the house once/twice this week. I haven't cleaned the house this week.

В

- Explain the task and model the first conversation with a S.
- Ss complete the task individually. Encourage Ss to use contractions in their answers. Go around the class and give help as needed. Then elicit Ss' answers.

Answers

- 1. A: Have you done much exercise this week? B: Yes, I've already been to Pilates class four times.
- 2. A: Have you played any sports this month? B: No, I haven't had the time.
- 3. A: How many movies **have** you **been** to this month?
 - B: Actually, I haven't seen any yet.
- 4. A: Have you been to any interesting parties recently?
 - B: No, I haven't gone to any parties for quite a while.
- 5. A: Have you cooked any food this week? B: Yes, I've already made dinner twice.
- 6. A: How many times **have** you **gone** out to eat this week?
 - B: I've eaten at fast-food restaurants a couple of times.

C Pair work

• Ss take turns asking and answering the questions in part B in pairs.

For more practice with present perfect questions, play Hot Potato - download it from the website.

End of Cycle 1

See the Supplementary Resources chart at the beginning of this unit for additional teaching materials and student activities related to this Cycle.

Cycle 2, Exercises 4–12

Learning Objective: use the present perfect and simple past in a conversation about past experiences

CD 2, Track 43]

- Set the scene. Carlos and Erin are discussing where to eat dinner. Elicit ideas and vocabulary from the picture.
- Write this focus question on the board:

What does Carlos learn about Erin?

- Books closed. Play the audio program and Ss listen for the answer. (Answer: She went to college in Miami.)
- Books open. Play the audio program again. Ss read the conversation silently.
- Ss practice the conversation in pairs.

For a new way to practice this Conversation, try the **Moving Dialog** – download it from the website.

5 GRAMMAR FOCUS

Learning Objectives: ask present perfect questions about experiences and answer in the present perfect and simple past; use the present perfect with *for* and *since* to describe past experiences

[CD 2, Track 45]

Present perfect

- Write these questions on the board:
 - 1. Has Carlos ever had a Cuban sandwich?
 - 2. Has Erin ever eaten rice and beans?
- Focus Ss' attention on the Conversation in Exercise 4 and elicit the answers. (Answers: 1. No, he hasn't. 2. Yes, she has.)
- Ask a few *Have you ever* questions around the class (e.g., "Have you ever eaten a Cuban sandwich? Have you ever eaten rice and beans?"). Elicit Ss' answers.
- Write this on the board: Have you <u>ever</u> eaten a Cuban sandwich? (No,) I've <u>never</u> eaten a Cuban sandwich.
- Point out that ever means "at any time in your life." We use it in present perfect questions, but not in answers. *Never* means "not ever," and we use it in present perfect statements.

Simple past

• Ask: "When did Erin eat rice and beans?" Then elicit possible answers (e.g., She ate it several years ago/as a college student.).

B [CD 2, Track 44]

- Explain the task and read the focus question. Encourage Ss to make predictions.
- Play the audio program. Ss listen for the answer. Then elicit the answer from the class.

Audio script

Carlos	So, what would you like to do this afternoon?
Erin	Let's see Have you ever been close to
	an alligator?
Carlos	What? No, I haven't! Why?

- *Erin* There's a new alligator park that I haven't been to yet. I've heard it's very exciting! You can see alligators up close and take pictures with them.
- Carlos OK. Just let me finish my sandwich. Maybe this will be my last meal. . . .
- Erin Haha! Wow. I've never seen you this scared before.

Answer

They decide to go to an alligator park.

- Focus Ss' attention on the Grammar Focus box. Point out that we use the simple past to talk about a specific event in the past.
- Play the audio program.

Α

- Explain the task and model the first conversation with a S.
- Ss complete the task individually. Go around and encourage Ss to use contractions in short answers.
- Elicit the answers. Then Ss practice with a partner.

Answers

- 1. A: Have you ever sung in public?
 - B: Yes, I have. I sang at a friend's birthday party.
- 2. A: Have you ever lost something valuable?
 B: No, I haven't. But my brother lost his cell phone on a trip once.
- 3. A: Have you ever gotten a traffic ticket?
 B: Yes, I have. Once I got a ticket and had to pay \$50.
- 4. A: Have you ever seen a live concert?
 B: Yes, I have. I saw Adele at the stadium last year.
- 5. A: **Have** you ever **been** late for an important event?
 - B: No, I **haven't**. But my sister **was** two hours late for her wedding!

B Pair work

• Explain the task. Then Ss complete it in pairs.

[CD 2, Track 46]

For and since

- Write this on the board: I lived in Miami for four years. I've lived in Miami for four years.
- Elicit or explain the difference. The first sentence is in the simple past. It means "I lived in Miami in the past, but I don't live in Miami now." The second sentence is in the present perfect. It means "I moved to Miami four years ago, and I still live in Miami now."
- Focus Ss' attention on the two expression boxes. Ask: "When do we use *for*? When do we use *since*?"
- Elicit or explain that we use for with periods of time and since with points in time. Elicit other expressions that go with for (e.g., a day/a week/a year), and since (yesterday/last week/2 P.M.).
- Play the audio program.

6 PRONUNCIATION

Learning Objective: sound more natural by linking final /t/ and /d/ sounds in verbs with the vowels that follow

A [CD 2, Track 47]

 Explain the task. Focus Ss' attention on the linked sounds in the example conversations. Then play the audio program.

7 LISTENING

Learning Objective: listen for details about recent events

[CD 2, Track 48]

- Ask: "What's the most interesting thing you've done recently?" Elicit Ss' answers.
- Set the scene and explain the task. Ss listen to find out where Nicole went, what she did there, and whether Tyler had been there before.
- Play the audio program. Ss complete the first column of the chart individually. While they listen, draw the chart on the board. Then elicit the answers and ask Ss to write the answers on the board.
- Play the audio program again. Ss complete the second and third columns of the chart individually. Then elicit the answers.

Audio script

Tyler	Hi, Nicole! Great to see you! What have
	you been up to lately?
Nicole	Hey, Tyler. Well, let's see I went
	shopping at a discount store last week.
	It's called The Sports Discount Center.
	Have you ever shopped there?
Tyler	No, I haven't. What's it like?

С

• Explain the task and model the first sentence. Then Ss complete the task individually. Go over answers with the class.

Answer	'S			
1. for	3. since	5. for	7. for	
2. for	4. for	6. since	8. since	

For more practice with *for* and *since*, play **Run For It!** – download it from the website.

D Pair work

- Explain the task and ask the first question. Elicit different answers with *for* and *since*.
- Ss complete the task in pairs. Go around the class and note any errors. Then write the errors on the board and correct them with the class.

B Pair work

- Explain and model the task. Elicit the linked sounds in the answers (i.e., *cut it, tasted it, tried it, lost it, looked at it*). Ask Ss to repeat the linked sounds.
- Ss work in pairs. They ask and answer the questions. Go around the class and check their use of linked sounds.

Nicole	It's awesome! The prices are always very low, but when something's on sale, it's so cheap you can't believe it.
Tyler	What was on sale?
Nicole	Skateboards. I got a really nice one. It
	has a picture of the city on it.
Tyler	Nice! Will you show it to me sometime? I love skateboard art.
Nicole	Of course I will. And speaking of art, I
	went to the City Museum last week.
Tyler	Oh, nice. I went there once when I was a kid
Nicole	Oh, cool. It's such a beautiful building.
Tyler	Yeah! What kind of art did you see?
Nicole	
INICOle	They had an exhibit of modern Mexican art. It was wonderful.
Tyler	Oh, I love modern art. I definitely want to
Tyler	see that.
Nicole	Well, don't wait too long! The exhibit
, vicoic	ends next week.

Answers

Places Nicole went	What she did there	Has Tyler been there before?
1. The Sports	bought a	
Discount Center	skateboard	No
2. the City Museum	saw modern	Yes
	Mexican art	

3 WORD POWER

Learning Objective: discuss activities using common collocations

Α

- Explain the task. Ss find two phrases in the list that go with each verb. Model the first example (*eat + sushi*). Then elicit other words or phrases that go with *eat* (e.g., *octopus*).
- Elicit or explain any new vocabulary.
- Ss complete the task in pairs. While they work, draw the chart on the board. Then go around the class and give help as needed.
- **Option:** Allow Ss to use their dictionaries.
- Elicit Ss' answers. Ask different Ss to write their answers on the board.

Answers

eat sushi/octopus/lobster/cake

drink iced coffee/chocolate soda/iced tea/ginger ale drive a truck/a sports car/an electric car/a new car lose your phone/your English books/your keys/ your ID

ride a bike/a motorcycle/the train/a skateboard wear a costume/a uniform/a swimsuit/a hat

(Note: Possible answers are italicized.)

- Elicit the past participle forms of the verbs. (Answers: eaten, drunk, driven, lost, ridden, worn)
- For more practice with these collocations, play **Concentration** – download it from the website. Ss match each verb and a phrase to make collocations.

В

- Explain the task.
- Ss complete the task individually or in pairs.
- Elicit Ss' answers.

9 SPEAKING

Learning Objective: ask and answer questions about past experiences

A Group work

• Write these expressions on the board:

Really? Wow! I'm impressed! You're kidding! Point out that we use these expressions to show interest or surprise. Model how to say them. Ss repeat.

- **Option:** Ss find more examples of responses in previous conversations. Practice them as a class.
- Explain the activity and model the example conversation with two Ss. Focus Ss' attention on the

Learning Objective: write an email to someone one hasn't seen recently

Α

- Ask the class: "Who haven't you seen in a long time?" Elicit Ss' answers.
- Explain the task. Then Ss read the example email silently.

1 INTERCHANGE 10

See page T-125 for teaching notes.

picture and ask: "Where was she?" Encourage Ss to make guesses.

- Elicit other follow-up questions and write them on the board.
- Ss complete the activity in small groups. Go around the class and encourage Ss to ask follow-up questions.
- **Option:** Ss get one point for each follow-up question they ask. The S in each group with the most points wins.

B Class activity

- Ss share things they learned about their classmates with the class.
- Ss write their emails individually. Remind Ss to check their use of present perfect and simple past.

B Pair work

• Ss exchange emails in pairs. They imagine they are the "old friend" and write a response.

READING

Learning Objective: skim and read blog posts for specific information

Α

- Books closed. Write Unique Experiences on the board. Elicit or explain that unique means "very unusual" or "one of a kind."
- Ss brainstorm unique experiences in small groups. Then ask different Ss to write them on the board.

TIP

To prepare Ss for a Reading, ask Ss to brainstorm things they already know about the topic.

- Books open. Go over the task. Elicit ideas from the pictures.
- Ss skim the blog posts and complete the task.

Answers

Jennifer Aniston set off the burglar alarm in her house by sleepwalking. Mervyn Kincaid crossed the Irish Sea in a bathtub with an engine.

В

• Elicit, explain, or ask Ss to look up new vocabulary.

Vocabulary

underground: below the ground Guinness Book of Records: a collection of interesting records covering a wide variety of topics, e.g., most expensive pizza, world's tallest man, or most hot dogs eaten in a minute

burglar alarm: a system to alert the people in a house that someone (like a burglar) is moving around inside

sail: to travel in a boat

engine: a motor that powers a vehicle like a boat or a car

raise (v): to collect money from people

charity: a group or organization that helps people who need help

donation: money or goods that are given to help people

TIP

To avoid confusing Ss, only pre-teach the words they need to complete the task. They can look up the other words later.

 Explain the task. Ss read the blog posts and answer the questions. Then go over the answers with the class.

Answers 1. F 2. T 3. T 4. F 5. F 7. T 8. F 6. T

C Group work

• Explain the task and read the discussion questions. Ss discuss the questions in pairs.

End of Cycle 2

See the Supplementary Resources chart at the beginning of this unit for additional teaching materials and student activities related to this Cycle and for assessment tools.



Progress check

SELF-ASSESSMENT

Learning Objectives: reflect on one's learning; identify areas that need improvement

- Ask: "What did you learn in Units 9 and 10?" Elicit Ss' answers.

1 ROLE PLAY

Learning Objective: demonstrate one's ability to ask about and describe a person's appearance

- Read the instructions aloud and explain the task. Student A makes a report about a lost classmate and Student B completes the *Missing person report*. Point out that Student A should not give the name of the classmate. Then Student B guesses the identity of the lost classmate.
- Go over the information in the report. Elicit different things Ss can write in the report.
- Write this example conversation on the board:
 - A: Excuse me, Officer. Can you help me? One of my classmates is lost.
 - B: Sure. Um, is the person a man or a woman?
 - A: A woman.
 - B: OK. I need to know her age. How old is she?

2 SPEAKING

Learning Objective: demonstrate one's ability to identify people by describing what they're wearing, what they're doing, or where they are

A

- Focus Ss' attention on the picture. Ask a S to read the example sentences.
- Ss write sentences about each person individually.
- **Option:** Go around the class and check Ss' work.

Possible answers

Demi is the woman/one with a scarf/in jeans/ wearing a hat.

Adele is the woman/one with blond hair/in the long dress.

Allen is the man/one eating popcorn/in jeans and a T-shirt.

Mia and Derek are the people/ones in sunglasses/ looking at the tablet/sitting in chairs.

- Ss move on to the Progress check exercises. You can have Ss complete them in class or for homework, using one of these techniques:
 - 1. Ask Ss to complete all the exercises.
 - 2. Ask Ss: "What do you need to practice?" Then assign exercises based on their answers.
 - 3. Ask Ss to choose and complete exercises based on their Self-assessment.

A: I think she's 19 or 20.B: All right. And how tall is she?

Model the conversation with a S. The S is person A and you are person B. Whenever the S gives additional information, pretend to write it in the report.

- Ss complete the task in pairs. Then Student B looks around the room and identifies the lost classmate.
- Set a time limit of about three minutes. Then Ss change roles. Go around the class and give help as needed.

TIP

If you don't have enough class time for the speaking activities, assign each S a speaking partner. Then have Ss complete the activities with their partners for homework.

B Pair work

- Write the names Demi, Adele, Allen, and Mia and Derek on the board.
- Books closed. Explain the task. Ss ask questions about the people on the board in pairs (e.g., *Which one is Allen?*). They answer using their memory of the picture. If they have difficulty, they can look at their sentences.
- Model the example conversation with a few Ss. Elicit different ways Ss can answer.
- Ss complete the task.

3 SPEAKING

Learning Objective: demonstrate one's ability to use the present perfect to ask and answer questions about whether things have been done

Α

• Explain the task. Ss imagine they are preparing for three situations. Read the situations and the example.

4 LISTENING

Learning Objectives: demonstrate one's ability to understand descriptions of experiences; demonstrate one's ability to ask and answer questions about one's experiences

A [CD 2, Track 49]

- Set the scene. Alyssa has just met a friend in San Diego and is talking about things she has done.
- Go over the chart and explain any new vocabulary. Then play the audio program. Ss complete the task.

Audio script

- Matthew Alyssa? What are you doing here in San Diego?
- Alyssa Matthew! What a surprise meeting you here! Actually, I'm here because I won a contest, and the prize was one week at the Seaside Resort Hotel, right on the beach.
- Matthew Wow, that's fantastic! Just one night in that hotel costs over \$400. Did the contest pay for your flight to San Diego?
- Alyssa Actually, I'm afraid of flying. I've never flown on a plane. But I didn't need to pay for the train fare from Los Angeles to San Diego and back.
- Matthew That's great.
- Alyssa Yeah, it is. Oh, and I think I saw Mario Lopez here yesterday. You know, the actor.
- Matthew Maybe you did. He was born here, you know.

5 SURVEY

Learning Objective: demonstrate one's ability to use the present perfect, *for*, and *since* to describe one's experiences

Α

• Ss complete the *My answers* column individually. Point out that they should use *for* or *since*.

WHAT'S NEXT?

Learning Objective: become more involved in one's learning

• Focus Ss' attention on the Self-assessment again. Ask: "How well can you do these things now?" • Ss list four things they need to do for each situation.

B Pair work

- Explain the task. Ss exchange lists. Student A asks Student B what he or she has done in each situation. Student B gives responses using *already* or *yet*.
- Ss complete the task in pairs.
 - Alyssa Really? Wow. I'd love to meet him. I've never met a famous person.
 - Matthew Well, keep your eyes open and maybe you will. Famous people sometimes stay at the Seaside Resort Hotel. I've heard that it's very beautiful and that there are lots of cool things to do there.
 - Alyssa Oh, yeah. The hotel activities are lots of fun. I even tried windsurfing.
 - Matthew Oh, awesome!
 - Alyssa Yeah, it was. But I did something stupid. I took my wallet with me and almost lost it. I'm always very careful with my wallet, and I have never lost it. It almost fell into the ocean. Luckily, I caught it.
 - Matthew That was lucky! Well, it sounds like you've really enjoyed your trip.
 - Alyssa For the most part. I mean, I got sunburned as you can see – but I'll remember this trip forever. I've even been posting on a blog. I'll email you the address.
 - Matthew Nice! I look forward to reading it. Well, enjoy the rest of the week. Alyssa Thanks. I will.

Answers

won a contest, stayed in an expensive hotel, gone windsurfing, gotten sunburned, posted on a blog

B Group work

• Ss take turns asking about the events in part A in small groups.

B Class activity

- Model the task. Ask several Ss the first question until one gives the same answer. Explain that you will write that S's name in the *Classmate's name* column.
- Ss go around the room and complete the task.
- Ask Ss to underline one thing they need to review. Ask: "What did you underline? How can you review it?"
- If needed, plan additional activities or reviews based on Ss' answers.

Unit 11 Supplementary Resources Overview

	After the following	You can use these materials	Your students can use these materials
	SB exercises	in class	outside the classroom
	1 Word Power		SS Unit 11 Vocabulary 1–2
	2 Conversation		SS Unit 11 Speaking 1
	3 Grammar Focus	TSS Unit 11 Vocabulary Worksheet	SB Unit 11 Grammar plus, Focus 1
~			SS Unit 11 Grammar 1
Щ			GAME Sentence Stacker (Adverbs
CYCLE			before adjectives)
0			GAME Sentence Runner (Adverbs before
			adjectives and conjunctions)
	4 Listening		
	5 Writing		WB Unit 11 exercises 1–5
	6 Snapshot		
	7 Conversation		SS Unit 11 Speaking 2
	8 Grammar Focus	TSS Unit 11 Extra Worksheet	SB Unit 11 Grammar plus, Focus 2
		TSS Unit 11 Grammar Worksheet	SS Unit 11 Grammar 2–3
			GAME Word Keys (Modal verbs
			can and should)
2	9 Pronunciation		GAME Speak or Swim (Can't
			and shouldn't)
CYCLE	10 Listening		
	11 Speaking	TSS Unit 11 Listening Worksheet	
		TSS Unit 11 Writing Worksheet	
	12 Interchange 11		
	13 Reading	TSS Unit 11 Project Worksheet	SS Unit 11 Reading 1–2
		VID Unit 11	SS Unit 11 Listening 1–3
		VRB Unit 11	SS Unit 11 Video 1–3
			WB Unit 11 exercises 6–10
			·

Key GAME: Online Game VID: Video DVD SB: Student's BookVRB: Video Resource Book

SS: Online Self-studyWB: Online Workbook/Workbook

TSS: Teacher Support Site

My Plan for Unit 11

Use the space below to customize a plan that fits your needs.

With the following SB exercises	l am using these materials in class	My students are using these materials outside the classroom
With or instead of the following SB section	l am using these materials for assessment	

It's a really nice city.

Cycle 1, Exercises 1–5

WORD POWER

Learning Objective: describe places using adjectives

🗛 Pair work

- Books closed. Elicit adjectives that describe places (e.g., *beautiful*, *ugly*) and write them on the board.
- Books open. Ss check (1) the adjectives they listed. Then they read the other words silently.
- Elicit words Ss don't understand or know how to pronounce. Explain or pronounce these words.
- Explain the task and elicit the first example. Pairs complete the matching task.

4. a

CONVERSATION

5. e

6. g

7. c

8. b

• Go over answers with the class.

3. f

Learning Objectives: use adjectives, adverbs, and conjunctions in a conversation about a city

CD 3, Track 1]

Answers

2. d

1. h

- Books closed. Set the scene. Ron is asking Camila about her hometown of Punta Cana, Dominican Republic.
- Ask: "What do you know about the Dominican Republic? Where is it? What's it like?"
- Write this on the board:
 - 1. Weather: OK or great?
 - 2. Beaches: polluted or fantastic?
 - 3. Prices: reasonable or expensive?
- Play the audio program. Ss listen to the audio program to find the answers. Then they compare answers with a partner.
- Go over the answers with the class. (Answers: 1. great 2. fantastic 3. reasonable)
- Books open. Play the audio program again.
- Ss listen and read silently. Then they practice the conversation in pairs. Go around the class and give help as needed.
- For a new way to teach this Conversation, try the **Disappearing Dialog** download it from the website.

In Unit 11, students describe hometowns, cities, and countries, and make recommendations about places to visit. By the end of Cycle 1, students will be able to describe their hometowns using adjectives, adverbs, and conjunctions, and make suggestions about places using *can* and *should*. By the end of Cycle 2, students will be able to make suggestions about places using *can* and *should*.

• Then pairs add two more sets of opposites. Ss may use their dictionaries if they wish. Go over possible answers.

Possible answers

modern/traditional, large/small, hot/cold

- Ask Ss to write the new adjectives in their notebooks and check (🗸) the ones that describe their city or town.
- For more practice matching opposite adjectives, play **Concentration** download it from the website.

B Pair work

• Ss choose two cities or towns that they know and describe them in pairs. Encourage them to use the adjectives in part A.

B [CD 3, Track 2]

- Explain the task and read the focus question.
- Play the audio program. Ss listen for the answer. Then they compare answers in small groups. Go over the answer with the class.

Audio script

Ron	So what kinds of things are there to do in Punta Cana?
Camila	Oh, there's so much to do! There are beautiful beaches, of course. You can go scuba diving, see dolphins, ride a horse on the beach
Ron	Really? I've never ridden a horse on the
Camila	beach. It sounds fun! Anything else? Yes! There are a lot of nightclubs. Dominicans love to dance!
Ron	That's great. I love to dance, too!

Possible answer

There are beautiful beaches and a lot of nightclubs.

• **Option:** Ask Ss: "Would you like to visit Punta Cana? Why or why not?"

3 GRAMMAR FOCUS

Learning Objective: use adjectives, adverbs, and conjunctions to describe cities

CD 3, Track 3]

Adverbs before adjectives

- Focus Ss' attention on the Conversation on page 72. Ask: "What has Ron heard about Punta Cana?" (Answer: It's really beautiful.) Then ask: "How far is it from Santo Domingo?" (Answer: It's not too far.)
- Explain that sometimes we use adverbs like too, really, and pretty to modify adjectives.
- Ask Ss to find more examples of adverbs that modify adjectives in the Conversation and underline them (e.g., *really cool, really clear, pretty reasonable, very interesting*). Elicit other adverbs.
- Focus Ss' attention on the adverbs box. Point out that they are organized from the most to the least.
- Focus Ss' attention on the Grammar Focus box. Point out the position of the adverb and elicit the rule: X is adverb + adjective. X is a/an adverb + adjective + noun.
- Explain that too means "more than you want," so we usually use it with negative adjectives (e.g., too bad, NOT too nice). Also, we cannot use too with an adverb + adjective + noun (e.g., too expensive, NOT a too expensive city).
- Play the audio program.
- **Option:** Focus Ss' attention on part B of the Word Power on page 72. Ss describe a place again, using adverbs + adjectives.

Α

- Explain the task. Ss match the questions with the answers.
- Go over answers with the class. Then Ss practice the conversations in pairs.

Answers

1.e 2.d 3.a 4.b 5.c

For practice asking questions about cities, play **Twenty Questions** – download it from the website.

[CD 3, Track 4]

Conjunctions

- Focus Ss' attention on the first sentence in the second Grammar Focus box. Ask: "Are big and nice positive or negative?" (Answer: Both are positive.)
- Point out that we use *and* to connect two positive or two negative ideas. Elicit a sentence with two negative ideas (e.g., *The city is ugly, and the weather is terrible.*). Ask: "What punctuation comes before *and*?" (Answer: a comma)

- Focus Ss' attention on the other three sentences. Ask: "Are they positive + positive, negative + negative, or positive + negative?" (Answer: positive + negative) Explain that we use *but*, *though*, and *however* to connect a positive idea with a negative idea.
- Tell Ss to look at the position of but, though, and however. Ask: "How are though and however different from but?" (Answer: But is in the middle of the sentence. Though and however are at the end.)
- Ask: "What punctuation comes before each conjunction?" (Answer: a comma) Point out that *and* and *but* connect two complete sentences.
- Play the audio program.

В

- Explain the task and model the first answer. Ss complete the task individually. Go around the class and check Ss' use of punctuation.
- Ask different Ss to write their answers on the board. Go over answers with the class.

Answers

- 1. Kyoto is very nice, and everyone is extremely friendly.
- 2. The streets are crowded during the day. They're very quiet at night, though.
- 3. The weather is nice. Summers get pretty hot, however.
- 4. You can rent a bicycle, but it's expensive.
- 5. It's an amazing city, and I love to go there.

C Group work

• Write these topics on the board:

People	Food	Shopping
Weather	Crime	Things to do

- Explain the task and ask two Ss to read the example conversation. Point out that Ss can discuss the topics on the board.
- Ss complete the task. Ask Ss to name the negative statement in each description.
- Go around the class and note any errors. Then write them on the board and ask Ss to correct them.

TIP

To check if Ss have understood the grammar, write their errors on the board. Then ask Ss to correct them. **Learning Objective:** listen for details about people's hometowns

A [CD 3, Track 5]

- Books closed. Set the scene. Abby and Christopher are talking about their hometowns.
- Books open. Explain the task. Play the audio program and Ss circle the correct words.
- Ss compare answers in pairs. Then go over answers.

Audio script

1.

- Man So tell me about your hometown, Abby.
- Abby Well, not many people live there, but it's actually a fairly large town. It has some large farms, a river, two lakes, and even a mountain.
- Man Do you like those kinds of things?
- Abby Oh, yes. I love nature. I think it's extremely beautiful. And the fresh food from the farms is delicious.
- Man Is it an expensive town?
- Abby No, it's very cheap.
- Man It sounds like a great place.
- Abby It was OK growing up, but I couldn't live there now.
- Man Really? Why?
- Abby It's too quiet for me. I've lived in the city for a long time now. I like to hear the sounds of cars and people and things around me.

5 WRITING

Learning Objective: write an article about interesting places to visit in one's hometown

Α

- Explain the task. Then Ss read the example silently.
- Ss write their article in class or for homework.

Cycle 2, Exercises 6–13



Learning Objective: discuss popular places to visit

- Books closed. Write the six countries from the Snapshot on the board. Ask: "Which country would you like to visit? Why?"
- Books open. Ss read the Snapshot. Elicit or explain any new vocabulary.

Vocabulary

The Grand Canyon: a steep canyon created by a river in the western U.S.

2.	
Woman	Where did you grow up, Christopher?
Christopher	I grew up in a city. So I guess you could say my hometown isn't really a <i>town</i> – it's a city. For me, it's a really stressful place, though.
Woman	Why do you say that?
Christopher	Well, for one thing, it's too crowded. The
	streets and the subways are full of people day and night.
Woman	Really? Is it a polluted place?
Christopher	I wouldn't say that. But it's not very clean.
Woman	Like many cities, I guess.
Christopher	Right. And like many cities, it's somewhat expensive. My parents still live there, and they always talk about the high prices.

Answers

Abby's hometown a fairly large town extremely beautiful very cheap

Christopher's hometown a really stressful place too crowded not very clean

B [CD 3, Track 6]

- Explain the task. Play the audio again.
- Ss write another adverb they hear in the chart. Check the answers.

Answers

Abby's hometown Christoph <u>too</u> quiet <u>somewha</u>

Christopher's hometown somewhat expensive

B Pair work

• Explain the task. Ss complete the task in pairs.

End of Cycle 1

See the Supplementary Resources chart at the beginning of this unit for additional teaching materials and student activities related to this Cycle.

The Louvre: the world's largest museum The pyramids at Giza: a wonder of the ancient world

The Colosseum: a famous stadium of ancient Rome **Sugarloaf Mountain:** a famous mountain with panoramic views

Taj Mahal: a famous building built to contain an emperor's wife's tomb

• Explain the tasks. Ss complete the tasks individually. Then they discuss their answers in small groups.

Learning Objective: use *can* and *should* in a conversation about sightseeing suggestions

A [CD 3, Track 7]

- Books closed. Set the scene. Two friends are talking about a city. Ask: "What city is it?" Play the first part of the audio program and Ss listen for the answer. (Answer: Mexico City)
- Write these focus questions on the board:
 - 1. What's the Museum of Anthropology like?
 - 2. What are the Diego Rivera murals like?
 - 3. How many kinds of street food does Claudia recommend?
- Play the rest of the audio program. Then elicit Ss' answers to the questions on the board. (Answers: 1. amazing 2. incredible 3. three)
- Books open. Play the audio program again and Ss read the conversation silently. Elicit or explain any new vocabulary.
- Ss practice the conversation in pairs.

8 GRAMMAR FOCUS

Learning Objective: ask for recommendations and make suggestions about places using *can* and *should*

CD 3, Track 9]

Can and should

• Focus Ss' attention on the Conversation in Exercise 7. Ask: "How does Jason ask for advice about Mexico City?" Write his question on the board:

<u>Can you tell</u> me a little about Mexico City?

• Ask: "How does Claudia suggest what to see?" Elicit the answers and write them on the board:

You should definitely visit... You shouldn't miss the ... You can...

- Point out that *can* and *should* are modals. They show a speaker's attitude or "mood." People use *can* and *should* to ask for and give advice.
- Elicit or explain the rule for using *can* and *should* in Wh-questions and statements:

Wh-question + modal + subject + verb?

Subject + modal (+ not) + verb

Point out that modals do not take a final -s.

• Focus Ss' attention on the Grammar Focus box and play the audio program.

Vocabulary Anything else?: Is

Anything else?: Is there anything more? you shouldn't miss: you should see

B [CD 3, Track 8]

• Explain the task and read the focus questions. Play the audio program. Elicit Ss' answers.

Audio script

	Where are you from again, Jason? I'm from Montreal, Canada.
Claudia	Oh! I've always wanted to go there.
	What's it like? What can you do there?
Jason	Well, there's a lot to do. Visitors should
	definitely plan to spend a day visiting
	museums. At Space for Life, you can
	learn a lot about nature and the world.

Answers

He's from Montreal, Canada. You should definitely visit Space for Life.

Α

- Explain the task and model the first conversation with a S. Ss complete the task individually.
- Go over answers with the class. Then Ss practice the conversations in pairs.

Answers

- A: I can't decide where to go on my vacation.
 B: You should go to Morocco. It's my favorite place to visit.
- A: I'm planning to go to Puerto Rico next year. When do you think I **should** go?
 - B: You **can** go anytime. The weather is nice almost all year.
- 3. A: **Should** I rent a car when I arrive in New York? What do you recommend?
 - B: No, you **should** definitely use the subway. It's fast and not too expensive.
- 4. A: Where **can** I get some nice jewelry in Istanbul?
 - B: You **shouldn't** miss the Grand Bazaar. It's the best place for bargains.
- 5. A: What **can** I see from the Eiffel Tower?
 - B: You can see all of Paris, but in bad weather you can't see anything.

В

- Explain the task and read the questions. Ss complete the task individually. Then they compare answers in pairs.
- Elicit answers from the class.

PRONUNCIATION

Learning Objective: sound more natural when pronouncing *can't* and *shouldn't*

CD 3, Track 10]

- Books closed. Play the audio program. Ask: "What do you notice about the pronunciation of t in can't and shouldn't?" (Answer: It is not strongly pronounced.)
- Books open. Play the audio program again. Ss listen and repeat. Go around the class and check their pronunciation of *can't* and *shouldn't*.

10 LISTENING

Learning Objective: listen for details about suggested things to do in major world cities

A [CD 3, Track 12]

- Books closed. Write *Japan* on the board. Ask: "What do you know about this country?" Elicit Ss' answers.
- Books open. Explain the task. Ss listen for the names of three countries. Play the audio program, pausing after each country. Ss write the names of the countries in the chart individually. Elicit Ss' answers.
- Explain the task. Play the audio program again. Ss complete the chart individually. Then they compare answers in pairs. Elicit answers from the class.

Audio script

- Japan has several big islands and many smaller islands. The largest city is Tokyo. There are many beautiful Buddhist temples in Japan. Visitors should try Japanese food, especially sashimi, which is raw fish. And here's a fun fact: the highest mountain in Japan is Mount Fuji.
- 2. Argentina is a large country in South America. The largest city is Buenos Aires. People visiting Buenos Aires shouldn't miss the downtown area. Many interesting people gather in this area. Argentina is also a good place to buy leather. And by the way, the people there all speak Spanish.

11 SPEAKING

Learning Objective: describe a place using *can* and *should*

Group work

• Explain the task and ask three Ss to read the example conversation. Go over the discussion questions.

12 INTERCHANGE 11

See page T-126 for teaching notes.

B [CD 3, Track 11]

• Explain the task. Play the audio program, and Ss circle the modal verb. Then elicit the correct answers.

Answers			
1. can't 2	2. should	3. can	4. shouldn't

3. The capital of Turkey is Ankara, but its largest city is Istanbul. There are many colorful markets in Istanbul where visitors should definitely buy some souvenirs. Then they should try the delicious Turkish street food. They should also try Turkish coffee. It's thick, dark, and delicious. Most of Turkey is in Asia, but a small part is in Europe.

Answers		
Country	Largest city	What visitors should see or do
1. Japan	Tokyo	go to temples; eat Japanese food, especially sashimi
2. Argentina	Buenos Aires	see the downtown area; buy leather
3. Turkey	Istanbul	go to markets and buy souvenirs; try Turkish street food and coffee

B [CD 3, Track 13]

• Explain the task and read the focus question. Play the audio program, and Ss listen for the answers.

Answers

- 1. Japan's highest mountain is Mount Fuji.
- 2. Argentineans speak Spanish.
- 3. Most of Turkey is in Asia.
- **Option:** Brainstorm additional discussion questions with the class. Write them on the board.
- Ss complete the activity in small groups.

13 READING

Learning Objective: scan and read for specific information about places

Α

- Books closed. Write these questions on the board:
 - 1. When on vacation, do you ever write to people?
 - 2. Do you send emails, texts, or postcards?
 - 3. Who do you write to?
 - 4. What do you write about?

Ss discuss the questions in pairs. Then elicit their answers.

- Books open. Write Barcelona, Cartagena, and Bangkok on the board. Then go over the task. Ss complete the task individually.
- Ss skim the emails to check their guesses.

Answers

famous for small plates of food: Barcelona a good place to ride your bike at night: Bangkok

• Ask Ss to underline any new vocabulary and look it up before class. Elicit or explain any words Ss cannot find.

Vocabulary

church: a place where people go to practice their religion

tapas: small plates of Spanish food **district:** a specific area of a country or town **salsa steps:** the movements of the South American dance called *salsa* **mangrove:** a tropical tree found near water **bike path:** a special part of the road for people

riding bikes

For a new way to teach the vocabulary in this Reading, try **Vocabulary Mingle** – download it from the website.

В

- Explain the task and go over the activities in the chart. Tell Ss to only check (
) the cities first. Model the first example. Tell Ss to look quickly through the emails for words related to swim with sharks. Ss complete the task individually.
- Tell Ss to look through the emails in detail for specific examples. Ss complete the task individually. Then they go over answers in pairs.
- Ask different Ss to write their answers on the board, using sentences with can (e.g., You can swim with sharks in Bangkok.).

Answers

- 1. Bangkok: surf or swim with sharks
- 2. Barcelona: La Sagrada Familia
- 3. Bangkok: pad thai a spicy noodle dish
- 4. Cartagena: old dance club
- 5. Cartagena: canoe tour of a mangrove forest
- 6. Barcelona: tapas

C Pair work

- Read the discussion questions. Ss discuss them in pairs.
- For a new way to practice reading for specific
- information, try the **Reading Race** download it from the website.

End of Cycle 2

See the Supplementary Resources chart at the beginning of this unit for additional teaching materials and student activities related to this Cycle.

Unit 12 Supplementary Resources Overview

1			
	After the following SB exercises	You can use these materials in class	Your students can use these materials outside the classroom
	1 Snapshot		SS Unit 12 Vocabulary 1 GAME Spell or Slime (Common
			health complaints)
–	2 Conversation		SS Unit 12 Speaking 1
	3 Grammar Focus		SB Unit 12 Grammar plus, Focus 1
CYCLE			SS Unit 12 Grammar 1
	4 Pronunciation		
	5 Interchange 12		
	6 Discussion		WB Unit 12 exercises 1–4
	7 Word Power	TSS Unit 12 Extra Worksheet	SS Unit 12 Vocabulary 2
		TSS Unit 12 Vocabulary Worksheet	GAME Speak or Swim (Containers)
			GAME Name the Picture (Containers)
	8 Conversation		SS Unit 12 Speaking 2
	9 Grammar Focus	TSS Unit 12 Grammar Worksheet	SB Unit 12 Grammar plus, Focus 2
2			SS Unit 12 Grammar 2
			GAME Sentence Runner (Suggestions)
CYCLE	10 Listening	TSS Unit 12 Listening Worksheet	
0	11 Role Play		
	12 Writing	TSS Unit 12 Writing Worksheet	
	13 Reading	TSS Unit 12 Project Worksheet	SS Unit 12 Reading 1–2
		VID Unit 12	SS Unit 12 Listening 1–3
		VRB Unit 12	SS Unit 12 Video 1–3
			WB Unit 12 exercises 5–8

With or instead of the following SB section	You can also use these materials for assessment
Units 11–12 Progress Check	ASSESSMENT PROGRAM Units 11–12 Oral Quiz
	ASSESSMENT PROGRAM Units 11–12 Written Quiz
	·

Key GAME: Online Game VID: Video DVD SB: Student's BookVRB: Video Resource Book

SS: Online Self-studyWB: Online Workbook/Workbook

TSS: Teacher Support Site

My Plan for Unit 12

Use the space below to customize a plan that fits your needs.

With the following SB exercises	l am using these materials in class	My students are using these materials outside the classroom
With or instead of the following SB section	l am using these materials for assessment	



Cycle 1, Exercises 1–6

SNAPSHOT

Learning Objective: identify and discuss common health problems

- Books closed. Elicit common health problems from the class and write them on the board.
- Books open. Ss compare their ideas with the Snapshot. Explain any new vocabulary, using gestures if needed.
- Explain the tasks. Ss complete the tasks in small groups. Go around the class and give help as needed.

2 CONVERSATION

Learning Objective: use adjective + infinitive and noun + infinitive in a conversation about advice for a health problem

A [CD 3, Track 14]

- Ss cover the text and look at the picture. Elicit or explain vocabulary. Ask: "What health problem do you think Keith has? How do you know?"
- Play the first part of the audio program. Ss listen to check the answer. (Answer: a cold)
- Write this focus question on the board:

What does Mila suggest for Keith's cold?

- Play the audio program and ask Ss to listen for the answer. Elicit the answer. (Answer: garlic tea)
- Elicit or explain any new vocabulary.

Vocabulary

get some rest: relax or sleep Have you taken anything for your cold?: Have you taken any medicine? chop up: cut into small pieces Yuck!: an expression of dislike, especially about food

- Play the audio program again. Ss listen and read silently.
- Ss practice the conversation in pairs. Go around the class and give help as needed.

TIP

To encourage Ss to look at each other while practicing Conversations, ask them to stand up and face each other. This also makes the conversation more active and natural. In Unit 12, students state health problems and give advice, and ask for advice and give suggestions about health products. By the end of Cycle 1, students will be able to state health problems and give advice using adjective + infinitive and noun + infinitive. By the end of Cycle 2, students will be able to ask for advice and give suggestions about health care products using *can*, *could*, and *may*.

- Ask the class: "How many of you have had a headache recently? Raise your hands." Ask about each health problem. Count the number of Ss who have had each one.
- For a new way to practice the vocabulary in this Snapshot, try **Vocabulary Steps** – download it from the website. Ss rank the health problems according to most/least serious or most/least common.

B [CD 3, Track 15]

- Read the task and focus question. Ask Ss to make predictions. Write their ideas on the board.
- Play the audio program. Ss listen for the answers individually. Then elicit answers from the class.

Audio script

1. Keith	[coughs]
Woman	That cold sounds pretty bad, Keith!
Keith Woman	Yeah, it is, Mrs. Gray. Don't get too close. Well, you know, it's important to drink a
	lot of liquids. Can I get you some orange juice? I have some in the refrigerator.
Keith 2.	Oh, OK. That sounds good. Thanks a lot.
Man	How's that cold, Keith?
Keith	Not so good. [sneezes] I've still got it.
Man	Oh, too bad. Well, listen, it's a good idea to take some cold medicine. And you should take a long, hot bath.
Keith	You're right. Maybe I should. Thanks for the advice.

Answers

The woman suggests orange juice. The man suggests cold medicine. He also says Keith should take a long, hot bath.

3 GRAMMAR FOCUS

Learning Objective: ask for and give advice using adjective + infinitive and noun + infinitive

[CD 3, Track 16]

- Books closed. Write these sentences on the board: You should get some rest. You should drink garlic tea.
- Point out that these sentences give suggestions with should. We can also give suggestions using an adjective or a noun followed by an infinitive. Cross out the words You should and replace them with It's important to and It's helpful to.
- Books open. Focus Ss' attention on the Grammar Focus box. Elicit the rule for forming adjective or noun + infinitive structures: It's important/helpful/a good idea to + verb.
- Focus Ss' attention on the Conversation on page 78. Ask Ss to underline the two examples of adjective or noun + infinitive structures.
- Play the audio program.
- **Option:** Present additional positive adjective or noun + infinitive structures (e.g., *It's useful to ..., It's best to ..., It's essential to ...)* and also negative infinitives (e.g., *It's important not to ..., It's best not to ...).*

Α

- Explain the task. Ss read the problems and advice silently. Use the picture or gestures to explain new vocabulary (e.g., *a sore throat, a fever, a toothache, a burn*).
- Read the first problem. Elicit different pieces of advice.

4 PRONUNCIATION

Learning Objective: sound more natural by reducing to in conversation

A [CD 3, Track 17]

- Model the reduction of *to*. Then play the audio program. Ss listen for the reduction of *to*.
- Play the audio program again. Ss take turns practicing the conversation in pairs.

TIP

If you are concerned about your pronunciation and intonation, always use the audio program to present material. • Ss complete the task individually. Then go over answers with the class.

Possible answers

4	C I
Ί.	c, e, f, h
2.	a, c, i
3.	d, f, h
4.	a, b, h
5.	a, c, h, i
6.	a, c, h, i, j

- 7. a, b, c, h, i, j
- 8. g, i

B Group work

- Explain the task. Then model the example conversation with two Ss.
- Ss take turns giving advice in small groups. Go around the class and check their use of adjective or noun + infinitive structures.

TIP

Use your fingers to help Ss self-correct their errors. For example, if the error is in the fourth word in a sentence, show four fingers and point to the fourth finger.

С

- Explain the task and elicit endings for the first example. Write them on the board.
- Ss complete the task individually. Go around the class and give help as needed.
- For a new way to practice the vocabulary in this Grammar Focus, try **Mime** – download it from the website.

B Pair work

- Explain the task. Ss work in pairs. They ask for and give advice using their sentences from part C of Exercise 3. Ask a few pairs of Ss to model the task.
- Ss complete the task in pairs. Go around the class and check their reduction of to. Then elicit the most popular advice for each problem.

INTERCHANGE 12

See page T-127 for teaching notes.

DISCUSSION

Learning Objective: ask for and give advice using adjective + infinitive and noun + infinitive

A Group work

- Books closed. Ask: "What should you do when you forget someone's name?" Elicit Ss' answers, encouraging them to use should, adjective + infinitive, or noun + infinitive.
- Books open. Explain the task and ask different Ss to read the example situations. Elicit or explain any new vocabulary. Then ask three Ss to read the example conversation.
- Ss discuss the situations in small groups. Go around the class and write down any errors you hear.
- Cycle 2, Exercises 7–13

WORD POWER

Learning Objective: match types of containers to health care products

Δ

- Books closed. Write the names of the various products from the Word Power on the board. Ask Ss which ones they use. Elicit or explain any new vocabulary.
- Option: Bring some of the products to class (e.g., toothpaste, deodorant). Elicit the vocabulary.

TIP

To teach the vocabulary for small everyday objects, bring the actual objects to class.

- Books open. Focus Ss' attention on the picture. Elicit or present the words for containers.
- Ss complete the task individually.
- Go over answers with the class. Point out that we don't stress the word of.

Answers

- 1. a **bottle** of pain medicine
- 2. a **box/pack** of bandages
- 3. a **bag** of cough drops
- 4. a **stick** of deodorant
- 5. a **jar** of face cream
- 6. a **can** of shaving cream
- 7. a **box/pack** of tissues
- 8. a tube of toothpaste

- Write the most common errors on the board. Ask Ss to correct them in pairs.
- For a new way to practice this Discussion, try the **Onion Ring** technique – download it from the website.

B Class activity

• Read the question to the class. Elicit Ss' answers. Encourage Ss to ask follow-up questions.

End of Cycle 1

See the Supplementary Resources chart at the beginning of this unit for additional teaching materials and student activities related to this Cycle.

B Pair work

- Explain the task and ask a S to read the model sentence. Point out that Ss can include any items (e.g., foods).
- Ss work in pairs. Then Ss write their ideas on the board.

Possible answers

- 1. a bottle of vitamins/shampoo/juice
- 2. a box of herbal tea/cereal/candy
- 3. a bag of breath mints/potato chips/rice
- 4. a stick of gum/butter
- 5. a jar of coffee/mayonnaise/jam
- 6. a can of hair spray/foot spray/soda
- 7. a pack of lozenges/gum/mints
- 8. a tube of ointment/hand cream/hair gel

C Pair work

• Read the question. Ss complete the task in pairs.



8 CONVERSATION

Learning Objective: use *can*, *could*, and *may* for requests and suggestions in a conversation about suggestions for health problems

A [CD 3, Track 18]

- Books closed. Ask: "Where do you think the speakers are?" Play the audio program and Ss listen for the answer. Elicit the answer. (Answer: a pharmacy)
- Books open. Ss cover the text and look at the picture. Then ask: "What problems do you think the man has?" Encourage Ss to guess. Then play the audio program and elicit the answers. (Answers: a backache, sore muscles, a bad cough (his wife), insomnia)
- Ask: "What four things does the pharmacist suggest?" Play the audio program again. Ss listen for the answers. Elicit the answers. (Answers: a heating pad, cream, cough drops, chamomile tea)
- **Option:** Ss work in two groups. Group A listens for the problems the man talks about. Group B listens for the things the pharmacist suggests. Then they share information.
- Ss uncover the text. Then they read the conversation silently.
- Ss stand and practice the conversation in pairs. Encourage them to role-play the conversation, as if they are in a pharmacy.

9 GRAMMAR FOCUS

Learning Objective: ask for advice and give suggestions using *can*, *could*, and *may*

- [CD 3, Track 20]
 - Explain that it's impolite to say *Give me* or *I want* when asking for things in a store. People usually use modal verbs such as *can, could*, and *may*.
 - Focus Ss' attention on the Conversation in Exercise 8. Ask: "How did Mr. Peters ask for things?" Ask Ss to underline the examples. (Answers: Could I have ...? Can you suggest ...? May I have ...? ... what do you suggest?)
 - Focus Ss' attention on the example questions in the first column of the Grammar Focus box. Point out that the first question (*Can/May I help you?*) is an offer of help. The other three questions are requests for help. Explain that people can use *can, could*, and *may* to make a request, but *may* is the most formal.
 - Elicit the rule for questions with modals: Modal + subject + verb?
 - Focus Ss' attention on the three ways to make suggestions in the second column. Ask Ss to find similar examples in the Conversation in Exercise 8 and underline them twice.

For a new way to practice this Conversation, try **Say** It with Feeling! – download it from the website.

B [CD 3, Track 19]

- Write these phrases on the board:
- tired eyes a headache insomnia
- Ask: "What problem does the customer have?" Play the audio program. Ss listen to find the answer. (Answer: a headache)
- Explain the task and read the focus question. Then play the audio program again. Elicit the answer.

Audio script

Pharmacist	Excuse me. Yes? How can I help you? What do you suggest for a headache?
Pharmacist	Well, you should take some pain medication. And it's important to see a doctor if it doesn't go away.
Customer	Oh, and where is the pain medication?
	Right over there, near the door. Thanks a lot.

Answer

She wants some pain medication.

- Play the audio program.
- Explain the task and model the first conversation with a S.
- Ss circle the correct modal verbs individually. Then they compare answers in pairs.

Answers

- 1. A: **Can** I help you?
- B: What do you **suggest** for dry skin?
- A: Why don't you **try** this lotion? It's excellent. B: OK. I'll take it.
- 2. A: May I have something for itchy eyes?
- B: Sure. You **could** try a bottle of eyedrops.
- 3. A: Could I have a box of bandages, please?B: Here you are.
 - A: And what do you **suggest** for insomnia? B: You **should** try this herbal tea. It's very
 - relaxing.
 - A: OK. Thanks.
- Ss practice the conversations in pairs.
- For a new way to practice the conversations in this
- Grammar Focus, try the **Substitution Dialog** download it from the website. Ss replace the health problems and suggestions with ideas of their own.

Learning Objective: listen for specific information about health problems and health care products

CD 3, Track 21]

- Explain that four people are going to talk about their problems and someone will offer advice. Draw Ss' attention to the chart. Then play the audio program. Ss listen for the problems and write them in the chart.
- Play the audio again and have Ss write the advice in the correct column.

Audio script

1. John Sama	antha	Oh! I just know I'm going to fail! What's bothering you, John?
John		Oh, sorry, Samantha. I'm really stressed. I have my final exam in math tomorrow.
Sama	antha	Don't worry, John. You'll do fine on the test. For now, I think you should take a break. Let's go get some ice cream. I'll buy it.
2.		
Ashle	ν	Those cookies smell so good!
Man	- J	I know, they do. But they're not ready yet.
Ashle	ey.	Not ready? I'm so hungry! And now the whole apartment smells like delicious cookies. Ooh! My stomach hurts!
Man		I'm sorry, Ashley. I made a nice salad, too. It's in the refrigerator. You should have some.
3.		
Brand	don	I'm really happy about my report. It's really good.

Woman	I'm sure it is, Brandon. Hey, do you know your eyes are all red?
Brandon	Are they? Sometimes they get red when I spend a lot of time on the computer.
Woman	Don't you use eyedrops? You should. I think I have some in my bag.
4.	, ,
Don	Rachel? Rachel?
Rachel	Huh? Oh, sorry, Don. I was thinking about my vacation. I leave tomorrow for Gramado in Brazil, you know.
Don	Oh, right, that's a beautiful town. I'm sure you're excited.
Rachel	I really am. I'm so excited, it's difficult to work.
Don	Well, it's already 3:00. You should go home now and start getting ready.
Rachel	Really? Thanks, Don!

• Ss go over their answers in pairs. Then go over answers with the class.

Answers		
1. John	Problem He is stressed about his final exam.	Advice He should take a break.
2. Ashley	She is hungry and the cookies aren't ready.	She should have some salad.
3. Brandon	His eyes are red from spending time on the	He should use eyedrops.
4. Rachel	computer. She is excited about her trip and can't work.	She should go home.

11 ROLE PLAY

Learning Objective: use *can, could,* and *may* for requests and suggestions in a conversation about a health problem

• Set the scene and explain the task. Ss work in pairs. Student A is a customer in a drugstore, and Student B is a pharmacist. The customer asks for six things and the pharmacist makes suggestions.

12 WRITING

Learning Objectives: write a blog post giving health advice; respond to a blog post

A

- Ask: "Do you ever feel stressed? What can you do to help relax?" Elicit ideas from the class.
- Ss read the blog post suggestions silently. Elicit or explain any new vocabulary.

- **Option:** If Ss need help getting started, refer them to the first few lines of the Conversation on page 81.
- Ss complete the role play in pairs.
- Ss change roles. Go around the class and take notes on their grammar, pronunciation, fluency, and ideas.

For a new way to teach this Role Play, try **Time Out!** – download it from the website.

В

• Explain the task. Ss complete the task individually in class or for homework.

C Group work

• Explain the task. Then Ss complete the task in small groups. Groups share their most interesting suggestions with the class.

13 READING

Learning Objective: skim for the main idea and read for details in an article about natural medicine

• Focus Ss' attention on the article. Tell Ss to look at the title and pictures. Elicit Ss' ideas about what they think they will learn about in the article.

Α

- Explain the task. Tell Ss to skim the article for the answer. Point out that they shouldn't worry about any new vocabulary.
- Allow about three minutes for Ss to complete the task. Then Ss check the best description of the article. Elicit the answer.

Answer

The article gives information and facts.

В

• Present or ask Ss to look up key vocabulary from the reading.

TIP

To save time, have Ss look up the vocabulary in a dictionary before class. To encourage peer teaching, assign each S a few words to look up. Then have them teach each other the words in class.

Vocabulary

rain forest: a tropical forest
research: scientific discoveries
appointment: a scheduled meeting with
someone, often a dentist or doctor
remedy: a treatment or substance that cures
an illness
village: a group of houses and shops that is
smaller than a town

gel: a thick substance that is part liquid and is clear, unlike cream

- Explain the task. Then answer the first question and identify the paragraph as a class.
- Ss complete the task individually and compare answers in pairs. Go around the class and check their answers. Help Ss with pronunciation as needed.

Ansv	vers					
1. C	2. D	3. B	4. C	5. D	6. B	

• **Option:** Ss read the article again and underline any words they still don't know. Explain the words.

C Group work

• Ss discuss the question in small groups. Go around the class and help with vocabulary as needed. Then elicit Ss' answers. (Possible answers: They're a source of oxygen, wood, rubber, and food. They're a home for many animals.)

End of Cycle 2

See the Supplementary Resources chart at the beginning of this unit for additional teaching materials and student activities related to this Cycle and for assessment tools.



SELF-ASSESSMENT

Learning Objectives: reflect on one's learning; identify areas that need improvement

- Ask: "What did you learn in Units 11 and 12?" Elicit Ss' answers.

Learning Objective: demonstrate one's ability to listen to and understand a description of a city and compare it to one's hometown using adjectives, adverbs, and conjunctions

A [CD 3, Track 22]

- Set the scene and explain the task. Megan is talking about Honolulu, her hometown. Ss listen and write the size of the city, weather, prices of things, and what she says about Waikiki Beach in their chart.
- Play the audio program once or twice. Ss listen and complete the chart.

Audio script

- Man So, you're from Hawaii, Megan?
- Megan That's right.
- Man Where in Hawaii?
- Megan I'm from Honolulu on the island of Oahu.
- Man Wow! Honolulu! That's a fairly big city, isn't it?
- Megan No, not really. It's not too big.
- Man The weather is great, though. Right? Megan Oh, yes. It is. It's very comfortable the whole year. Warm, but not too hot.

2 ROLE PLAY

Learning Objectives: demonstrate one's ability to ask questions about hometowns; demonstrate one's ability to describe one's hometown and give suggestions for sightseeing

- Explain the task. Ss work in pairs. Student A is planning to visit Student B's hometown and asks questions about it. Student B answers the questions.
- Go over the possible questions. Model the example conversation with a S.

- Ss move on to the Progress check exercises. You can have Ss complete them in class or for homework, using one of these techniques:
 - 1. Ask Ss to complete all the exercises.
 - 2. Ask Ss: "What do you need to practice?" Then assign exercises based on their answers.
 - 3. Ask Ss to choose and complete exercises based on their Self-assessment.
 - Man I've heard that Honolulu is an expensive city. Is that true?
 - MeganWell, yes, it is pretty expensive. Rents are
high and food is expensive, too. That's
because everything comes in from the
mainland.ManWhat's that beach in Honolulu?
 - Megan Well, Waikiki Beach is really famous. That's where all the tourists go. Man Yeah, that's it. Waikiki Beach.
- Go over answers with the class.

Answers

 size of city weather 	not too big very comfortable; warm but
	not too hot
3. prices of things	pretty expensive
4. Waikiki Beach	really famous

В

- Explain the task. Ss write sentences comparing Honolulu with their hometowns. Point out the conjunction, adjectives, and adverbs in the example.
- Ss write sentences individually. Then they compare their sentences in pairs.
- Ss practice the role play in pairs. Then they change roles and practice again. Go around the class and give help as needed.

DISCUSSION

Learning Objective: demonstrate one's ability to ask for and give suggestions and advice

A Group work

- Explain the task and model the example conversation with two Ss.
- Ss write advice and remedies for the problems individually. Go around the class and give help as needed.

4 SPEAKING

Learning Objective: demonstrate one's ability to give advice

A Group work

- Set the scene. The three problems are from an advice column.
- Ss read the problems silently. Then elicit or explain any new vocabulary.

WHAT'S NEXT?

Learning Objective: become more involved in one's learning

• Focus Ss' attention on the Self-assessment again. Ask: "How well can you do these things now?"

- Ss compare their ideas in small groups. Encourage Ss to use expressions of advice (e.g., it's useful to, it's helpful to, you should).
- Go around the room and check Ss' use of adjective + infinitive and noun + infinitive.

B Group work

- Read the questions and explain the task.
- Ss discuss the questions in small groups. Encourage them to add follow-up questions.
- Explain the task. In small groups, Ss suggest advice for each problem and choose the best advice. Model the example conversation with two Ss.
- Ss complete the task.

B Class activity

- Ask different Ss to share their group's advice.
- Ask Ss to underline one thing they need to review. Ask: "What did you underline? How can you review it?"
- If needed, plan additional activities or reviews based on Ss' answers.

Unit 13 Supplementary Resources Overview

1			
	After the following SB exercises	You can use these materials in class	Your students can use these materials outside the classroom
	1 Snapshot		SS Unit 13 Speaking 1
	2 Conversation		SS Unit 13 Speaking 1
CYCLE 1	3 Grammar Focus		 SB Unit 13 Grammar plus, Focus 1 SS Unit 13 Grammar 1 GAME Say the Word (So, too, neither, either, and describing food) GAME Sentence Runner (So, too, neither, either) GAME Sentence Stacker (So, too, intermediate and and and and and and and and and and
			neither, either)
	4 Pronunciation	TSS Unit 13 Extra Worksheet	WB Unit 13 exercises 1–3
	5 Word Power	TSS Unit 13 Vocabulary Worksheet	SS Unit 13 Vocabulary 2
	6 Conversation		SS Unit 13 Speaking 2
	7 Grammar Focus	TSS Unit 13 Grammar Worksheet	 SB Unit 13 Grammar plus, Focus 2 SS Unit 13 Grammar 2 GAME Speak or Swim (Modal verbs would and will for requests)
E 2	8 Role Play		
CYCLE	9 Listening	TSS Unit 13 Listening Worksheet	
0	10 Interchange 13		
	11 Writing	TSS Unit 13 Writing Worksheet	
	12 Reading	TSS Unit 13 Project Worksheet VID Unit 13 VRB Unit 13	SS Unit 13 Reading 1–2 SS Unit 13 Listening 1–3 SS Unit 13 Video 1–3 WB Unit 13 exercises 4–8

Key GAME: Online Game VID: Video DVD

SB: Student's Book

VRB: Video Resource Book

SS: Online Self-study

TSS: Teacher Support Site

WB: Online Workbook/Workbook

Interchange Teacher's Edition 1 © Cambridge University Press 2017 Photocopiable Unit 13 Supplementary Resources Overview

My Plan for Unit 13

Use the space below to customize a plan that fits your needs.

With the following SB exercises	l am using these materials in class	My students are using these materials outside the classroom
With or instead of the following SB section	I am using these materials for assessment	



In Unit 13, students agree and disagree about food preferences and order food in a restaurant. By the end of Cycle 1, students will be able to agree and disagree about food preferences using *so, too, neither,* and *either.* By the end of Cycle 2, students will be able to use *would* and *will* to order food at a restaurant.

Cycle 1, Exercises 1-4

SNAPSHOT

Learning Objective: discuss food and food preferences

- Books closed. Write these foods on the board:
- apple pie chocolate french fries hamburger

ice-cream cone pasta the sandwich sushi

- Ask Ss to guess where each food item is from.
- Books open. Ss check their answers with the Snapshot.
- Ask different Ss to read the facts. Elicit or explain any new vocabulary.

2 CONVERSATION

Learning Objective: use *so, too, neither,* and *either* in a conversation about deciding where to go for dinner

CD 3, Track 23]

- Books closed. Set the scene. Simon and Kristin are discussing where to go for dinner. Write these focus questions on the board:
 - 1. What two kinds of food do they talk about?
 - 2. What kind of food do they decide to eat?
- Play the audio program. Then elicit the answers. (Answers: 1. Thai and Japanese 2. Japanese)
- Books open. Play the audio program again. Ss listen and read silently.
- Elicit or explain any new vocabulary.

Vocabulary

I'm not in the mood for: I don't really want a bit: a little spicy: with a hot or strong flavor, like pepper or curry

- Ss practice the conversation in pairs. Then ask Ss to role-play the conversation for the class.
- For a new way to practice this Conversation, try **Say**
- It with Feeling! download it from the website.

B [CD 3, Track 24]

• Explain the task and read the focus questions. Then play the audio program. Elicit the answers.

Vocabulary

around: about that time CE: common era earl: a British man of high social rank

- Point out that the Earl of Sandwich's real name was John Montague, and he loved to play cards. He created the first sandwich so he could eat neatly during card games.
- Ask: "Does any information in the Snapshot surprise you?" Elicit Ss' answers.
- Explain the tasks. Then Ss complete the tasks in pairs. Go around the class and give help as needed.

Audio script

- Simon Wow, that was delicious, but I'm full! Kristin So am I. I'm in the mood for something relaxing. What about a movie?
- Simon Good idea. What do you want to see? Kristin Anything, really. We can see what's
- playing. Simon OK, but no romance! I promised to see the new Ryan Gosling movie with my sister. One romance movie is enough.
- Kristin [chuckles] You're a good brother.
- Simon It's her birthday next week. That's the only reason why!

Answers

They decide to see a movie. They don't want to see a romance movie.

3 GRAMMAR FOCUS

Learning Objective: agree and disagree about food preferences using *so, too, neither,* and *either*

[CD 3, Track 25]

 Focus Ss' attention on the Grammar Focus box. Ask: "Which statements are positive? Which statements are negative?" (Answers: The top three statements are positive (I'm crazy about/I can/I like), and the bottom three statements are negative (I'm not in the mood/I can't stand/I don't like).)

So and too

- Focus Ss' attention on the first three responses in the second column. Point out that we can use so or too to agree with a positive statement.
- Write these responses on the board:

So am I. So can I. So do I.

Ask: "When do we use each response?" Elicit or explain the rule. (Answer: The verb in each response matches that of the sentence before it.)

 Focus Ss' attention on the difference between so and too. Point out that so is at the beginning of the response and too is at the end:

So + am/can/do + 1. 1 + am/can/do, + **too**.

- Ask Ss to find responses in the third column that disagree with positive statements. (Answers: Oh, I'm not./Really? I can't./Oh, I don't.)
- Play the audio program for the first column.
- **Option:** Drill So am I, So can I, or So do I responses. Read a list of ten positive statements to the class (e.g., I am smart. I can speak English. I live near here.). Ss respond chorally and then individually.

Neither and either

Focus Ss' attention on the last three responses in the second column of the Grammar Focus box. Elicit the rules for agreeing with a negative statement:
 Neither + am/can/do + 1.

l'm not/l can't/l don't + either.

- Point out different ways to disagree with negative statements (e.g., *Really? I am./Oh, I love it!/Oh, I like it a lot.*).
- Play the audio program for the second column.
- **Option:** Drill Neither am I, Neither can I, or Neither do I responses. Read a list of ten negative statements to the class (e.g., I'm not hungry. I can't cook French food./I don't like fish ice cream.). Ss respond chorally and then individually.

Α

- Ask different Ss to read the adjectives describing food. Help with pronunciation as needed.
- Explain the task. Ss write responses to show agreement with the statements. Point out that each statement has two correct responses.
- Read the first two statements and elicit Ss' responses. Write correct responses on the board.
- Ss complete the task individually. Then they compare answers in pairs. Go over answers with the class.

Possible answers

- 1. Neither am I./I'm not either.
- 2. So can I./I can, too.
- 3. So do I./I do, too.
- 4. Neither can I./I can't either.
- Neither do I./I don't either.
 So am I./I am, too.
- So am I./I am, too.
 So am I./I am. too.
- 8. Neither do I./I don't either.
- 9. So do I./I do, too.
- 10. Neither can I./I can't either.

B Pair work

- Explain the task. Ss work in pairs. They take turns reading the statements in part A and responding with their own opinions.
- Go around the class and check Ss' use of grammar.

For more practice, play **Concentration** – download it from the website. Ss match cards with the same

meaning (e.g., So do I. and I do, too.).

С

• Elicit different ways to say *I like* and *I don't like*. Write them on the board:

<u>l like</u>	<u>l don't like</u>
l really like	l don't really like
I'm in the mood for	I'm not in the mood for
l like very much	I don't like very much
l'm crazy about	l'm not crazy about
llove	Ihate

- Explain the task. Model the first example by writing two sentences on the board.
- Ss complete the task individually. Don't ask Ss to compare statements at this time. They will do this in Exercise 4.

PRONUNCIATION

Learning Objective: sound more natural when responding with so, too, either, and neither

CD 3, Track 26]

- Explain the task. Then play the audio program. Point out the stress by clapping your hands on the last word of each response.
- Play the audio program again. Ss listen and practice.

Cycle 2, Exercises 5–12

WORD POWER

Learning Objective: categorize food items

A

- Explain the task. Explain what the different food categories are and any new vocabulary.
- Ss complete the chart individually.
- Draw the chart on the board. Ask different Ss to complete the chart.

Answers

Fruit	Vegetables	Grains	Meat	Seafood
grapes	corn		chicken	
mangoes strawberries apples bananas	peas potatoes broccoli spinach	pasta rice cereal muffin	turkey	octopus shrimp salmon ceviche

(Note: Possible answers are italicized.)

6 CONVERSATION

Learning Objective: use *would* and *will* in a conversation to order food at a restaurant

A [CD 3, Track 27]

- Ss cover the text. Elicit ideas and vocabulary from the picture. Ask: "What kind of restaurant is this? What kinds of food do they serve?"
- Set the scene. A server is taking a customer's order. Write this summary sentence on the board:

The customer orders a <u>veggie burger / chicken burger</u> and <u>cream of potato soup / onion soup</u>, and an <u>iced</u> <u>tea / lemonade</u>.

- Play the audio program. Ss listen for the correct answers. Ask different Ss to circle the correct answers on the board. (Answers: veggie burger, onion soup, lemonade)
- Ss uncover the text. Play the audio program again. Ss listen and read silently.
- Ss practice the conversation in pairs.

B Pair work

• Explain the task. Then Ss complete the task in pairs. Go around the class and check Ss' pronunciation.

End of Cycle 1

See the Supplementary Resources chart at the beginning of this unit for additional teaching materials and student activities related to this Cycle.

B Group work

- Read the questions and explain the task.
- Ss discuss the questions in small groups. Encourage them to add follow-up questions.

B [CD 3, Track 28]

• Explain the task and read the focus question. Then play the audio program. Elicit the answer.

Audio script

Server	Are you ready to order?
Man	, · · · · · · · · · · · · · · · · · · ·
	please.
Server	Would you like today's special, chicken
	curry and mango salad?
	Yes, I'll have the curry and salad, please.
	OK. Anything to drink?
Man	Yeah. I'll have a large orange juice, please.
Server	And how about some dessert? We have
	pie, cake, and ice cream.
Man	No dessert for me, thanks.

Answers

He orders chicken curry and a mango salad. To drink, he orders a large orange juice.

GRAMMAR FOCUS

Learning Objective: use *would* and *will* to order food at a restaurant

[CD 3, Track 29]

Modal verbs would and will

- Write these sentences on the board:
 - 1. And do you want soup or salad with your burger?
 - 2. And do you want anything to drink?
 - 3. I want the onion soup, please.
 - 4. I <u>want</u> a lemonade, please.

Explain that people don't usually say *want* in formal situations.

- Focus Ss' attention on the Conversation on page 88. Ss find and underline sentences and questions with the same meaning as those on the board. Ask different Ss to write them on the board. (Answers:
 1. And would you like soup or salad with your burger?
 2. And would you like anything to drink? 3. I'll have the onion soup, please. 4. I'd like a lemonade, please.)
- Focus Ss' attention on the Grammar Focus box. Elicit the structure for making Wh- and yes/no questions with *would*:

Wh-question + would + subject + verb? Would + subject + verb?

Point out that the word *would* does not have strong stress.

8 ROLE PLAY

Learning Objective: use would and will to order food at a restaurant

- Ss work in pairs. Set the scene and explain the task. Student A is a customer in a coffee shop. Student B is a server. Student A orders lunch and Student B takes the order. If possible, Student A sits at a table and Student B stands. Model the pronunciation of the food items if needed.
- Model taking the order with a S. Show how to add follow-up questions (e.g., *Would you like dressing on your salad? Would you like anything else?*). Ss complete the role play in pairs.

- Elicit or explain that we can order in a restaurant with I'd like or I'll have. Point out the contractions. Play the audio program.
- Explain the task and model the first two lines of the conversation. Ss complete the conversation individually. Then they compare answers in pairs.
- Go over answers by asking different Ss to read the conversation.

Answers

Server: Customer: Server: Customer: Server:	What would you like to order? I' II have the spicy fish. Would you like salad or potatoes? I' d like potatoes, please. OK. And would you like anything to drink?
Customer: Server: Customer: (<i>Later</i>)	I 'll just have a glass of water. Would you like anything else? No, that's all for now, thanks.
Server: Customer: Server:	Would you like dessert? Yes, I 'd like ice cream. What flavor would you like? Hmm. I 'll have mint chocolate chip, please.

- For a new way to practice the conversations in this Grammar Focus, try the **Substitution Dialog** – download it from the website. Ss replace the food and drink items with their own ideas.
- Provide useful feedback. Then ask Ss to change roles and use their own information. Go around the class and encourage Ss to ask follow-up questions.
- **Option:** Ss complete the role play in small groups. One S is the server and the other Ss are customers.

TIP

To make role plays more authentic, bring props to class. For example, in a restaurant role play you can bring real menus, pens, and notepads.

For a new way to practice this Role Play, try **Time Out!** – download it from the website. Learning Objective: listen for details about a food order

A [CD 3, Track 30]

- Set the scene and explain the task.
- Play the audio program. Ss fill in the chart individually.
- Ss compare answers in pairs. Play the audio program again if needed. Then go over answers with the class.
- For a new way to practice this Listening, try
- Prediction Bingo download it from the website.

Audio script

Luis	Sarah! Steven! Thanks for working late tonight, guys. I'm going to order dinner for you from City Table restaurant.
Steven	Wow, thanks, Luis!
Sarah	Yeah, thanks!
Luis	I emailed you a link to their online menu.
	Open it up and have a look. What would you
	like?
Steven	I don't even need to look. I love their sausage
	pizza. I'd like a small one.
Sarah	And I'd like a small pizza with peppers, please
Luis	OK, great. The pizzas come with salads. What
	kind of dressing would you like?
Sarah	I'll have Italian dressing.
Steven	I'd like vinaigrette, please.
Luis	Great. Now, what would you like to drink?
	Some coffee, maybe?
	That sounds good. I'll have a coffee.
Luis	OK. How do you take it?
Steven	With cream and sugar.
Sarah	I'd like an iced tea with lemon, please.
Luis	Perfect. Have you looked at the desserts?
	They're really good.
Sarah	Are they? Well, then, I'd like a slice of
	blueberry pie.
Luis	And how about you, Steven?
Steven	Hmm. I don't usually eat dessert.
Luis	Are you sure? Remember, I'm paying.
Steven	
Luis	Good choice! That's my favorite. OK, I'll order
	everything online. The food will probably be
	here in 30 minutes.

10 INTERCHANGE 13

See page T-128 for teaching notes.

Learning Objective: write a restaurant review

Α

- Explain the task and read the questions. Ss read the example review silently. Ss then discuss the questions in pairs.
- Ss complete the task individually in class or for homework.

- Answers
- Steven: sausage pizza, salad with vinaigrette Drink: coffee with cream and sugar Dessert: a piece of chocolate cake
 Sarah: pepper pizza, salad with Italian dressing Drink: iced tea with lemon
 - Dessert: a slice of <u>blueberry pie</u>

B [CD 3, Track 31]

- Ask: "Has a server ever made a mistake with your order? What happened?" Elicit Ss' answers.
- Play the audio program. Ss complete the task individually. Then go over answers with the class.

Audio script

	OK, guys. Here's the food from City Table. That was quick! Wow, it smells so good. Let's see Two small pizzas, one sausage
Sarah	and one with peppers. Thanks. The one with peppers is mine.
Luis	OK. And two salads, one with Italian dressing
	and one with vinaigrette.
Steven	The one with vinaigrette is mine.
Luis	OK. And there's a coffee and an iced tea.
	The iced tea is mine, and the coffee is his.
Steven	Umm, this has sugar in it, but no cream. Is
	there any in the bag?
Luis	Let me see. Maybe it's in the bottom of the
	bag No, I don't see any cream.
Steven	Well, that's all right. I think we have some in
, ·	the office kitchen.
Luis	Oh, that's good. And finally, a piece of
C 1	chocolate cake. That's everything.
	Oh, but I ordered a slice of blueberry pie.
Luis	Hmm. It's not on the receipt. Sorry, Sarah! I
Canala	think I forgot to order it.
	Oh well, that's OK.
Steven	, , , , , , , , , , , , , , , , , , ,
Canala	Sarah? This piece is huge.
Sarah	Really? Thanks, Steven! That's so nice of you.

Answers

The missing items are Steven's cream and Sarah's blueberry pie.

- For a new way to teach this Writing, try **Mind**
- **Mapping** download it from the website.

B Group work

- Explain the task. Ss read their reviews in small groups. Then they choose a restaurant they would like to try.
- **Option:** Put the reviews on the walls around the class. Ss read them and choose one they would like to try.

12 READING

Learning Objectives: scan for specific information; make inferences from context in a reading about tipping in the United States

- Focus Ss' attention on the picture. Ask: "Where are these people? What are they doing?" Elicit Ss' answers and explain new vocabulary. (Answers: They are customers at a restaurant. The customers are paying for the meal/paying the bill/paying the check.)
- Explain that this article is about tipping around the world. Ss read the first paragraph silently. Ask: "What is a 'tip'?" (Possible answer: extra money you pay to say thank you)

Α

- Explain the task and read the questions. Ss scan the article for the answers.
- Go over answers with the class. Ask: "What helped you find the answers?" (Possible answers: Scanning for 15–20% and negative words like "isn't")

Answers

15–20% tip on food: United States Tipping unnecessary: Japan

- **Option:** Ask Ss if they ever tip at home or when traveling.
- For a new way to teach this Reading, try *Running Dictation* download it from the website. Use the first paragraph only.

В

- Explain the task. Encourage Ss to guess the answers by choosing the meaning of each word that best fits the sentence in the article.
- Ss complete the task individually. Then they compare answers in pairs.
- Go over answers with the class. Elicit or explain any new vocabulary.

Vocabulary

slang: informal spoken language **service:** help that someone gives a customer **bellhop:** hotel employee who carries your bags for you

Answers

- 1. change
- 2. need
- 3. regular pay for a job
- 4. difficult to understand
- 5. usual
- 6. giving more than enough

С

- Explain the task. Ss complete the task individually and compare answers in pairs.
- Ask different Ss to write the answers on the board. Then ask the class to correct the answers if needed.

Answers

- 1. not checked You leave about 11–12%.
- 2. checked
- 3. not checked You don't usually tip in Japan.
- 4. checked 5. checked

D Group work

• Ss discuss the questions in small groups. Then they share their information with the class.

End of Cycle 2

See the Supplementary Resources chart at the beginning of this unit for additional teaching materials and student activities related to this Cycle.

Unit 14 Supplementary Resources Overview

	After the following	You can use these materials	Your students can use these materials
	SB exercises	in class	outside the classroom
	1 Word Power		SS Unit 14 Vocabulary 1–2 GAME Spell or Slime (Places around the world)
	2 Conversation		SS Unit 14 Speaking 1
CYCLE 1	3 Grammar Focus	TSS Unit 14 Vocabulary Worksheet	 SB Unit 14 Grammar plus, Focus 1 SS Unit 14 Grammar 1 GAME Say the Word (Comparisons with adjectives) GAME Sentence Stacker (Comparisons with adjectives)
	4 Pronunciation	TSS Unit 14 Grammar Worksheet	
	5 Speaking		
	6 Listening		
	7 Interchange 14		WB Unit 14 exercises 1–5
	8 Snapshot		
	9 Conversation		SS Unit 14 Speaking 2
CYCLE 2	10 Grammar Focus	TSS Unit 14 Extra Worksheet TSS Unit 14 Listening Worksheet	 SB Unit 14 Grammar plus, Focus 2 SS Unit 14 Grammar 2–3 GAME Sentence Runner (Questions with <i>how</i>)
ζ	11 Writing	TSS Unit 14 Writing Worksheet	
	12 Reading	TSS Unit 14 Project Worksheet VID Unit 14 VRB Unit 14	SS Unit 14 Reading 1–2 SS Unit 14 Listening 1–2 SS Unit 14 Video 1–3 WB Unit 14 exercises 6–8

With or instead of the following SB section	You can also use these materials for assessment
Units 13–14 Progress Check	ASSESSMENT PROGRAM Units 13–14 Oral Quiz ASSESSMENT PROGRAM Units 13–14 Written Quiz

Key GAME: Online Game VID: Video DVD

SB: Student's BookVRB: Video Resource Book

SS: Online Self-studyWB: Online Workbook/Workbook

TSS: Teacher Support Site

Use the space below to customize a plan that fits your needs.

With the following SB exercises	l am using these materials in class	My students are using these materials outside the classroom
With or instead of the following SB section	l am using these materials for assessment	

It's the coldest city!

Cycle 1, Exercises 1–7

WORD POWER

Learning Objective: give examples of types of geographical features

A

- **Option:** Bring in a world map, globe, or atlas to class.
- Explain that this unit is about world geography.
- Explain the task. Ss label the picture with words from the list. Go around the class and give help as needed.
- Ss compare their pictures in pairs. Elicit or explain any new vocabulary or pronunciation.

Answers

1.i 2.e 3.f 4.d 5.l 6.h 7.a 8.j 9.c 10.b 11.k 12.g

B Pair work

• Ss brainstorm to see how many words they can think of that relate to geography. Ask different Ss to write their words on the board under these headings:

Water-related words Climate-related words Land-related words Other

• Go over the words and ask Ss to copy them into their vocabulary notebooks.

Possible answers

Water-related: sea, stream, coast, pond, coral reef Land-related: continent, plateau, canyon, rain forest *Climate-related:* weather, storm, rain, snow, cloud, fog Other: country, city, town, village

TIP

Create a Vocabulary Box. As a new word is taught, a S writes the word on a slip of paper and puts it in the box. Review words as a warm-up activity in future classes, or use them in games. In Unit 14, students describe and compare different places in the world and describe temperatures, distances, and measurements. By the end of Cycle 1, students will be able to describe geography using comparative and superlative forms of adjectives. By the end of Cycle 2, students will be able to describe distances and measurements, and ask and answer questions with *how*.

• **Option:** Review vocabulary with **Odd Man Out**. List geography words, and ask Ss to find which word is different from the others (e.g., *hill, mountain, volcano, ocean*; ocean is the only water-related word).

C Group work

- Explain the task. Read the example conversation. Tell Ss that the words *Mount* (for names of mountains) and *Lake* come before the name (e.g., *Mount Fuji*, *Lake* Victoria). The other terms come after the name (e.g., *Waikiki Beach*, the Nile *River*, the Sahara *Desert*).
- Ss work in small groups to think of other examples. Ask groups to share their examples with the class.
- Point out that seas, rivers, and mountain ranges (but not most lakes) use the definite article (e.g., *the Black Sea, the Rhine River, the Himalayas*), but bring this up only if Ss ask you.

Possible answers

beach – Waikiki, Copacabana, Maho desert – Sahara, Atacama, Gobi forest – Black Forest, Sherwood Forest hill – Capitol Hill, Bunker Hill, Beverly Hills island – Puerto Rico, Java, Hokkaido lake – Michigan, Superior, Baikal mountain – Aconcagua, Everest, Kilimanjaro ocean – Atlantic, Indian, Arctic river – Amazon, Rhine, Mekong valley – Silicon, Loire, Death volcano – Cotopaxi, Etna, Pinatubo waterfall – Angel Falls, Iguaçú Falls, Niagara Falls

For a new way to practice this vocabulary, try *Picture Dictation* – download it from the website. Describe a scene similar to the one in the picture.

CONVERSATION

Learning Objectives: use comparative and superlative adjectives in a conversation about geography

A [CD 3, Track 32]

- Set the scene. Claire is asking Steve some questions from a geography quiz. Point out that Steve might get some answers wrong.
- Play the audio program. Ss listen to Steve's answers and underline them in the conversation.
- Ask: "How many guestions do you think Steve got right? One? Two? Three? All four?"

B [CD 3, Track 33]

- Play the audio program. Ss listen for the correct answers to the geography quiz. (Answers: Australia, the Amazon, Malta, Hong Kong)
- Ask: "How many answers did Steve get right?"

Audio script

Claire So, let's see how you did on this quiz. The first question: Which is larger, Mexico or Australia? You said . . .

GRAMMAR FOCUS

Learning Objective: ask and answer questions using comparisons with adjectives

[CD 3, Track 34]

Comparative and superlative forms of adjectives

- Focus Ss' attention on the Conversation in Exercise 2. Ask Ss to identify the first two questions that compare things. (Answers: Which country is larger, Mexico or Australia? What's the longest river in the world?)
- Ask Ss to make sentences comparing two things in their country (e.g., mountains, rivers, cities). If necessary, review comparative adjectives using Exercise 10 in Unit 3.
- Draw a chart on the board, like this:



- Explain the reasons for the numbers 1, 2, 3+ (e.g., 3+ is used when we are comparing three or more things).
- Elicit or explain the rules for forming the superlative:
 - 1. use the definite article (e.g., the largest country)
 - 2. when the adjective has only one syllable or two syllables ending in y, use: the + adjective + -est + noun (e.g., the longest river, the prettiest lake)
 - 3. when the adjective has two or more syllables, use: the most + adjective + noun (e.g., the most crowded country)

Steve	Austral	ia

- Claire And you're right! Both are large, but Australia is larger. Next: What's the longest river in the world? You said the Nile. Sorry, that's wrong. It's the Amazon. Steve Oh, of course. I knew that! Claire This next question I didn't know. Malta is
- more crowded than England. Steve So I got it right? I remember hearing that
- Malta is the most crowded country in Europe. Claire And finally, you said that Paris is the most
- expensive city.
- Steve Yeah, and it is, right? Claire
- Sorry, Steve. Actually, Hong Kong is the most expensive of the three!
- Really? Wow, I guess I didn't do so well two Steve right, but two wrong!
- Claire: No, come on. You did OK!

Answer

He got two questions right.

- Refer Ss to the appendix in the back of their book (page T-151 of the Teacher's Edition) for spelling rules. Go over with the class.
- Give Ss a list of adjectives. Ss write comparative and superlative forms in the circles on the board.
- Point to the examples in the Grammar Focus box. Play the audio program.

Α

- Go over the task. Ss complete the sentences individually. Then they ask and answer the questions in pairs.
- Elicit the Ss' answers.

Answers

- 1. Which country is **smaller**, Monaco or <u>Vatican City</u>?
- 2. Which waterfall is higher, Niagara Falls or Victoria Falls?
- 3. Which city is more crowded, Hong Kong or Cairo?
- 4. Which lake is larger, Lake Michigan or Lake Baikal?
- 5. Which is the highest: Mount Aconcagua, Mount Everest, or Mount Fuji?
- 6. What is **the longest** river in the Americas: the Mississippi, the Colorado, or the Amazon?
- 7. Which city is **the most expensive**: London, <u>Tokyo</u>, or Moscow?
- 8. What is **the deepest** ocean in the world: the Pacific, the Atlantic, or the Arctic?

(Note: Answers to questions are underlined.)

B Class activity

• Explain the task. Ss write four questions and take turns asking them around the class.

T-93 Unit 14

Learning Objective: sound more natural when asking questions of choice

A [CD 3, Track 35]

- Point out that intonation changes in questions of choice. Play the audio program.
- **Option:** Model the intonation by humming. Ss repeat.
- Play the audio program again. Ss listen and practice.

5 SPEAKING

Learning Objective: give recommendations using comparisons with adjectives

Group work

- Set the scene. Ss imagine that three people are planning to visit their country.
- Ask a S to read Jana's statement. Elicit recommendations from the class. Ask: "Where do you think Jana should go? What should she do?"

Learning Objective: listen for details about geographical facts

[CD 3, Track 36]

• Set the scene. Explain that Ss are going to hear three people on a TV quiz show.

2

Ş

2

- Write these focus questions on the board:
 - 1. Which is the _____
 - 2. What is the _____ waterfall in the world?
 - 3. Which is the _____
 - 4. Which of the world's oceans is the _____
 - 5. Which city has the _____ population?
 - 6. Which continent is the _____?
- Play the audio program. Ss listen for the quiz show questions and fill in the blanks. (Answers: oldest, tallest, heaviest, smallest, largest, driest)
- Play the audio program again. Ss check their answers.

Audio script

Hostess [music and applause] Our contestants this evening are Joshua, Rachel, and Andrew. And now, contestants, let's get right to our first question. Question number one: Which is the oldest: the Statue of Liberty, the Eiffel Tower, or the Panama Canal? Joshua?
Joshua I think the Statue of Liberty is the oldest. I'm pretty sure they built the Eiffel Tower and the Panama Canal later.
Hostess That's correct! [applause] Question number two: What is the tallest waterfall in the world? Is it Niagara Falls, Angel Falls, or

Victoria Falls? Rachel.

- **B** Pair work
- Explain the task. Then Ss complete the task in pairs. Go around the class and check Ss' pronunciation.
- Check the answers as a class by having pairs model the intonation of each question and then give their answer.

Answers

the Gobi, La Paz, the Arctic, the Himalayas

TIP

Discussions are difficult for many Ss. Allow Ss time to plan what they are going to say.

• Ss from the same countries should work in groups if possible. Ss discuss where the visitors should go and why. Go around the class and give help as needed.

Rachel	Angel Falls is the highest. It's over 1,000 meters high.
Hostess	That's right! [<i>applause</i>] Question number three: Which is the heaviest: a pound of gold, a pound of butter, or a pound of feathers? Andrew.
Andrew	They all weigh the same.
	Yes! [applause] Question number four: Which of the world's oceans is the smallest: the Southern Ocean, the Arctic Ocean, or the Indian Ocean? Nobody knows? Does anybody want to guess? Joshua.
Joshua	Uh the Indian Ocean is the smallest.
Hostess	No, sorry!
Joshua	
Hostess	Andrew.
Andrew	The Arctic Ocean is the smallest.
Hostess	Correct! [<i>applause</i>] Question number five: Which city has the largest population: Seoul, São Paulo, or Mexico City? Rachel.
Rachel	São Paulo has the largest population.
Hostess	Very good! [applause] Question number six: Which continent is the driest, meaning which gets the least rain: Africa, Antarctica, or Australia? Rachel.
Rachel	Antarctica is the driest of the three.
Hostess	That's right! [<i>applause</i>] OK, contestants, the winner is

Answers

- the Statue of Liberty
 Angel Falls
- 4. the Arctic Ocean 5. São Paulo
- h the same. 6. Antarctica
- 3. They all weigh the same. 6. Anta
 - It's the coldest city! **T-94**



See page T-129 for teaching notes.

End of Cycle 1

Cycle 2, Exercises 8–12

8 SNAPSHOT

Learning Objective: read and discuss facts about the world

- Books closed. As a warm-up, ask some questions about items in the Snapshot (e.g., *What's the hottest place in the world?*). Ss guess the answers in teams.
- Books open. Ss read the Snapshot individually. Help Ss with vocabulary.

9 CONVERSATION

Learning Objective: use questions with *how* in a conversation about temperatures and distances

CD 3, Track 37]

- Books closed. Ask: "What do you know about Toronto, Canada? What do you know about Fairbanks, Alaska? Which city do you think is colder?" Ss work in small groups to discuss the questions.
- Play the audio program. Ss listen for information about the weather in Toronto and Fairbanks. (Answer: Fairbanks is colder.)
- Write these focus questions on the board:
 - 1. Where is Alberto going in January?
 - 2. Where is Lily from?
 - 3. How far is Fairbanks from Toronto?
- Books open. Play the audio program again. Ss read the conversation silently. They write down the answers. (Answers: 1. Toronto, Canada 2. Fairbanks, Alaska, U.S.A. 3. about 3,000 miles/4,800 kilometers)
- Ss practice the conversation in pairs.
- For a new way to practice this Conversation, try **Look**
- **Up and Speak!** download it from the website.

B [CD 3, Track 38]

• Write the following on the board:

northern lights	large unive
ice fishing	24-hour s
good skiing	volcanoes

ersity ice hockey sunlight snowboarding baseball games

• Play the audio program. Ss listen to find the things mentioned in the conversation.

See the Supplementary Resources chart at the beginning of this unit for additional teaching materials and student activities related to this Cycle.

- Read the questions to the class. Have a brief class discussion.
- **Option:** Ss underline all the superlative forms of adjectives in the Snapshot. (Answers: hottest, largest, coldest, windiest, most watched, largest, most popular, highest, best-selling, most, largest)
- Elicit answers from around the class. Then have a brief follow-up discussion. Ask: "Would you like to visit Fairbanks? Why or why not?"

Audio script

Alberto Lily	Tell me a little more about Fairbanks, Lily. Well, it's one of the biggest cities in
	Alaska. We have a large university, the University of Alaska Fairbanks, and the
	people there love ice hockey.
Alberto	I can imagine! What other winter sports
	are there?
Lily	Well, there's good skiing in Fairbanks.
	Lots of people go there to ski.
	Cool! I really like skiing.
Lily	And in the summer there's the famous
	Midnight Sun baseball game. In June, it's
	still sunny at midnight!
Alberto	9
	amazing.
Lily	Yeah, it is! Also, you should definitely
	try to see the northern lights between
	August and April.
Alberto	I'd love to do that. That sounds so
	beautiful.
Lily	So, that's Fairbanks. But don't forget the
	low temperatures
Alberto	
	think I should spend a month there. Well,
	maybe not in January
D	

Possible answers

No, Fairbanks is one of the biggest cities in Alaska. She mentions the University of Alaska Fairbanks, ice hockey, skiing, the Midnight Sun baseball game, the northern lights, and the low temperatures.

10 GRAMMAR FOCUS

Learning Objective: ask and answer questions with *how*

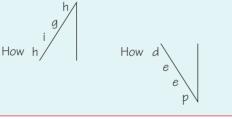
[CD 3, Track 39]

How + adjective

- **Option:** Find out which systems Ss are familiar with for distances (e.g., meters and kilometers or feet and miles) and for temperature (Celsius or Fahrenheit). Use the most suitable system during the class.
- Write this on the board:

How far is Toronto	
from Fairbanks?	lt's 8,848 meters high.
How big is Seoul?	lt's about 1,828 meters deep.
How high is Mount Everest?	lt's about 4,800 kilometers.
How deep is the Grand Canyon?	lt's 605 square kilometers.

- Ask Ss to match the questions with the correct answers. Ss check their answers in the Grammar Focus box.
- Point out the use of *how* + adjective (e.g., how far, how big) in questions. Elicit more examples. Ask Ss to write them on the board in visual form:



TIP

Visual and spatial Ss find structures and vocabulary easier to remember if they store the language in a pictorial form.

Learning Objective: write an article recommending a place to tourists

A

- **Option:** Ss check the Internet or other sources for information about their country. Tell Ss to look at real examples of country websites.
- Explain the task. Ss will write about their country and places to visit.
- Ss read the example article silently. Elicit the topics included in the article.
- Ss choose a place in their country to write about. Brainstorm with the class details to include in the articles (e.g., location, landscape, weather, history, how to get there, and when to go).

- Focus Ss' attention on the answers in the Grammar Focus box. Ask: "What is different about *high*, *deep*, and *long*?" (Answer: They are repeated in the answer.)
- Use the audio program to present the questions and answers.
- **Option:** Give your Ss practice with large numbers by having them repeat the answers line by line.

A

• Explain the task. Ss complete the task individually. Check Ss' answers before they work in pairs to practice the conversations.

Answers

- 1. How high is Niagara Falls?
- 2. How big is California?
- 3. How long is the Nile?
- 4. How far is Osaka from Tokyo?
- 5. How hot is Mexico City in the summer?

B Group work

- **Option:** Ss can find facts in advance of this activity from the Internet, an atlas, or a guidebook.
- Explain the task. Elicit an example question. Ss write five questions with *how*.
- Ss work individually to write the questions. Go around the class and give help as needed.
- Ss ask and answer questions in groups.
- **Option:** Organize the class into teams and prepare a class quiz show using the Ss' questions.

- Ss compose their first drafts. Then ask Ss to correct their grammar and spelling after writing the content.
- **Option:** Ss prepare attractive articles and display them on the wall for others to read.

B Pair work

- Explain the task. Ss work in pairs. They exchange articles and read them silently. Then the reader asks questions to get more information (e.g., *What else is it famous for?*).
- Encourage Ss to give each other helpful peer feedback. Then Ss revise their articles.

12 READING

Learning Objectives: make inferences about an author's intent; read for specific information in an article about three places

Α

- Books closed. Write these questions on the board: Where in the world is the cleanest lake? Where in the world is the cleanest air?
 - Where in the world is the cleanest city?
- Ss discuss the questions in pairs. Encourage students to guess general areas, continents, and countries.
- Books open. Explain that this article is about the Earth's cleanest places. Ss look at the pictures and guess why these places are so clean. Help Ss with vocabulary.

В

- Explain the task. Ss read the article. Then they check what the goal of the article is.
- Elicit or explain any new vocabulary.
- Ask a few Ss to tell you the reason for their answers. Then go over the answer with the class.

Vocabulary

exist: to be real pure: clean and healthy strict: a rule or law that must be obeyed fine: money you have to pay when you break a rule or law respect: to show something is important

Answer

to inform people

С

- Explain the task. Read aloud the first question in part C. Ask: "Where should we look for the answer?" (Answer: the section about Lake Vostok)
- Ss continue the task individually. Go over answers with the class.

Possible answers

- 1. People discovered Lake Vostok in 1956.
- 2. It's been hidden for fifteen million years.
- 3. It's famous for its clean air and water.
- 4. The Roaring Forties bring clean air and water.
- 5. About 5.7 million people live in Singapore.
- 6. They have to pay fines.

D Group work

- Ss work in groups to discuss the questions. Go around the class and give help as needed.
- Groups share their descriptions with the class.

End of Cycle 2

See the Supplementary Resources chart at the beginning of this unit for additional teaching materials and student activities related to this Cycle and for assessment tools.



SELF-ASSESSMENT

Learning Objectives: reflect on one's learning; identify areas that need improvement

- Ask: "What did you learn in Units 13 and 14?" Elicit Ss' answers.
- Ss move on to the Progress check exercises. You can have Ss complete them in class or for homework, using one of these techniques:
 - 1. Ask Ss to complete all the exercises.
 - 2. Ask Ss: "What do you need to practice?" Then assign exercises based on their answers.
 - 3. Ask Ss to choose and complete exercises based on their Self-assessment.

SPEAKING

Learning Objective: demonstrate one's ability to agree and disagree about likes and dislikes

A

Units

• Ss write answers to the questions in the *My answers* column individually. Then they add one more question to the chart.

B Class activity

• Explain the task. Then model the example conversation with a few Ss. Point out that the S begins the conversation by making a statement.

2 LISTENING

Learning Objective: demonstrate one's ability to understand questions asked in a restaurant

[CD 3, Track 40]

- Explain the task. Ss listen to restaurant requests and check (✓) the correct responses.
- Play the audio program once or twice. Ss complete the task individually.
- Go over answers with the class.

Audio script

- 1. Could we have a table for two, please?
- 2. Can I get you anything to drink?
- 3. What would you like for dinner?
- 4. What kind of dressing would you like?
- 5. What vegetable would you like?
- 6. Would you like dessert?

- Elicit how to make statements from the remaining questions in the chart.
- Explain that Ss write the name of a classmate with the same opinion or habit in the *Classmate's name* column. Then they move on and talk to another classmate.
- Ss complete the task. Encourage them to respond with expressions of agreement or disagreement (e.g., *So am I. Oh, I'm not.*).
- Go around the class and note any grammar, vocabulary, or pronunciation errors.

Answers

- 1. Yes. This way, please.
- 2. Yes, I'll have tea, please.
- 3. I'd like the fish, please.
- 4. Italian, please.
- 5. Broccoli, please.
- 6. No, I don't think so.

ROLE PLAY

Learning Objective: demonstrate one's ability to order a meal in a restaurant

• Set the scene and explain the task. Ss work in pairs. Student A is a server in a restaurant and Student B is a hungry customer. Student B orders a meal and Student A writes the order on the check.

SPEAKING

Learning Objective: demonstrate one's ability to describe a place using comparative and superlative adjectives

A Pair work

- Explain the task and read the example fact and question.
- Ss write six facts and six related Wh-questions in pairs. Encourage Ss to use comparisons with adjectives.

- Ss practice the role play in pairs. Then they change roles.
- Go around the class and check Ss' use of would and will.

B Group work

- Explain the task. Each pair joins another pair. Ss take turns asking and answering their questions. Tell each pair to write down how many questions the other pair answers correctly.
- Ss complete the task in groups. Go around the class and check Ss' use of comparisons with adjectives. Then ask which pair got the most correct answers.
- Option: Ask Ss to share their facts. Find out who has the most unusual facts.

GAME

Learning Objective: demonstrate one's ability to make comparative statements and ask questions using comparatives

Α

- Explain the task and ask different Ss to read the example statements.
- Point out that all the statements can be answers for Wh- or how questions. Elicit possible questions (e.g., Which are the coldest months in our city? Which desert is drier, the Atacama or the Sahara? How far is your house from the school?).
- Ss complete the task. Go around the class and give help as needed.

B Class activity

- Explain the task and model the example conversation with a S.
- Ss play the game as a class.

WHAT'S NEXT?

Learning Objective: become more involved in one's learning

- Focus Ss' attention on the Self-assessment again. Ask: "How well can you do these things now?"
- Ask Ss to underline one thing they need to review. Ask: "What did you underline? How can you review it?"
- If needed, plan additional activities or reviews based on Ss' answers.

Unit 15 Supplementary Resources Overview

1			
	After the following SB exercises	You can use these materials in class	Your students can use these materials outside the classroom
	1 Snapshot		SS Unit 15 Vocabulary 1
	2 Conversation		SS Unit 15 Speaking 1
	3 Grammar Focus		SB Unit 15 Grammar plus, Focus 1
			SS Unit 15 Grammar 1
CYCLE 1			GAME Sentence Runner (Future with
บี			present continuous)
ິບ			GAME Sentence Stacker (Future with
			present continuous)
	4 Word Power	TSS Unit 15 Vocabulary Worksheet	SS Unit 15 Vocabulary 2
	5 Role Play		
	6 Interchange 15	TSS Unit 15 Listening Worksheet	WB Unit 15 exercises 1–6
	7 Conversation	TSS Unit 15 Extra Worksheet	SS Unit 15 Speaking 2
	8 Grammar Focus	TSS Unit 15 Grammar Worksheet	SB Unit 15 Grammar plus, Focus 2
			SS Unit 15 Grammar 2
			GAME Speak or Swim (Messages with <i>tell</i> and <i>ask</i>)
			GAME Word Keys (Messages with tell
N			and ask)
CYCLE	9 Writing	TSS Unit 15 Writing Worksheet	
C Č	10 Pronunciation		
	11 Listening		
	12 Role Play		
	13 Reading	TSS Unit 15 Project Worksheet	SS Unit 15 Reading 1–2
		VID Unit 15	SS Unit 15 Listening 1–3
		VRB Unit 15	SS Unit 15 Video 1–3
			WB Unit 15 exercises 7–11
			· · · · · · · · · · · · · · · · · · ·

GAME: Online Game Key VID: Video DVD

SB: Student's Book VRB: Video Resource Book **SS:** Online Self-study

TSS: Teacher Support Site

WB: Online Workbook/Workbook

My Plan for Unit 15

Use the space below to customize a plan that fits your needs.

With the following SB exercises	l am using these materials in class	My students are using these materials outside the classroom
With or instead of the following SB section	I am using these materials for assessment	

What are you doing later?

Cycle 1, Exercises 1-6

Learning Objective: discuss common excuses for declining invitations

• Books closed. Write the following excuses on the board. Ask Ss to guess what this Snapshot is about. Elicit or explain that these are all excuses.

l'm sorry, l can't. Thanks, but l'm busy that night. l'm not feeling well. Maybe another time? I have to work.

- Books open. Call on Ss to read the polite excuses.
- Elicit or explain any new vocabulary.

Vocabulary

shoot for: (slang) to try to do something **take a rain check:** a saying when you can't accept an invitation and would like to do it at another time

2 CONVERSATION

Learning Objective: use the present continuous and *be going to* in a conversation about making plans

CD 3, Track 41]

 Ask Ss to look at the picture and invent a story about the two people. To guide Ss, ask: "Who are they? Where are they? What is their relationship? What is she asking him? What is he saying?"

For more practice with vocabulary, play **Picture It!** – download it from the website.

- Set the scene. Alicia and Mike are college students. Alicia is asking Mike out on a date./Alicia is asking Mike to hang out.
- Books closed. Write these focus questions on the board:
 - 1. What is Alicia inviting Mike to do?
 - 2. Why can't Mike go?
 - 3. When are they going to meet?
- Play the audio program. Then elicit the answers. (Answers: 1. go to a photo exhibit 2. He's going to have dinner with his parents. 3. tomorrow at five)
- Books open. Play the audio program again. Ss listen and read along silently.
- For a new way to practice this Conversation, try **Say** It with Feeling! – download it from the website.

In Unit 15, students discuss future activities and plans, and give messages. By the end of Cycle 1, students will be able to discuss future activities and plans using the present continuous, *be going* to, and time expressions. By the end of Cycle 2, students will be able to give messages using *tell* and *ask*.

- Explain the task. Ss work in pairs to discuss the questions. Go around the class and give help as needed.
- Ask Ss for feedback on the second question. Which excuses are effective? Which ones are not?
- Elicit Ss' opinions for the third question and their reasons.

B [CD 3, Track 42]

- Read the focus questions aloud. Ask Ss to guess the answers. Write some of their ideas on the board.
- Play the audio program. Ss work individually. Then go over answers with the class.

Audio script

Alicia	After the exhibit, do you want to go to
Mike	the Korean House for dinner? Sure. I love their food. We can go around 7:00. Look, there's Garrett! Maybe he can
Alicia	join us. Yeah. Hey, Garrett! What are you doing tomorrow after class? Do you want to go to a photo exhibit with me and Mike – then dinner at the Korean House? We're
Garrett	meeting at 5:00. Oh, I have class till 6:30. But why don't I meet you for dinner later? Can you text
Alicia	me the address? Sure.

Answers

They are going to have dinner at the Korean House. They are going to meet their friend Garrett for dinner.

• **Option:** Have a brief class discussion. Ask: "Do young people go on dates in your country? Where do people usually go on dates? What do friends do when they hang out?"

GRAMMAR FOCUS

Learning Objective: use the present continuous and *be going to* to discuss future activities and plans

[CD 3, Track 43]

Present continuous with future meaning

• Focus Ss' attention on the Conversation on page 100. Write these sentences on the board:

Alicia: What _____ you _____ tonight? Mike: you anything tomorrow?

- Call on Ss to fill in the blanks. (Answers: are/doing, Are/doing) Ask: "Do you recognize this tense?"
- Explain that earlier we used this tense to talk about what is happening right now. Now we are going to use it to talk about the future.
- Point to the first column in the Grammar Focus box.
 Elicit the rule for forming the present continuous:
 Question: (Wh-question +) be + subject + verb + -ing?
 Statement: Subject + be + verb + -ing.

Be going to

- Explain that we can also use *be going to* + verb for future plans. Focus Ss' attention on the second column in the Grammar Focus box.
- Draw a calendar for the week, and point to today's date. Ask questions like these:
 - T: Are you going to do anything on Friday? (pointing to Friday)
 - S1: Yes. I'm going to study.
 - T: What about you, Pablo? What are you doing on Friday?
- Play the audio program. Ask Ss to repeat or mouth the words as they hear them.

4 WORD POWER

Learning Objective: discuss types of free-time activities

Α

- Explain the task. Model with several activities from the list.
- Ss work in pairs. Go around the class, giving help with vocabulary.
- Ss add one more example to each category. To check answers, write the chart on the board.

Answers

Sports and games

a soccer game a video game tournament a car race a baseball game a football game

Friends and family

a birthday party	a class reunion
a barbecue	a wedding
	-

a beach party

Α

- Explain the task. Model the first answer in both columns.
- Ss complete the conversations individually. Ask early finishers to write their answers on the board.

Answers

- 1. What **are** you **doing** tonight? Would you like to go out?
- 2. **Are** you **doing** anything on Friday night? Do you want to see a movie?
- 3. We**'re having** friends over for a barbecue on Sunday. Would you and your parents like to come?
- 4. **Are** you **staying** in town next weekend? Do you want to go for a hike?
- a. I**'m going to be** here on Saturday, but not Sunday. Let's try to go on Saturday.
- b. Well, my father **is going to visit** my brother at college. But my mother and I **are going to be** home. We'd love to come!
- c. Sorry, I can't. I'**m going to work** late tonight. How about tomorrow night?
- d. Can we go to a late show? I'm going to stay at the office till 7:00.

В

• Explain the task. Ss match the invitations to the responses. Go over answers with the class.

4. a

Answers 1. c 2. d

• Ss practice the invitations in pairs.

3. b

Art and performances

a rock concert a musical a film festival a hip-hop dance performance an opera

(Note: Additional examples are italicized.)

B Pair work

• Explain the task. Ss talk about the activities in pairs. Go around the class and give help as needed.



To review the vocabulary in this Word Power, play **Vocabulary Tennis** – download it from the website.

ROLE PLAY

Learning Objectives: invite someone to go to a free-time event; accept or refuse an invitation

- Divide the class into groups A and B. Ask Students B to look at the excuses in the Snapshot on page 100 while you explain the task to Students A.
- Explain the task to Students A. Model the example questions. Elicit additional questions that Ss can use to invite someone out (e.g., *What are you doing on . . .? Are you busy on . . .?*). Write these cues on the board for Students A to use in their invitations:

activity/event day/date/time place

6 INTERCHANGE 15

See page T-130 for teaching notes.

End of Cycle 1

Cycle 2, Exercises 7–13

7 CONVERSATION

Learning Objective: use *tell* and *ask* in a conversation about making requests over the phone

A [CD 3, Track 44]

- Ask Ss to cover the text. Have Ss describe the picture. Then ask: "Have you ever taken a message? Who for? What information did you get?"
- Write this focus question on the board: What are Jake's two messages?
- Play the audio program. Then elicit the answers. (Answers: I'm not going to make it to class tonight. Could Brittney take pictures of the whiteboard?)
- Ask Ss to uncover the text. Play the audio program again. Ss read the conversation silently.
- Ss practice the conversation in pairs. Tell Ss to sit back to back.

B [CD 3, Track 45]

- Explain the task. Ss listen to find out the names of the three callers. Play the audio program.
- Elicit answers from around the class.

Audio script

1. *Caitlin* Hello? *Vanessa* Hi Caitlin, it's Vanessa. Are you in class yet? *Caitlin* No, not yet. Is everything OK? *Vanessa* I think I have the flu. I can't go to class today.

- While Students A plan their invitations, explain the task to Students B. Model how to accept or refuse an invitation. Elicit more examples from Ss (e.g., *Wow!* That sounds great! Thanks, I've really wanted to do that!).
- Model the role play with Ss. Show Ss how to ask for more information and use their own words.
- Ss work in pairs to do the role play. Remind Ss to use the cues in the book and on the board.
- Provide feedback. Then Ss change roles and do the activity again.

See the Supplementary Resources chart at the beginning of this unit for additional teaching materials and student activities related to this Cycle.

Caitlin Vanessa Caitlin 2.	Oh, I'm sorry! You need to rest! Could you tell Mr. Eaton that I'm sick? Of course. I'm sure he'll understand. Feel better, Vanessa!
2. Caitlin Scott Caitlin Scott	Hello? [<i>coughs</i>] Caitlin, it's Scott. Oh, no. Are you sick, too? Yeah, I feel terrible. I'm not going to class
Caitlin Scott	Well, you're not the only one. Hey, Rob isn't answering his phone. Would you ask him to call me after class? He has my book.
Caitlin 3.	Of course. Feel better, Scott!
Caitlin	Hello?
Danny Caitlin	Hey, Caitlin!
Caltiin	Hi, Danny! Don't tell me that you're sick, too.
Danny	No, I feel fine!
Caitlin	Great! So, what's going on? I'm having car trouble, so I'm running
Danny	late to class. Can you tell Mr. Eaton that
Caitlin	I'm going to be about 20 minutes late? Oh, good! I'm not going to be the only one in class. Sure, I'll tell him!

Answers

Vanessa, Scott, Danny

GRAMMAR FOCUS

Learning Objective: give messages using tell and ask

[CD 3, Track 46]

Tell with statements

- Focus Ss' attention on the "statement" part of the Grammar Focus box. Ask these four questions:
 - 1. "What is the message?" (I'm going to miss class tonight.)
 - 2. "Do we use tell or ask with statements?" (tell)
 - 3. "Does the message change when we use tell?" (no)
 - 4. "What are three ways to ask someone to relay a message?" (Please tell X . . . /Could you tell him/ her . . . ?/Would you tell him/her . . . ?)
- Elicit the rule for forming messages with a statement: Tell + person + (that) + the statement.

Ask with requests

- Repeat the above steps for requests with the "request" part of the Grammar Focus box.
 - 1. "What is the message?" (Could she take a picture of the board?)
 - 2. "Do we use tell or ask with requests?" (ask)
 - 3. "Does the message change when we use ask?" (no, but we use to)
 - 4. "What are three ways to ask someone to relay a message?" (Please ask X . . . /Could you ask him/ her . . . ?/Would you ask him/her . . . ?)
- Elicit the rule for forming messages with a request: Ask + person + to + the request.
- Focus Ss' attention on the Conversation on page 102. Ask: "What structures does Jake use when he gives his two messages?" (Answers: Could you tell Mr. Eaton that . . . ? Could you ask Brittney to . . . ?)
- Use the audio program to present the language.

WRITING

Learning Objective: write texts with requests

A Pair work

• Explain the task. Ask Ss to read the example messages silently. Using the example messages, demonstrate writing "texts" on a piece of paper with a S.

TIP

For timed activities such as this one, tell Ss to write quickly and not worry about correcting their text.

Α

- Present messages 1–6. Model how to unscramble the first sentence. Point out that both statements and requests begin with the words please, could, or would.
- Ss complete the task individually.
- **Option:** If Ss have difficulty with the patterns for tell and ask, ask them to read each message and find the ask examples (2, 5, 6). Ask Ss: "Are these requests?" (ves)
- Ss compare messages in pairs. Then elicit and check Ss' answers around the class.

Answers

- 1. Please tell Haru that the barbecue is on Saturday.
- 2. Could you ask Caitlin to call me at 4:00?
- 3. Could you tell Mia that the dance performance is tonight?
- 4. Would you tell Casey that the picnic is in the park?
- 5. Would you ask Maika to meet me at the stadium?
- 6. Please ask Garrett to bring the tickets to the rock concert.

B Pair work

- Explain the task and model the example conversation.
- Have pairs of students sit back to back to complete the task.

- Give Ss three minutes to write their messages. Ss write their messages.
- Option: Ss can text their messages to their partner using their phones.

B Class activity

- Explain the task and read the example dialogue with a S.
- Ss exchange their notes with a partner. Then everyone gets up to deliver each message.
- Option: Ss can use the messages on their phones to tell the other Ss the message.

10 PRONUNCIATION

Learning Objective: sound more natural using *could you* and *would you* in reduced forms in questions

A [CD 3, Track 47]

- Play the audio program. Model the consonant sounds *d* + *y* in *could* you and *would* you. Ss repeat.
- Call on different Ss to try the reductions.

11 LISTENING

Learning Objective: listen for details in messages

[CD 3, Track 48]

- Explain the task. Read the questions and point out the different parts of the messages.
- Play the audio program. Ss listen and write down the messages. Then Ss compare answers with a partner.
- Play the audio program again. Pause after every few lines to give Ss time to complete the messages.

Audio script

1.	
Fatima	Hi, John. Where are you? Class is starting soon!
John	I know. I missed the bus, so I'm going to be late
Fatima	But we're giving our class presentation today.
John	Don't worry! Would you tell the teacher that I'm going to be late? We can do our presentation at the end of class.
Fatima 2.	OK, but hurry up!
William	Hi, Samantha.
Samantha	Hi, William. Martin asked me to call him today, but he's not answering his phone. Is he in the office?
	Yes, but he's in an important meeting. Oh, Well, when he's free, would you ask him to call me?
William Samantha	Yes, of course. Thank you, William.

12 ROLE PLAY

Learning Objective: leave and take messages

- Divide the class into pairs and assign A/B roles. Explain the roles and go over the A/B cues. Elicit or explain that a *motherboard* is the main part that makes a computer function.
- Model the role play with a S. Have Ss sit back to back. Change roles if necessary.
- **Option:** Before starting the activity, tell Ss to reread the Conversation on page 102. Or Ss can listen again to the audio program in Exercise 11 to review phone language. Ask Students A to find expressions callers use and Students B to find expressions receivers use.

B Pair work

- Read out the four questions for the class. Ask Ss to repeat.
- For a new way to practice this Pronunciation, try
- **Walking Stress** download it from the website.

3. Amanda Ryan	Hi, Ryan. Where are you? Hi, Amanda. We're on Main Street. We just passed the high school.
Amanda Ryan	The high school? Oh, you've gone too far. Sorry. Jennifer's never driven to your house before.
Amanda	No problem. Could you tell her to turn around and turn left on Summer Street?
Ryan 4.	OK, Amanda, no problem. See you soon.
Brandon Brittany	Hi, Brittany. What's up? Hi, Brandon. I'm calling to see if you and Emily would like to come to our house for dinner tomorrow night.
Brandon	Thanks! I'd love to go, but Emily might be working late tomorrow.
Brittany	Well, when you see her, could you tell her that I invited you both?
Brandon	Sure. I hope we can come.

• Call on Ss to write their answers on the board.

Answers

- Message from: John Message for: the teacher Message: John is going to be late.
 Message from: Samantha
- Message for: Martin Message: Call Samantha when you're free. 3. Message from: Amanda
- Message from: Amanda Message for: Jennifer Message: Turn around and turn left on Summer St.
 Message from: Brittany
- Message for: Emily Message: Brittany invited you and Brandon to dinner tomorrow.
- Ss do the first role play, sitting back to back. Provide feedback after they finish.
- Explain the second role play and go over the A/B cues. Pairs change roles and do the new role play.

TIP

To maintain interest, it's best to ask only one pair to demonstrate the role play to the class.

READING

Learning Objectives: develop skills in summarizing; read for specific information in an article about cell phone accidents

Δ

- Books closed. To set the scene, ask Ss to brainstorm mistakes that cell phone users make while using their phones (e.g., They bump into people. They talk too loudly about personal things.).
- Books open. Call on a S to read the title aloud.
- Read the focus question. Tell Ss to read the cell phone article quickly to find the answer to the question. (Answer: The map app on the phone led to the wrong address.)

В

- Explain the task. Ss read the article silently. Remind Ss to try to guess the meanings of any words they don't know.
- Elicit or explain any new vocabulary.

Vocabulary

embarrassing: something that makes you feel ashamed or shy

accident: something bad that happens (not on purpose)

security camera: a camera, often hidden, that is meant to keep people safe

capture: get

throw: (irr., past tense threw) to push something out of your hand and through the air

track: the metal rails a train or subway moves along

lamppost: a tall post with a light on top to light roads and sidewalks

reaction: how you respond to something that has happened

For a new way to teach the vocabulary in this

Reading, try Vocabulary Mingle - download it from the website.

• Ss choose the best summary. Then go over the answer with the class. (Answer: 2)

С

- Explain the task. Ss check (\checkmark) the facts that are in the article.
- Ss complete the task individually. Then they compare answers with a partner.
- Go over answers with the class.

Answers

2, 3, 5, 7, and 8 should be checked.

D Pair work

• Explain the task. Ss work in pairs to discuss the first question. Then they discuss advice they would give to a child about using a cell phone. Have pairs share their best stories and advice with the class.

End of Cycle 2

See the Supplementary Resources chart at the beginning of this unit for additional teaching materials and student activities related to this Cycle.

Unit 16 Supplementary Resources Overview

	After the following	You can use these materials	Your students can use these materials
	SB exercises	in class	outside the classroom
	1 Snapshot		SS Unit 16 Vocabulary 1–2
			GAME Name the Picture (Life-changing
			experiences)
	2 Conversation		SS Unit 16 Speaking 1
~	3 Grammar Focus		SB Unit 16 Grammar plus, Focus 1
CYCLE			SS Unit 16 Grammar 1
X			GAME Sentence Runner (Describing
U			changes)
	4 Listening	TSS Unit 16 Listening Worksheet	
		TSS Unit 16 Extra Worksheet	
	5 Word Power		SS Unit 16 Vocabulary 3
			WB Unit 16 exercises 1–5
	6 Conversation		SS Unit 16 Speaking 2
	7 Grammar Focus	TSS Unit 16 Vocabulary Worksheet	SB Unit 16 Grammar plus, Focus 2
		TSS Unit 16 Grammar Worksheet	SS Unit 16 Grammar 2
			GAME Speak or Swim (Verb + infinitive)
	8 Pronunciation		GAME Word Keys (Vowel sounds /oʊ/
2			and /ʌ/)
CYCLE	9 Interchange 16		
ີວ	10 Speaking		
	11 Writing	TSS Unit 16 Writing Worksheet	
	12 Reading	TSS Unit 16 Project Worksheet	SS Unit 16 Reading 1–2
		VID Unit 16	SS Unit 16 Listening 1–3
		VRB Unit 16	SS Unit 16 Video 1–3
			WB Unit 16 exercises 6–10

With or instead of the following SB section	You can also use these materials for assessment
Units 15–16 Progress Check	ASSESSMENT PROGRAM Units 15–16 Oral Quiz
	ASSESSMENT PROGRAM Units 15–16 Written Quiz
	ASSESSMENT PROGRAM Units 9–16 Test

Key GAME: Online Game S VID: Video DVD V

SB: Student's BookVRB: Video Resource Book

SS: Online Self-studyWB: Online Workbook/Workbook

TSS: Teacher Support Site

My Plan for Unit 16

Use the space below to customize a plan that fits your needs.

With the following SB exercises	l am using these materials in class	My students are using these materials outside the classroom
With or instead of the following SB section	I am using these materials for assessment	

How have you changed?

Cycle 1, Exercises 1–5

SNAPSHOT

Learning Objective: discuss life-changing experiences in one's life

- Books closed. Explain that this unit is about important changes in our lives.
- Ss brainstorm things that change our lives (e.g., get married, have a child, change schools). Help with vocabulary as needed.
- Books open. Ss compare their ideas with those in the Snapshot.
- Elicit or explain any new vocabulary.

2 CONVERSATION

Learning Objective: use the comparative and present, past, and present perfect tenses in a conversation about changes in one's life

A [CD 3, Track 49]

- Set the scene. Two old friends run into each other and "catch up" on changes in their lives.
- Books closed. Play the audio program. Ask: "Has Thomas's life changed for the better or for the worse?" (Answer: for the better)
- Write these focus questions on the board:

True or false?

- 1. Thomas is still in school.
- 2. His hair is longer than before.
- 3. He's in a band.
- Play the audio program again. Then elicit the answers. (Answers: 1. false 2. true 3. false) For the false ones, ask Ss what really happened. (Answers: He finished school. He's in a play.)
- Books open. Play the audio program again. Ss listen and read along silently. Elicit or explain any new vocabulary.

Vocabulary

business administration: the study of how to run a business **drama:** plays and acting **contacts:** short for contact lenses

For a new way to practice this Conversation, try **Say It With Feeling!** – download it from the website. In Unit 16, students describe life changes and describe plans for the future. By the end of Cycle 1, students will be able to describe changes in their lives using the comparative and present, past, and present perfect tenses. By the end of Cycle 2, students will be able to describe plans for the future using verb + infinitive.

Vocabulary

driver's license: a document that proves you are legally allowed to drive a car graduate: complete your studies abroad: to a foreign country retire: to stop working, usually because one is old

- Explain the tasks. Ss discuss the questions in pairs or small groups. Remind Ss they don't have to share personal information. They can respond by saying "I prefer not to talk about that."
- Have a brief class discussion about changes that have occurred in Ss' lives.
- Ss practice the conversation in pairs. Go around the class and give help as needed.
- **Option:** Ss write their own conversation, based on the one in the book. They practice the new conversation in pairs.

B [CD 3, Track 50]

- Play the audio program once or twice. Ss listen to find out how Hayden has changed.
- Ss compare answers in small groups. Then go over answers with the class.

Audio script

Thomas	So tell me, Hayden, what else have you
Haudan	been up to? Well, let's see. I've just bought an
Пауцеп	apartment on Market Street, near the
	park. It's less noisy than downtown.
Thomas	Really? That's a very nice area. So you
	don't live with your sister anymore?
Hayden	Oh, yes, I still do. I'm going to move into
	my new place in two months.
Thomas	Are you going to live alone?
Hayden	No, actually, I got engaged to Paul.
	We're going to get married in July.
Thomas	Wow! That's great news!
	Congratulations!

Answers

Hayden bought an apartment and got engaged. She's going to get married in July.

3 GRAMMAR FOCUS

Learning Objective: use the comparative and present, past, and present perfect tenses to describe changes in one's life

[CD 3, Track 51]

- **Option:** Ask Ss to bring in some old photos that show how they have changed. Ss can show each other their photos and discuss them.
- Write these four categories on the board:

Present tense Present perfect Past tense Comparative

- Focus Ss' attention on the Conversation on page 106. Ask Ss to find examples in each category. Call on Ss to write them on the board.
- **Option:** Divide the class into four groups and assign each group a different tense.

Possible answers

Present tense

Are you still in I ha college? y Actually, I'm in a Ho play right now. Ha What's the name of I've play? Ha You look different. My character has long hair. And I wear contacts. Well, you look fantastic! **Past tense**

I majored in business administration/drama.

Present perfect I haven't seen you since you changed schools! How have you been? Have you finished college? I've just started a new job. Have you changed your hair?

Comparative

lt's longer now.

- Play the audio program to present the grammar. Then ask Ss to describe the changes to the woman in the picture (e.g., *She wears different clothes now*. *Her hairstyle is different now*.).
- **Option:** If needed, review the tenses. For the past tense, see Unit 7; for the present perfect, see Unit 10; and for comparatives, see Unit 14.

Α

- Explain the task. Ss check (✓) true statements and correct any false statements. Put this example on the board:
 - (✓) 1. I dress differently now.
 2. I've changed my hairstyle.
 My hairstyle is the same.
- Ss complete the task individually. Go around the class and give help as needed.

B Pair work

• Explain the task. Then Ss work in pairs to compare their part A responses. Ask the class: "Who has changed in similar ways?"

C Group work

- Explain the task. Ss work individually. They write five sentences describing other changes in their lives.
- Ss work in groups to compare answers. Allow about five minutes for discussion. Remind Ss to decide who in the group has changed the most.

4 LISTENING

Learning Objective: listen for details about changes in people's lives

CD 3, Track 52]

- Set the scene. Madison and Zachary are looking through online photo albums and discussing how they have changed over the years.
- Play the audio program. Ss listen and take notes on three changes they hear. Go over answers with the class.

Audio script

MadisonWhat are you looking at, Zachary?ZacharyOh, just one of our online photo albums.MadisonOh, look – it's our wedding picture.ZacharyYeah. Just think, we'll be celebrating our
fifth wedding anniversary this month.MadisonYeah, and I remember we didn't get
along so well when we first met. But
a year later, we fell in love and got
married.

Zachary	And here's a picture of our honeymoon. Wow! We sure look different now, don't we?
Madison	Yes. My hair is much shorter now. And you wore glasses back then. Oh, and look. Here's a picture of the day we brought Maggie home from the hospital.
Zachary	She's so cute. And now we have two kids. Who would have guessed?
Madison	Yeah. We're just lucky that they look like me.

Possible answers

They didn't get along when they first met. They're married now. Madison's hair is shorter. Zachary doesn't wear glasses. They have two kids now.

T-107 Unit 16

WORD POWER

Learning Objective: discuss types of life changes

A

- Explain the task. Ss complete the word map with phrases from the list.
- Call on Ss to read the phrases. Explain any vocabulary.
- Ss complete the word map. Remind them to add two more examples to each category.
- Draw the word map on the board. Ask Ss to write answers and add more examples to each category.

Answers

Appearance	Money	Skills
dye my hair	get a bank loan	improve my
grow a beard	get a credit card	English vocabulary
pierce my ears	get a pay raise	learn a new sport
wear contact	open a savings	learn how to dance
lenses	account	start a new online
get a haircut	get a mortgage	course
dress better	support a charity	learn how to paint
		take an art class
		1 IN

(Note: Additional examples are italicized.)

Cycle 2, Exercises 6–12

6 CONVERSATION

Learning Objective: use verb + infinitive in a conversation about planning for the future

A [CD 3, Track 53]

- Have Ss cover the text. Use the picture to set the scene. Ask: "What's happening? What do you think they are discussing?" Elicit ideas.
- Write this chart on the board (without the answers). Ask Ss to listen for three future plans for each person. <u>Future plans</u>

Robin: play the guitar, take guitar lessons, learn to play Latin music

Matt: learn how to dance salsa, take a trip to Puerto Rico, get a new job

- Play the audio program. Ss write their answers. Ss compare answers in pairs. Then go over answers with the class. Have Ss fill in the chart on the board.
- Have Ss uncover the text. Play the audio program again. Ss read the conversation silently.
- Elicit or explain any new vocabulary. A *resolution* is something a person "resolves" or intends to do in the future. Resolutions are often made for the new year.
- Ss practice the conversation in pairs.

B Pair work

- Explain the task and model the example with a S. Elicit additional responses and write them on the board.
- Ss discuss their changes in each category.

End of Cycle 1

See the Supplementary Resources chart at the beginning of this unit for additional teaching materials and student activities related to this Cycle.

B [CD 3, Track 54]

- Play the audio program. Ss listen to find out the answers to the focus questions.
- Elicit answers from around the class.

Audio script

Robin Matt	So, what kind of job are you looking for? Um, I've thought about it a lot. I have a minor in computer science, so I hope to get a job with a big computer company.
Robin	Well, good luck!
Matt	Thanks. Do you have any other plans for
	the new year, Robin?
Robin	
	States a bit. There are so many places that
	I've never seen. I guess the guitar will have
	to wait a couple of months.
Matt	Well, don't forget to take lots of pictures
	and post them online.
Robin	Don't worry, I won't. And I hope you get
	the job.
Matt	Me, too!

Answers

Matt wants to get a job with a big computer company. Robin would like to travel around the United States.

GRAMMAR FOCUS

Learning Objective: use verb + infinitive to ask and answer questions about plans for the future

[CD 3, Track 55]

Books closed. Write these sentences on the board:

Robin: l'd	learn how to play the guitar.
Robin: I	take lessons.
Matt: I'd	learn how to dance.
Matt: I	get a new job soon.

- Books open. Focus Ss' attention on the Conversation on page 108. Call on Ss to find the answers and to fill in the blanks on the board. (Answers: *love to, plan to, like to, hope to*)
- Ask Ss to look at the Grammar Focus box.
- Ask: "What do these structures have in common? What other structures follow this pattern?" (Answers: They are verb + infinitive; *going to, want to*)
- Play the audio program. Then have Ss make sentences of their own (e.g., *I don't plan to get married this year.*).
- For more practice with verb + infinitive, play **Line Up!** download it from the website. Ss line up according to the age when they hope to marry, how many children they hope to have, etc.

Α

- Explain the task. Tell Ss to write true information about themselves. Encourage Ss to use each verb from the Grammar Focus box at least once.
- Ss work individually to complete the sentences. Remind Ss to add two more statements for numbers 9 and 10. Go around the class and give help. (Note: Don't check Ss' answers until the end of part B.)

B Pair work

- Ss work in pairs to discuss their responses. Tell pairs to check (✓) the statements on their lists that are the same and to put an X next to the ones that are different.
- Elicit some "same" and "different" responses from pairs.

C Group work

- Explain the task. Call on Ss to read the questions. Check for correct intonation.
- Ss work in small groups. They take turns asking and answering the questions. Tell Ss to ask the questions in any order they want. Also encourage Ss to ask follow-up questions and to respond to group members' plans.
- **Option:** Encourage Ss to use all of the Wh-words as follow-up questions at least once: Why, Where, When, Who, and How.

8 PRONUNCIATION

Learning Objective: recognize the differences in pronunciation in words spelled with *o*

A [CD 3, Track 56]

- Explain that words spelled with *o* are pronounced in different ways in English. Point out the two examples in the book.
- Play the audio program and let Ss listen to the two sounds and practice.
- Elicit more words that contain the two sounds (e.g., grow, oh, son, from).
- Option: If Ss are having problems, ask them to find words spelled with o in the unit. Say the words, and ask Ss which have the /ou/ sound, which have the /n/ sound, and which have some other sound.

For more practice with this Pronunciation, play **Bingo** – download it from the website.

B [CD 3, Track 57]

• Explain the task. Model the first word.

- Play the audio program. Ss check (✓) the sound they hear.
- **Option:** Ss first check (✓) the sound they think is represented by the letter o. Then play the audio program. Ss check if their guesses were right or wrong.
- Check Ss' answers on the board.

Answers				
, ,			home money	

• **Option:** Ss work in pairs. They write a conversation with at least five words from part A or B. Then Ss practice the conversation.

TIP

Each week, select a "sound of the week" and focus specifically on that (or, in this case, the two sounds).

See page T-131 for teaching notes.

10 SPEAKING

Learning Objective: describe plans about a future trip

A Group work

- Explain the task. Groups make plans to take an English course abroad. The whole group has to agree on the destination. Go over the details they need to think about (e.g., *place, time, length, housing, coursework, tourist places to visit*). Model the conversation with three Ss.
- Encourage Ss to use a variety of verb + infinitive forms.
- Ss work in small groups to discuss their plans. Set a time limit of about ten minutes. Tell groups to choose one person to take notes.

11 WRITING

Learning Objective: write about plans for a class trip abroad

A Group work

- Explain the task. Ask Ss to read the example plan silently. Ss write a similar plan, based on their discussion in Exercise 10.
- Ss form the same small groups as in Exercise 10. They write their plan for an English course abroad. Go around the groups and give help as needed. Each S should write their group's plan.

TIP

If you notice that you always monitor groups in the same order (e.g., you always start at the front of the class), change your routine. Try starting from another direction so that some Ss do not get ignored.

B Class activity

- Explain the task.
- Groups present their plans to the class. Encourage the whole class to try to agree on one of the trips.

B Pair work

- Ss pair up with a S from another group and read each other's trip ideas.
- Pairs discuss how their trips are similar.

12 READING

Learning Objectives: make inferences about audience; read for specific information in an article about a person's goals

Α

- Go over the question. Ask Ss to read the article to find out what it is about.
- Ss read the article individually. Then have Ss tell you what the article was generally about.

Answer

An important invention

В

- Explain the task. Ss read the article silently. Remind Ss to try to guess the meanings of any words they don't know.
- Ask: "Who do you think the article was written for?" Go over the answer with the class.

Answer

People who care about the environment

Elicit or explain any remaining new vocabulary.

Vocabulary

benefit: to help someone or something else
accomplish: achieve; to get something done or
make something happen
garbage: unwanted things that are thrown away
plastic: a light, artificial substance, such as is used
to make water bottles
century: 100 years
extraordinary: very special or unusual
donate: to give money, goods, or services freely,
without being paid

С

- Read aloud the questions in part C. Then ask Ss to look for the answers. (Encourage Ss to look for the information quickly, without reading the whole article again.) Give Ss a time limit.
- Ss compare answers in pairs or groups. Have the Ss who finish first write their responses on the board.

Answers

- 1. He was on vacation in Greece.
- 2. He left school to start The Ocean Cleanup.
- 3. It takes centuries to break down.
- He asked people to donate money online.
 He hopes the oceans will be clean in 20 or

30 years.

D Group work

• Explain the task. Ss work in pairs to discuss a personal goal that they've achieved or a goal that someone else has achieved. Have a few Ss share their goals with the class.

End of Cycle 2

See the Supplementary Resources chart at the beginning of this unit for additional teaching materials and student activities related to this Cycle and for assessment tools.



SELF-ASSESSMENT

Learning Objectives: reflect on one's learning; identify areas that need improvement

- Ask: "What did you learn in Units 15 and 16?" Elicit Ss' answers.
- Ss move on to the Progress check exercises. You can have Ss complete them in class or for homework, using one of these techniques:
 - 1. Ask Ss to complete all the exercises.
 - 2. Ask Ss: "What do you need to practice?" Then assign exercises based on their answers.
 - 3. Ask Ss to choose and complete exercises based on their Self-assessment.

1 DISCUSSION

Learning Objective: demonstrate one's ability to discuss future plans

A Group work

• Explain the task. Ss work in groups of four. Each S writes the names of the other three Ss in the first column. Ss then ask each other about their weekend plans. Encourage them to ask follow-up questions to find out details. Model the example with two Ss.

2 ROLE PLAY

Learning Objective: demonstrate one's ability to make and accept or decline invitations

- Elicit different ways to make invitations, accept invitations, refuse invitations, and make excuses. Write them on the board.
- Explain the task. Ss work in pairs. Student A invites Student B to an event from Exercise 1. Student B accepts or refuses.

• Ss complete the task. Go around the class and check their use of the present continuous and be going to.

B Group work

• Explain the task. Ss discuss the questions in groups and share their results with the class.

- Model the role play with a S.
- Ss complete the role play in pairs. Then they change roles and practice again. Go around the class and give help as needed.

LISTENING

Learning Objective: demonstrate one's ability to take phone messages

[CD 3, Track 58]

- Set the scene and explain the task. Ss will hear two telephone calls. They listen and write the name of the person the message is for, the caller, and the message.
- Play the audio program once or twice. Ss listen and complete the messages.

Audio script

1.	
Mr. Daniels	
Alyssa	Hi, Mr. Daniels. This is Alyssa Jenkins.
	Is Matthew there? I've tried calling his
	cell, but he's not answering.
Mr. Daniels	I'm sorry, Alyssa. Matthew isn't here.
	May I take a message?
Alyssa	Oh, um. Sure. Would you tell him to
	meet me at the theater at 7:00? The
	play starts at 7:30.
Mr. Daniels	OK, let me just write this down. So,
	you want him to meet you at the
	theater at 7:00, right?
Alyssa	That's right.
	And the play is at 7:30, right?
Alyssa	Yes, that's right. Thanks so much.
, , , , , , , , , , , , , , , , , , ,	
Mr. Daniels	No problem. Have a good time!

SURVEY

Learning Objective: demonstrate one's ability to ask and answer questions about changes in one's life

A Class activity

• Explain the task and go over the chart. Explain any new vocabulary. Then elicit how to make guestions with the phrases in the chart (e.g., Do you not wear glasses anymore?).

SPEAKING

Learning Objectives: demonstrate one's ability to set goals; demonstrate one's ability to decide how best to accomplish goals

• Ss check (✓) the goals they want to accomplish individually. Then they add two more goals.

WHAT'S NEXT?

Learning Objective: become more involved in one's learning

• Focus Ss' attention on the Self-assessment again. Ask: "How well can you do these things now?"

• Set a time limit of about ten minutes. Ss complete the task. Go around the class and note any grammar or vocabulary errors.

B Class activity

- Ss compare their information as a class. Ask: "Who has changed the most?"
- Explain the task. Each S chooses one goal. Then they plan how to achieve the goal in pairs.
- Model the example conversation with a S. Then Ss complete the task in pairs. Go around the class and check their use of verb + infinitive.
- Ask Ss to underline one thing they need to review. Ask: "What did you underline? How can you review it?"
- If needed, plan additional activities or reviews based on Ss' answers.

2.

```
Man Hello.
```

```
Kayla Hi. Jacob?
```

- No, sorry. Jacob isn't here right now. Can I Man take a message?
- Kayla Yes, thanks. Do you have a pen?
- Yeah. Go ahead. Man
- Kayla OK. This is Kayla. Could you tell him that I'm still at the barbecue? Please ask him to pick me up here. Not at home.
- OK. So, you're still at the barbecue, right? Man Kayla Yes, that's right.
- Man
- And he should pick you up there. Not at home. Right?
- Kayla That's right. Thanks.
- Man No problem.
- Go over answers with the class.

Possible answers

- 1. Message for: Matthew Caller: Alyssa Message: Meet her at theater at 7:00. The play is at 7:30.
- 2. Message for: Jacob Caller: Kayla Message: Pick her up at barbecue, not at home.

Interchange activities

INTERCHANGE 1

Learning Objective: interview classmates to learn more about their backgrounds

A Class activity

- As a warm-up, ask a S: "What's your name? What city are you from?"
- Go over the questions in the chart. Help Ss with vocabulary and pronunciation. If necessary, review hobbies and the months of the year.
- Explain the task. Model the questions with a S. Point out that Ss will write one more question and then interview three classmates.
- Ss complete the task. Go around the class and give help as needed. Write down any grammar or vocabulary errors and go over them after Ss complete the task.

B Group work

- Explain the task. Go over the questions and review the vocabulary if needed. Ask, "Who has a long first name?" Have a S answer.
- Ss discuss the questions as a group.
- **Option:** Elicit interesting information that Ss found out about their classmates.

Interchange activities


INTERCHANGE 1 Getting to know you

A CLASS ACTIVITY Add one more question to the chart. Go around the class and interview three classmates. Complete the chart.



	Classmate 1	Classmate 2	Classmate 3
What's your first name?			
What's your last name?			
What city are you from?			
When's your birthday?			
What's your favorite color?			
What are your hobbies?			
GROUP WORK Compare your information. Then discuss these questions. Who ?			
	our information. Then disc	cuss these questions.	

114 Interchange 1



Learning Objective: survey classmates to learn more about their routines

A Class activity

- Focus Ss' attention on the pictures at the bottom of the page. Ask: "What does the man do every day? What time does he do each thing?"
- Go over any new vocabulary in the list. Teach or review how to write and say times.
- Explain the first part of the task. Ask Ss: "What time do you get up during the week?" Ss complete the first line in the *Me* column. Then they complete the rest of the column individually. Allow about three minutes. Go around the class and give help as needed.

- Explain the rest of the task. Ss go around the class and interview two classmates. They write each classmate's name at the top of the column and ask the questions in the chart. They write a time for each response.
- Model the task with a S.
- Set a time limit of about 15 minutes. Then Ss complete the task. Go around the class and give help as needed. Write down any errors you hear for Ss to correct later.

TIP

At beginning levels, sometimes instructions are difficult to understand. It is much more effective to model the task than to explain it.

B Pair work

- Explain the task. Go over the useful expressions and model the example conversation with a S.
- Ss complete the task in pairs. Encourage them to explain why their schedules are similar.
- Elicit answers from the class.

Learning Objective: talk more

fluently when asking about prices of items for sale

Α


- Point out the title. Explain that a flea market is a place where people sell used things. Sellers have an "asking price," but people bargain.
- Ask: "Are there flea markets in your country? Do people bargain for better prices?" Encourage discussion.
- Focus Ss' attention on the pictures on both pages. Ask: "What do you see here? What are these people doing?"
- Divide the Ss into pairs and assign pages A and B. Explain the task.
- Focus Ss' attention on the tablet. Ask: "What is a good price for a used tablet?" Tell Ss with page A to choose an "asking price" and write it down. Then focus Ss' attention on the mugs. Ask: "What is a good price for mugs?" Tell Ss with page B to choose an "asking price" and write it down.
- Ss work individually to make up prices for the remaining items.

TIP


If Ss have difficulty with a specific task, try a different grouping for the task. For example, have them work in small groups instead of pairs.

B Pair work

• Explain the task. Ss work in pairs. Students A and B take turns as buyer and seller. The buyers choose three things they want to buy from their partner's page. Buyers decide on a good price for each thing.



- Model the example conversation with a few Ss, showing that A is the buyer and B is the seller. Remind the class to vary the conversation and to bargain.
- Give Ss a time limit of about ten minutes. Explain that partners need to take turns starting the conversation so that each S is both buyer and seller.
- Continue until both partners buy and sell at least three things. Tell the Ss to write down the prices they bought the things for.
- Go around the class and give help as needed.



- **Option:** Ask a pair of Ss to perform their role play for the class. Alternatively, Ss can change partners and try the activity again.
- **Option:** Ss make a list of six to eight things to sell at a flea market. They can also bring in two or three things and role-play a sale at a flea market.

C Group work

- Ss look at the "sold for" part of their page and add up the amount of money they made individually.
- Ss work in groups to take turns comparing who made the most money at the flea market. Go around the room and encourage Ss to talk about their sales with useful expressions from Unit 3.
- **Option:** Elicit the best bargains Ss got.

Learning Objective: speak more fluently when making plans

Α

- Explain the task. Ss read the directions. Ss write three things they need to do and three things they want to do this weekend and the days and times. Model an example for *need to* and *want to* for the class.
- Ss complete the task individually.

B Pair work

- Explain the task. Model the example with a S. Review invitations and polite refusals if necessary. Point out that Ss should give a reason if they decline an invitation.
- Ss work in pairs to agree on two activities to do together.

C Group work

- Explain the task. Pairs work with another pair to take turns making and responding to invitations.
- Go around the room and encourage Ss to respond politely.

D Class work

- Explain the task. Read the example. Groups share their choices with the class.
- **Option:** Elicit interesting refusals that Ss made.

INTERCHANGE 4 Are you free this weekend?




 ${\Bbb A}\,$ Write three things you need to do and three things you want to do this weekend Include the days of the week and the times.

I need to	I want to

- B PAIR WORK Invite your partner to do things on the weekend. Accept or decline invitations. If you decline an invitation, explain why. Agree on two activities to do together.
 - A: Would you like to see a movie on Saturday at 8:00 P.M.?
 - B: I'd like to, but I need to study for a test. Would you like to go to the park on Sunday at 10:00 A.M.?
- A: Yes, I would. And would you like to . . . ?
- C GROUP WORK Get together with another pair. Can you agree on two things to do together?
- D CLASS WORK Explain your group's choices to the class. "Eu-jin wanted to go to the park on Sunday at 10 A.M., but Serhat needs to visit his aunt on Sunday morning, so we're going out for lunch on Sunday at . . ."

118 Interchange 4



Learning Objective: speak more fluently when asking and answering questions about family members

Class activity

- Focus Ss' attention on the pictures. Explain the task. Point out that Ss can use the pictures to say what their family members are doing these days. Two things they say will be true and one will be false.
- Model the dialogue with a S. Point out that Ss can only ask two questions to guess which statement is false.
- Set a time limit of 10 to 15 minutes. Ss complete the activity with at least three other classmates, taking turns to speak and guess.
- Go around the room. Note any errors, but don't point them out.
- Have Ss share what they learned about their classmates' family members. Go over any errors you noticed by writing them on the board and asking Ss to correct them.

Learning Objective: speak more fluently about free-time activities

A Class activity

- Focus Ss' attention on the chart. Read through the list of items. Explain any unfamiliar vocabulary.
- Have Ss add two of their own ideas to the chart.
- Explain the task. Ss ask each other who does these activities, how often they do them, and how well they do them. Point out that Ss must try to find one person who does each thing. Also, they cannot use the same name twice.
- Model the task with a S at the front of the class, using the example conversation.
- Set a time limit of 10 to 15 minutes. Ss go around the room and complete the activity.

B Group work

- Focus Ss' attention on the picture. Ask: "What is a fundraiser?" Elicit ideas. If needed, explain that it is an event where people raise money to get something or to benefit a charity or other organization. Sometimes people make things or perform services to get the money.
- Explain the task. Tell Ss to imagine the class is participating in a fundraiser. Ss choose three people from the class to help raise money at the fundraiser. Ask: "What will each person do for the fundraiser? Why?"

INTERCHANGE 6 What's your talent?

A CLASS ACTIVITY Add two items to the chart. Does anyone in your class do these things? How often and how well? Go around the class and find one person for each activity.

	Name	How often?	How well?
bake cookies			
cook			
cut hair			
do card tricks			
fix things			
play an instrument			
sing			
do yoga			

- A: Do you bake cookies?
- B: Yes, I do.
- A: How often do you bake cookies? B: Once a month.
- A: Really? And how well do you bake?
- B GROUP WORK Imagine there's a fundraiser to buy new books for the school library this weekend. Who do you think can help? Choose three people from your class. Explain your choices.
 A: Let's ask Lydia to help with the fundraiser.
- A: Let's ask Lydia B: Why Lydia?
- A: Because she bakes cookies very well.
- C: Yes, she really does. And Mariana is very good at fixing things. Let's ask her, too!



120 Interchange 6

- Model the conversation with two Ss. Then Ss complete the task in small groups.
- Ask the groups to share and explain their choices with the class. Have the class agree on the three people.

T-120 Interchange activities



Learning Objective: speak more fluently about past events using the simple past

Group work

- Focus Ss' attention on the board game and read the instructions. Show Ss how to write their initials on small pieces of paper and use them as markers.
- **Option:** Ss can use other small items as markers (e.g., pen caps or erasers).
- Show Ss how to toss a coin. Point out which side is face up and which side is face down.
- Have different Ss read the questions in each space. Explain that a "free question" can be any question another player wants to ask you. Remind Ss they can make up an answer if they don't want to answer truthfully.
- Then ask two Ss to model the example conversation. Point out that Ss should ask follow-up questions.
- Show how to play the game with a group of three Ss.

TIP

In low-level classes, it is more effective to model a game or activity than to explain it.

- Ss play the game in small groups. Go around the class and encourage Ss to ask follow-up questions.
- **Option:** Ask Ss to share any interesting information they learned about their classmates.

Learning Objective: describe places in a neighborhood with *there*

places in a neighborhood with there is/there are and quantifiers

Class activity

- Explain that Ss will play a guessing game. Read the locations. Elicit or explain any location meanings.
- Read the instructions. Put Ss into two teams, A and B. Explain that each team will choose a location and keep it secret for now.
- Explain that one S from each team will go to the front of the class. Those two Ss will guess the other team's location.
- Teams then show the opposite team the location but keep it secret from that team's guesser. Teams take turns giving clues to the other team's guesser. Point out that Ss will use *there is/ there are* and quantifiers. Model an example: "There are a lot of people waiting at this place." is one clue, and "There are a lot of planes." is a second clue.
- Explain that teams can give up to ten clues. The teams try to guess the location in as few guesses as possible. Each clue is worth one point. Teams don't want many points.
- Have three Ss model the example conversation at the bottom of the page.
- Show how to play the game with a group of three Ss.

TIP

In low-level classes, it is more effective to model a game or activity than to explain it.

• Put the class into two teams to play. Listen to make sure that Ss use *there is/there are* + quantifiers. Give help as needed.

INTERCHANGE 8 Where are we?

- CLASS ACTIVITY Play a guessing game. Follow these instructions.
- 1. Get into two teams, A and B.
- 2. Each team chooses one of the locations below. Keep it a secret!
- 3. Each team chooses a teammate to guess the other team's location. He or she is the guesser.
- 4. Show your location to all the students on the other team, except their guesser
- 5. Take turns giving your guessers one clue at a time until they guess the location. Use There is/ There are plus a quantifier. You cannot give more than 10 clues. Your team can get 1 to 10 points, depending on how many clues you need to give your guesser (1 clue = 1 point) before he or she guesses the right location. Remember: you don't want to get many points!
- 6. At the end of the game, the team with fewer points wins.



- A: There is a lot of food here. Where are we?
- B: You're in a grocery store.
- C: No. There aren't any walls here. This isn't a building. B: You're at an outdoor market!
- A: Correct! We're at an outdoor market

122 Interchange 8



B Class activity

- Tell pairs to look over their answers (i.e., the differences between the two pictures) and to choose one to write on the board. Encourage them to come to the board quickly by making it a rule that no answer can be written twice.
- To check the answers written on the board, ask the pair who wrote an answer to read it aloud for the class. Then find out if other Ss agree. If they do agree, go on to the next answer until all of them have been checked. If Ss don't agree, ask the class to look at both pictures again to check it.

INTERCHANGE 9A

Learning Objective: speak more fluently about people's appearance

A Pair work

- Ss work in pairs. One S looks at Interchange 9A and the other S looks at Interchange 9B.
- Explain the task. Both Ss have pictures of a party, but there are some differences in the pictures. Ss ask each other questions to find the differences without looking at their partner's picture.
- Ask different Ss to read the questions at the top of the page. Point out that Ss can use these questions to find the differences.

 Model the task with one pair. Ask: "What is Daniel wearing in Picture 1? in Picture 2?" Elicit answers. (Answers: Student A: In Picture 1, Daniel is wearing a blue shirt. Student B: In Picture 2, he's wearing a light brown/beige shirt.)

TIP

With information gap activities, tell Ss to sit across from their partners and put a textbook between them. That way, they can hear each other but not see each other's pictures.

• Ss complete the task in pairs. Go around the class and give help as needed.

INTERCHANGE 9B


Possible answers

- In Picture 1, Dave is wearing a blue shirt. In Picture 2, he's wearing a light brown/ beige shirt.
- 2. In Picture 1, Dave has blond hair. In Picture 2, he has brown hair.
- 3. In Picture 1, Joanna's hair is short. In Picture 2, it's long.
- 4. In Picture 1, Joanna is standing. In Picture 2, she's sitting.
- In Picture 1, Joanna is wearing pants and sneakers. In Picture 2, she's wearing a dress and shoes.
- 6. In Picture 1, Leon is wearing an orange shirt and shorts. In Picture 2, he's wearing a denim jacket and jeans.
- 7. In Picture 1, Isla's T-shirt is yellow. In Picture 2, it's red.
- In Picture 1, Isla has short blond hair. In Picture 2, she has long light brown hair.
- 9. In Picture 1, Megan has long curly red hair. In Picture 2, she has short curly red hair.
- 10. In Picture 1, Megan is wearing a long dress. In Picture 2, she's wearing a short dress.
- 11. In Picture 1, Elliott is wearing a green shirt and long pants. In Picture 2, he's wearing a gray shirt and shorts.

INTERCHANGE 9B Find the differences


STUDENT B

- A PAIR WORK How many differences can you find between your picture here and your partner's picture? Ask questions like these to find the differences. How many people are standing / sitting / wearing . . . / holding a drink? Who?
 - What color is . . .'s T-shirt / sweater / hair? Does . . . wear glasses / have a beard / have long hair?
 - What does . . . look like?



B CLASS ACTIVITY How many differences are there in the pictures? "In picture 1, Daniel's shirt is . . . In picture 2, it's . . . "

124 Interchange 9b



Learning Objective: speak more fluently about one's lifestyle

A Pair work

- Focus S's attention on the survey. Ask a few Ss to say what they think is fun and how many times they've done something fun in the last week.
- Explain the task. Then Ss read the questions silently. Elicit or explain any new vocabulary.
- Model the activity by asking a S the first interview question. Explain that the S should answer with the number of times he or she has done the thing asked about.
- Show how to use the chart at the top to calculate the number of times into points. Based on Ss' responses, show where to write the number of points.
- Ss complete the survey in pairs. Go around the class and give help as needed.
- **Option:** To make Ss listen more carefully, tell them to ask the questions in a different order.

B Group work

- Explain the task and demonstrate how to add up the points. Then ask a few Ss to read the results chart and the example reading. Point out that Ss will use the results chart to create their own explanation about how much fun their partner has.
- Ss use their surveys to make notes about how much fun their partner has.
- In groups, Ss take turns talking about how much fun their partner has.

C Class activity

- Explain the task and read the example.
- Ask the class: "Who knows how to have fun? Why? Who needs to have more fun? In what way?" Elicit Ss' answers.

Learning Objective: speak more fluently when giving suggestions about one's city

A Pair work

• Ask: "What are some fun and exciting places and things for tourists to do in your city?" Elicit Ss' answers.

TIP

To get Ss' attention, give them instructions from different places. Sometimes give them from the back of the classroom; other times give them from the middle of the classroom.

- Explain the task. Ss make a city guide for tourists, such as for a travel website. Have them choose their own city or a city they know well.
- Focus Ss' attention on the photos and the text. Point out that this guide is from a city's website. Go over the text. Point out that the photos provide ideas about topics to write about. Elicit or explain any new vocabulary. Explain that a *reasonable price* is one that isn't too expensive.
- Ss complete the guide in pairs in class or for homework.


B Class activity

- Explain the task. Ask different Ss to read the follow-up questions aloud. Then elicit additional questions and ask a S to write them on the board.
- Ss compare their city guides in small groups. (If possible, Ss should work with classmates who wrote about different cities.)
- Go around the class and encourage Ss to ask follow-up questions.

INTERCHANGE 11 Welcome to our city!

....

A PAIR WORK You want to attract more visitors to your city or town. Complete the sentences below and add one more sentence to write a guide for tourists.



B CLASS ACTIVITY Read your guide to the class. Ask follow-up questions to learn more.

What is the first place you should visit? What is an exciting place to have fun on a Saturday night? What is a relaxing place to visit on a Sunday

morning? What is a quiet place to study or do some work? What is a really beautiful area that you shouldn't mise?

did you find especially interesting about them?

C CLASS ACTIVITY Which are your two favorite guides? Which details

What is a dangerous area that you should avoid? What places are usually too crowded? Where can you exercise outdoors? What fun things can you do for free? Where's a popular place to meet?

126 Interchange 11

C Class activity

• Ask groups to share their favorite guides and give examples of details they found interesting. Have the class choose their favorite guides overall.

T-126 Interchange activities



Learning Objective: speak more fluently about health problems and medical advice

A Group work

- Focus Ss' attention on the board game and read the instructions. Show Ss how to write their initials on small pieces of paper and use them as markers.
- **Option:** Ss can use other small items as markers (e.g., pen caps or erasers).
- Show Ss how to toss a coin. Point out which side is face up and which side is face down.
- Have different Ss read the problems in each space. Elicit or explain any vocabulary. Then ask three Ss to model the example conversation.
- Show how to play the game with a group of three Ss.

TIP

In low-level classes, it is more effective to model a game or activity than to explain it.

• Ss play the game in small groups. Go around the class and encourage Ss to use the expressions in the useful expressions box.

B Class activity

• Read the question. Elicit information from each group. Encourage them to give examples.

Learning Objective: speak more fluently about types of food

A Pair work

- Set the scene and explain the task. Explain that a food truck usually has a theme or specific type of food it sells, such as only foods made with bacon, or a combination of Indian curry and tacos, or savory cupcakes. They usually offer fewer dishes than a regular restaurant menu.
- Ask the class about any food trucks they have seen or eaten from. Elicit possible themes and foods for a food truck from the class. Encourage Ss to be creative and to think of their favorite foods.
- Ss complete the task in pairs. Ss choose a name for their food truck and write it at the top of the menu. To help Ss think of ideas, ask these questions: "What kind of food truck is it? What's special about it?" Then they complete the menu.
- Go around the class and give help with vocabulary, spelling, or prices.

B Group work

- Read the instructions and explain the task. Pairs trade menus with another pair and order food and drinks from each other's menu.
- Then pairs make suggestions about the other pair's menu. Tell Ss they may want to make suggestions about the prices, the most interesting dish, the healthiest dish, and the name of the food truck.
- Elicit answers from the class. Encourage Ss to explain their reasons.

INTERCHANGE 13 Planning a food festival

- A PAIR WORK Imagine your class is organizing a food festival with different food trucks. You and your classmate are responsible for one of the trucks. Choose a name for your truck. Write it at the top of the menu. Then, write the food and drinks you'd like to sell at your truck. Then write the prices.
- B GROUP WORK Trade your menus with another pair. Order food and drinks from their menu, and then leave some suggestions about the menu on the message board.



128 Interchange 13



Learning Objective: speak more fluently about general knowledge facts

A Pair work

• Write these subjects on the board:

biology	geography
science	history
chemistry	foreign languages

 As a warm-up, ask: "Do you watch quiz shows on TV? How well would you do with these subjects?" Encourage discussion.

- Explain the task. Model the first question with its three choices. Point out the photos that refer to the question.
- Call on Ss to read through the list of questions and their choices. (It's best not to explain new words at this time as this might give away the answer.)
- Model this possible conversation with a S:
 - T: Look at question 1. Which place is the wettest: Kaua'i, Hawai'i; Manaus, Brazil; or Emei Shan, China?
 - S: I think Kaua'i, Hawai'i, is the wettest.

- T: Hmm. I think Manaus, Brazil, is the wettest.
- S: I don't agree. Actually, I think Emei Shan, China, is the wettest.
- T: OK, I guess we disagree here. So I'll check Kaua'i, Hawai'i, and you check Emei Shan, China. We'll find out later who got the correct answer for this one.
- S: Now it's my turn. Let's go on to question 2. Which country . . . ?
- Ss work in pairs. Ss take turns asking and answering the questions. Tell Ss to cover the answers.
- After pairs have completed the quiz, they write two more questions and three answer choices for each.
- Then pairs correct their incorrect answers.
- Allow five to ten minutes for the activity.

B Pair work

- Explain the task. Pairs check their answers at the bottom of the quiz. They get one point for every correct answer they had originally.
- Ask the class which pair got the most points.

C Class activity

- Explain the task. Pairs ask the class their two questions. If the class can't answer a question, the pair gets a point.
- Have pairs report their total points at the end.

Learning Objective: speak more fluently about weekend plans

Class activity

- As a warm-up, ask: "What are you doing this weekend?"
- **Option:** Let the class ask you about your weekend plans.
- Ask Ss to look at the items in the chart. Elicit or explain any new vocabulary. Call on Ss to form the questions from the phrases (e.g., *Are you going to go to a party this weekend?*).
- Model by asking different Ss: "Are you going to go out of town this weekend?" When a S says "no," go on to the next person until you find someone who says "yes." Write that person's name in the chart, and ask at least two follow-up questions. Write the details in the Notes column.
- Ask two Ss to model the conversation.
- Model how to react to hearing about someone's plans (e.g., *Really? That sounds great! Wow! That sounds like fun!*). Ss practice the expressions.
- Ss move around the class to do the activity.

TIP

It's best not to interrupt Ss during a fluency exercise. For this type of activity, communication of real information is more important than grammatical or lexical accuracy.

• After the activity, go over any common errors.

INTERCHANGE 15 Weekend plans

CLASS ACTIVITY What are your classmates' plans for the weekend? Add two activities to the list. Then go around the class and find people who are going to do these things. For each question, ask for more information and take notes.

Find someone who's going to	Name	Notes
go to a party		
go out of town		
go shopping		
see a live performance		
see/watch a movie		
see/watch a game		
meet friends		
visit relatives		
clean the house		
study for a test		


A: Samira, are you going to a party this weekend?

B: Yes, I am.

A: Where is the party going to be?

B: At my friend Lila's place. She's having a party to celebrate her birthday.





Learning Objective: speak more fluently about possibilities for the future

A Pair work

- Focus Ss' attention on the picture. Elicit what kind of dreams and plans the person has.
- Explain the task and that Ss will discuss their answers in pairs. Direct Ss' attention to the first question in the chart. Model the example conversation at the bottom with a S.
- **Option:** Have Ss ask you the questions in the chart. Reply with your own information. If there are any problems with pronunciation or intonation of questions, review briefly.
- Then in pairs, Ss take turns asking and answering the questions from the chart. They record their own and their partner's answers on the chart. Encourage them to ask follow-up questions.
- Go around the class and give help as needed.

B Group activity

- Explain the task. Model the example conversation with two Ss.
- Pairs join another pair and take turns explaining their possible future plans.
- **Option:** Ask each group to choose the most interesting or unusual future plans that someone talked about. Then that S tells the rest of the class about his or her plans.

Grammar plus

UNIT 1

1 Statements with *be*; possessive adjectives **___**page 3

Don't confuse contractions of be with possessive adjectives: You're a student. Your class is English 1. (NOT: You're class is English 1.) He's my classmate. His name is Ricardo. (NOT: He's name is Ricardo.)

Choose the correct words.

- 1. This (is) / are Dulce Castelo. She's / Her a new student from Santo Domingo.
- 2. My name am / is Sergio. I'm / He's from Brazil.
- 3. My brother and I is / are students here. Our / We're names are Nate and Chad.
- 4. He's / His Kento. He's / His 19 years old.
- 5. They're / Their in my English class. It's / Its a big class.

2 Wh-questions with be page 4

Use What to ask about things: What's in your bag? Use Where to ask about places:
 Where's your friend from? Use Who to ask about people: Who's your teacher?
 Use What... like? to ask for a description: What's your friend like?

Match the questions with the answers.

- 1. Who's that? _____f
- **2.** Where's your teacher? _____
- **3.** What are your friends like? _____
- 4. Where's she from? _____
- 5. Who are they? _____
- 6. What's his name? _____

- a. They're really nice.
- **b.** She's from South Korea.
- c. They're my brother and sister.
- **d.** His name is Daniel.
- e. He's in class.
- **f.** That's our new classmate.

3 Yes/No questions and short answers with be page 5

■ Use short answers to answer yes/no questions. Don't use contractions with short answers with Yes: **Are you** from Mexico? Yes, **I am**. (NOT: Yes, I'm.)

Complete the conversations.

- **1. A:** <u>Are they</u> in your class?
 - B: No, _____. They're in English 2.
- **2.** A: Hi! ______ in this class?
- B: Yes, _____. I'm a new student here.
- 3. A: ______ from the United States?
 - B: No, ______. We're from Calgary, Canada.
- **4. A:** Hi, Monica. ______ free?
 - B: No, ______. I'm on my way to class.
- 5. A: That's the new student. ______ from Paraguay?
 - B: No, _____. He's from Uruguay.
- 6. A: ______ from Indonesia?
- B: Yes, ______. She's from Jakarta.



Simple present Wh-questions and statements page 10

Statements

- Verbs with *he/she/it* end in -s: He/She **walks** to school. BUT I/You/We/They **walk** to school.
- Have, go, and do are irregular with he/she/it: She has a class at 1:00. He goes to school at night. She does her homework before school.

Wh-questions

- Use does in questions with he/she/it and do with all the others: Where does he/she/it live? Where do I/you/we/they live?
- Don't add -s to the verb: Where does she live? (NOT: Where does she lives?)

Complete the conversations with the correct form of the verbs in parentheses.

- 1. A: I <u>have</u> (have) good news! Mona (have) a new job.
 - B: How ______ she _____ (like) it?
 - A: She _____ (love) it. The hours are great.
 - B: What time ______ she _____ (start)?
 - A: She ______ (start) at ten and ______ (finish) at four.
- **2.** A: What ______ you _____ (do)?
 - B: I'm a teacher.
 - A: What ______ you _____ (teach)?
 - B: I ______ (teach) Spanish and English.
 - A: Really? My sister _____ (teach) English, too.

2 Time expressions page 12

- Use in with the morning/afternoon/evening. Use at with night: He goes to school in the afternoon and works at night. BUT: on Friday night.
- Use at with clock times: She gets up at 7:00.
- Use on with days: He gets up early **on** weekdays. She has class **on** Mondays.

Complete the conversation with time expressions from the box. You can use some words more than once.

at early in on until

```
A: How's your new job?
```

- B: I love it, but the hours are difficult. I start work ______ 6:30 A.M., and I work ______ 3:30.
- A: That's interesting! I work the same hours, but I work ______ night. I start ______ 6:30 ______ the evening and finish ______ 3:30 _____ the morning.
- **B:** Wow! What time do you get up?
- A: Well, I get home ______ 4:30 and go to bed ______ 5:30. And I sleep
- ______2:00. But I only work ______ weekends, so it's OK. What about you?
- B: Oh, I work _____ Monday, Wednesday, and Friday. And I get up _____ around 5:00 A.M.

Demonstratives; one, ones page 17

- With singular nouns, use this for a thing that is nearby and that for a thing that is not nearby: How much is this hat here? How much is that hat over there?
- With plural nouns, use these for things that are nearby and those for things that are not nearby: How much are these earrings here? How much are those earrings over there?
- Use one to replace a singular noun: I like the red hat. I like the red one. Use ones to replace plural nouns: I like the green bags. I like the green ones.

Choose the correct words.

- 1. A: Excuse me. How much are this / these shoes?
 - B: It's / They're \$279.
 - A: And how much is this / that bag over there?
 - B: It's / They're only \$129.
 - A: And are the two gray one / ones \$129, too?
 - B: No. That / Those are only \$119.
 - A: Oh! This / That store is really expensive.
- 2. A: Can I help you?
 - B: Yes, please. I really like these / those jeans over there. How much is it / are they?
 - A: Which one / ones? Do you mean this / these?
 - B: No, the black one / ones.
 - A: Let me look. Oh, it's / they're \$35.99.
 - B: That's not bad. And how much is this / that sweater here?
 - A: It's / They're only \$9.99.

2 Preferences; comparisons with adjectives page 20

■ For adjectives with one syllable or adjectives of two syllables ending in -y, add -er to form the comparative:

cheap \rightarrow cheaper; nice \rightarrow nicer; big \rightarrow bigger, pretty \rightarrow prettier.

■ For adjectives with two syllables not ending in -y or adjectives of three or more syllables, use more + adjective to form the comparative: stylish → more stylish, expensive → more expensive.

A Write the comparatives of these adjectives.

1.	attractive	more attractive	5. interesting	
2.	happy		6. reasonable	
3.	exciting		7. sad	
4.	friendly		8. warm	

- **B** Answer the questions. Use the first word in the parentheses in your answer. Then write another sentence with the second word.
 - 1. Which pants do you prefer, the cotton ones or the wool ones? (wool / attractive) I prefer the wool ones. They're more attractive than the cotton ones.
 - 2. Which ring do you like better, the gold one or the silver one? (silver / interesting)
 - 3. Which one do you prefer, the silk blouse or the cotton blouse? (silk / pretty)
 - 4. Which ones do you like more, the black shoes or the purple ones? (purple / cheap)

Simple present questions; short answers page 23

- Use do + base form for yes/no questions and short answers with *I/you/we/they*:
 Do I/you/we/they like rock? Yes, I/you/we/they do. No, I/you/we/they don't.
- Use does in yes/no questions and short answers with he/she/it: Does he/she like rock? Yes, he/she does. No, he/she doesn't.
- Use don't and doesn't + base form for negative statements: I don't like horror movies. He doesn't like action movies.
- Remember: Don't add -s to the base form: Does she like rock? (NOT: Does she likes rock?)
- Subject pronouns (I, you, he, she, it, we, they) usually come before a verb. Object pronouns (me, you, him, her, it, us, them) usually come after a verb: He likes her, but she doesn't like him.

A Complete the questions and short answers.

- **1. A:** <u>Do you play</u> (play) a musical instrument?
 - **B:** Yes, <u>| do</u>. I play the guitar.
- 2. A: _____ (like) Carrie Underwood?
- B: No, ______. John doesn't like country music.
- 3. A: ______ (like) talk shows?
- B: Yes, _____. Lisa is a big fan of them.
- 4. A: ______ (watch) the news on TV?
 - B: Yes, ______. Kevin and I watch the news every night.
- 5. A: ______ (like) hip-hop?
 - **B:** No, ______. But I love R&B.
- 6. A: ______ (listen to) jazz?

B: No, _____. But my parents listen to a lot of classical music.

- **B** Complete the sentences with object pronouns.
 - 1. We don't listen to hip-hop because we really don't like <u>it</u>.
 - 2. We love your voice. Please sing for _____
 - 3. These sunglasses are great. Do you like _____?
 - 4. Who is that man? Do you know _____?
 - 5. Beth looks great in green. It's a really good color for _____.

2 Would; verb + to + verb Page 26

Don't use a contraction in affirmative short answers with would: Would you like to go to the game? Yes, I would. (NOT: Yes, I'd.)

Unscramble the questions and answers to complete the conversation.

A:	tonight	to see	would you like	with me	a movie	
						?
B:	l would.	yes,	what	to see	would you like	?
A :	the new Mat	t Damon mo	ovie	to see	I'd like	_

B: OK. That's a great idea!

Present continuous page 32

- Use the present continuous to talk about actions that are happening now: What are you doing (these days)? I'm studying English.
- The present continuous is present of be + -ing. For verbs ending in e, drop the e and add -ing: have → having, live → living.
- For verbs ending in vowel + consonant, double the consonant and add –*ing*: sit → sitting.

Write questions with the words in parentheses and the present continuous. Then complete the responses with short answers or the verbs in the box.

live study take √ teach work

- 1. A: (what / your sister / do / these days) What's your sister doing these days?
 - B: <u>She's teaching</u> English.
 - A: Really? (she / live / abroad)
 - **B:** Yes, ______. She ______ in South Korea.
- 2. A: (how / you / spend / your summer)
 - B: I ______ part-time. I ______ two classes also.
 - A: (what / you / take) _____
 - B: My friend and I ______ photography and Japanese. We like our classes a lot.

2 Quantifiers page 34

- Use a lot of, all, few, nearly all before plural nouns: A lot of/All/Few/Nearly all families are small. Use no one before a verb: No one gets married before the age of 18.
- Nearly all means "almost all."

Read the sentences about the small town of Monroe. Rewrite the sentences using the quantifiers in the box. Use each quantifier only once.

a lot of all few nearly all ✓ no one

- 1. In Monroe, 0% of the people drive before the age of 16. In Monroe, no one drives before the age of 16.
- 2. Ninety-eight percent of students finish high school.
- **3.** One hundred percent of children start school by the age of six.
- 4. Eighty-nine percent of couples have more than one child.
- 5. Five percent of families have more than four children.

1 Adverbs of frequency page 37

- Adverbs of frequency (always, almost always, usually, often, sometimes, hardly ever, almost never, never) usually come before the main verb: She never plays tennis. I almost always eat breakfast. BUT Adverbs of frequency usually come after the verb be: I'm always late.
- Usually and sometimes can begin a sentence: Usually I walk to work. Sometimes I exercise in the morning.
- Some frequency expressions usually come at the end of a sentence: every day, once a week, twice a month, three times a year: Do you exercise every day? I exercise three times a week.

Put the words in order to make questions. Then complete the answers with the words in parentheses.

1.	you what weekends usually do do on	
	Q: <u>What do you usually do on weekends?</u>	
	A:	(often / play sports)
2.	ever you go jogging do with a friend	
	Q:	
	A: No,	(always / alone)
3.	you play do basketball how often	
	Q:	
	A:	(four times a week)
4.	do you what in the evening usually do	
	Q:	
	A: My family and I	(almost always / go online)
5.	go how often you do to the gym	
	Q:	
	A:	(never)

2 Questions with *how*; short answers **page 40**

Don't confuse good and well. Use the adjective good with be and the adverb well with other verbs: How good are you at soccer? BUT How well do you play soccer?

Complete the questions with *How* and a word from the box. Then match the questions and the answers.

good long often well

1	_ do you lift weights?	a. Not very well, but I love it.
2.	_ do you play basketball?	b. About six hours a week.
3	_ are you at volleyball?	c. Not very often. I prefer martial arts.
4	_ do you spend at the gym?	d. Pretty good, but I hate it.



1 Simple past page 45

- Use *did* with the base form not the past form of the main verb in questions: How **did** you **spend** the weekend? (NOT: How did you spent . . .?)
- Use didn't with the base form in negative statements: We didn't go shopping. (NOT: We didn't went shopping.)

Complete the conversation.

- A: ______ you _____ have _____ (have) a good weekend?
- B: Yes, I ______. I ______ (have) a great time. My sister and I ______ (go)
- shopping on Saturday. We ______ (spend) all day at the mall.
- A: ______ you _____ (buy) anything special?
- B: I _____ (buy) a new laptop. And I _____ (get) some new clothes, too.
- A: Lucky you! What clothes _____ you ____ (buy)?
- B: Well, I ______ (need) some new boots. I ______ (get) some great ones at Great Times Department Store. What about you? What ______ you ______ (do) on Saturday?
- A: I ______ (not, do) anything special. I ______ (stay) home and

______ (work) around the house. Oh, but I ______ (see) a really good movie on TV. And then I ______ (make) dinner with my mother. I actually ______ (enjoy) the day.

2 Past of be page 47

Present		Past
am/is	\rightarrow	was
are	\rightarrow	were

Rewrite the sentences. Find another way to write each sentence using *was*, *wasn't*, *were*, or *weren't* and the words in parentheses.

- 1. Bruno didn't come to class yesterday. (in class) Bruno wasn't in class yesterday.
- 2. He worked all day. (at work)
- 3. Bruno and his co-workers worked on Saturday, too. (at work)
- 4. They didn't go to work on Sunday. (at work)
- 5. Did Bruno stay home on Sunday? (at home)
- 6. Where did Bruno go on Sunday? (on Sunday)
- 7. He and his brother went to a baseball game. (at a baseball game)
- 8. They stayed at the park until 7:00. (at the park)

There is, there are; one, any, some page 51

- Don't use a contraction in a short answer with Yes: Is there a hotel near here? Yes, there is. (NOT: Yes, there's.)
- Use some in affirmative statements and any in negative statements: There are some grocery stores in my neighborhood, but there aren't any restaurants. Use any in most questions: Are there any nice stores around here?

Complete the conversations. Choose the correct words.

- 1. A: Is / Are there any supermarkets in this neighborhood?
 - B: No, there isn't / aren't, but there are one / some on Main Street.
 - A: And is / are there a post office near here?
 - B: Yes, there's / there is. It's across from the bank.
- 2. A: Is / Are there a gas station around here?
 - B: Yes, there's / there are one behind the shopping center.
 - A: Great! And are there a / any coffee shops nearby?
 - B: Yes, there's a good one / some in the shopping center.
- **2** Quantifiers; how many and how much page 54
 - Use a lot with both count and noncount nouns: Are there many traffic lights on First Avenue? Yes, there are a lot. Is there much traffic? Yes, there's a lot.
 - Use any not none in negative statements: How much traffic is there on your street? There isn't any. = There's none. (Not: There isn't none.)
 - Use How many with count nouns: How many books do you have?
 - Use How much with noncount nouns: How much traffic is there?

A Complete the conversations. Choose the correct words.

- 1. A: Is there many / much traffic in your city?
 - B: Well, there's a few / a little.
- 2. A: Are there many / much Wi-Fi hotspots around here?
 - B: No, there aren't many / none.
- 3. A: How many / How much restaurants are there in your neighborhood?
 B: There is / are a lot.
- 4. A: How many / How much noise is / are there in your city?
 B: There's much / none. It's very quiet.
- **B** Write questions with the words in parentheses. Use *much* or *many*.
 - **1.** A: <u>Is there much pollution in your neighborhood?</u> (pollution)

 B: No, there isn't. My neighborhood is very clean.

 2. A: (parks)
 - **B:** Yes, there are. They're great for families.
 - **3.** A: ______ (crime)
 - **B:** There's none. It's a very safe part of the city.
 - 4. A: ______ (laundromats)
 - **B:** There aren't any. A lot of people have their own washing machines.

1 Describing people page 59

- Use have or is to describe eye and hair color: I have brown hair. = My hair is brown. He has blue eyes. = His eyes are blue.
- Don't confuse How and What in questions: How tall are you? (NOT: What tall are you?)
 What color is your hair? (NOT: How color is your hair?)

Unscramble the questions. Then write answers using the phrases in the box.

~	blond tall and good-looking	-	contact lenses 26 – two years older than me	
A :	brother like look What does your broth		r does	
B :	He's tall and good-look	king.		
A :	tall is how he			
B:				
	he does glasses			
B:				
	what hair color			
B:				
A :	he does blue h	,		
B:				
	old he how is			
B:				
	odifiers with participles			
•			participles: Sylvia is the woman st an is standing near the window .)	tanding

Rewrite the conversations. Use the words in parentheses and one or ones.

1. A: Who's Carla?	A: Which one is Carla?	(which)
B: She's the woman in the red dress.	В:	(wearing)
2. A: Who are your neighbors?	A:	(which)
B: They're the people with the baby.	В:	(walking)
3. A: Who's Jeff?	A:	(which)
B: He's the man wearing glasses.	В:	(with)

2

Present perfect; already, yet page 65

Use the present perfect for actions that happened some time in the past.

Use yet in questions and negative statements: Have you checked your email yet? No, I haven't turned on my computer yet. Use *already* in affirmative statements: I've **already** checked my email.

A Complete the conversations with the present perfect of the verbs in parentheses and short answers.

- **1. A:** <u>Has</u> Leslie <u>called</u> (call) you lately?
- B: No, she ______ (not call) me, but I ______ (get) some emails from her.
- 2. A: ______ you and Jan ______ (have) lunch yet?
 - B: No, we ______. We're thinking of going to Tony's. _____ you _____ (try) it yet? Come with us.

A: Thanks. I ______ (not eat) there yet, but I ______ (hear) it's pretty good.

B Look at things Matt said. Put the adverb in the correct place in the second sentence.

yet

- 1. I'm very hungry. I haven't eaten, (yet)
- 2. I don't need any groceries. I've gone shopping. (already)
- 3. What have you done? Have you been to the zoo? (yet)
- 4. I called my parents before dinner. I've talked to them. (already)

2 Present perfect vs. simple past page 66

Don't mention a specific time with the present perfect: I've been to a jazz club. Use the simple past to say when a past action happened: I went to a jazz club last night.

Complete the conversation using the present perfect or the simple past of the verbs in parentheses and short answers.

- 1. A: _____Did___ you _____*see*___ (see) the game last night? I really ______ (enjoy) it.
 - B: Yes, I ______. It ______ (be) an amazing game. ______ you ever ______ (go) to a game?
 - A: No, I ______. I _____ never ______ (be) to the stadium. But I'd love to go!
 - **B:** Maybe we can go to a game next year.
- 2. A: ______ you ever ______ (be) to Franco's Restaurant?
 - B: Yes, I _____. My friend and I _____ (eat) there last weekend. How about you?
 - A: No, I ______. But I ______ (hear) it's very good.
 - **B:** Oh, yes it's excellent!

3 For and since page 67

- Use for + a period of time to describe how long a present condition has been true: We've been in New York for two months. (= We arrived two months ago.)
- Use since + a point in time to describe when a present condition started: We've been here since August. (= We've been here from August to now.)

Choose the correct word.

- 1. I bought my car almost 10 years ago. I've had it for / since almost 10 years.
- 2. The Carters moved to Seattle six months ago. They've lived there for / since six months.
- 3. I've wanted to see that movie for / since a long time. It's been in theaters for / since March.

1 Adverbs before adjectives <a>page 73

Use a/an with (adverb) + adjective + singular noun: It's a very modern city. It's an expensive city. Don't use a/an with (adverb) + adjective: It's really interesting. (NOT: It's a really interesting.)

Read the sentences. Add a or an where it's necessary to complete the sentences.

an

- 1. Brasília is extremely modern city.
- 2. Seoul is very interesting place.
- 3. Santiago is pretty exciting city to visit.
- 4. Montreal is beautiful city, and it's fairly old.
- 5. London has really busy airport.

2 Conjunctions Page 73

- Use and for additional information: The food is delicious, **and** it's not expensive.
- Use but, though, and however for contrasting information: The food is delicious, but it's very expensive./The food is delicious. It's expensive, though/however.

Choose the correct word.

- 1. Spring in my city is pretty nice, and / but it gets extremely hot in summer.
- 2. There are some great museums. They're always crowded, and / however.
- 3. There are a lot of interesting stores, and / but many of them aren't expensive.
- 4. There are many amazing restaurants, and / but some are closed in August.
- 5. My city is a great place to visit. Don't come in summer, but / though!

3 Modal verbs can and should page 75

- Use can to talk about things that are possible: Where can I get some nice souvenirs? Use should to suggest things that are good to do: You should try the local restaurants.
- Use the base form with can and should not the infinitive: Where can I get some nice souvenirs? (NOT: Where can I to get ...?.) You should try the local restaurants. (NOT: You should to try ...)

Complete the conversation with can, can't, should, or shouldn't.

- A: I _____ decide where to go on vacation. _____ I go to Costa Rica or Hawaii?
- **B:** You ______ definitely visit Costa Rica.
- A: Really? What can I see there?
- **B:** Well, San Jose is an exciting city. You _____ miss the Museo del Oro. That's the gold museum, and you ______ see beautiful animals made of gold.
- A: OK. What else _____ I do there?
- **B:** Well, you ______ visit the museum on Mondays. It's closed then. But you ______ definitely visit the rain forest. It's amazing!

1 Adjective + infinitive; noun + infinitive page 79

In negative statements, not comes before the infinitive: With a cold, it's important not to exercise too hard. (NOT: With a cold, it's important to don't exercise too hard.)

Rewrite the sentences using the words in parentheses. Add not when necessary.

- 1. For a bad headache, you should relax and close your eyes. (a good idea) It's a good idea to relax and close your eyes when you have a headache.
- 2. You should put some cold tea on that sunburn. (sometimes helpful)
- 3. For a backache, you should take some pain medicine. (important)
- 4. For a cough, you shouldn't drink milk. (important)
- 5. For a cold, you should take a hot bath. (sometimes helpful)
- 6. When you feel stressed, you shouldn't drink a lot of coffee. (a good idea)

2 Modal verbs can, could, and may for requests; suggestions page 81

■ In requests, *can*, *could*, and *may* have the same meaning. *May* is a little more formal than *can* and *could*.

Number the lines of the conversation. Then write the conversation below.

- _____ Hi. Yes, please. What do you suggest for itchy skin?
- _____ Here you are. Can I help you with anything else?
- _____ Sure I can. You should see a dentist!
- _____1___ Hello. May I help you?
- _____ You should try this lotion.
- _____ Yes. Can you suggest something for a toothache?
- _____ OK. And could I have a bottle of pain medicine?

A: Hello. May I help you?

B:	
A :	
B:	
A :	
B:	
A :	

1 So, too, neither, either <a>Page 87

- Use so or too after an affirmative statement: I'm crazy about sushi. So am I./I am, too.
- Use neither or not either after a negative statement: I don't like fast food. Neither do I./I don't either.
- With so and neither, the verb comes before the subject: So am I. (NOT: So I am.) Neither do I. (NOT: Neither I do.)
- A Choose the correct response to show that B agrees with A.
 - 1. A: I'm in the mood for something salty.
 - B: (am, too)/ I do, too.
 - 2. A: I can't stand fast food.
 - B: Neither do I. / I can't either.
 - **3. A:** I really like Korean food.
 - B: So do I. / I am, too.
 - **4.** A: I don't eat French food very often.
 - B: I do, too. / I don't either.
 - 5. A: I'm not crazy about chocolate.
 - B: I am, too. / Neither am I.
- **B** Write responses to show agreement with these statements.
 - **1. A:** I'm not a very good cook.
 - B: ______
 2. A: I love french fries.
 B:
 - **3.** A: I can't eat very spicy food.
 - B:
 - **4. A:** I never eat bland food.
 - B:
 - 5. A: I can make delicious desserts.
 - **B:** _

2 Modal verbs would and will for requests page 89

Don't confuse like and would like. Would like means "want."

■ You can also use I'll have . . . when ordering in a restaurant to mean I will have . . .

Complete the conversation with would, I'd, or I'll.

- A: <u>Would</u> you like to order now?
- B: Yes, please. _____ have the shrimp curry.
- A: ______ you like noodles or rice with that?
- B: Hmm, _____ have rice.
- A: And _____ you like a salad, too?
- B: No, thanks.
- A: ______ you like anything else?
- B: Yes, _____ like a cup of green tea.

1 Comparisons with adjectives page 93

	Use the comparative form (adjective + -er or more + adjective) to compare two people, places, or things: Which river is longer , the Nile or the Amazon? The Nile is longer than the Amazon. Use the superlative form (<i>the</i> + adjective + -est or <i>the</i> <i>most</i> + adjective) to compare three or more people, places, or things: Which river is the longest : the Nile, the Amazon, or the Mississippi? The Nile is the longest river in the world. You can use a comparative or superlative without repeating the noun: Which country is larger , Canada or China? Canada is larger . What's the highest waterfall in the world? Angel Falls is the highest .	
W	rite questions with the words. Then look at the underlined words, and write the an	swers.
1.	Which desert / dry / the Sahara or <u>the Atacama</u> ?	
	Q: Which desert is drier, the Sahara or the Atacama?	
	A: The Atacama is drier than the Sahara.	
2.	Which island / large / <u>Greenland</u> , New Guinea, or Honshu?	
	Q:	
	A:	
3.	Which island / small / New Guinea or <u>Honshu</u> ?	
	Q:	
	A:	
4.	Which U.S. city / large / Los Angeles, Chicago, or <u>New York</u> ?	
	Q:	
	A:	
5.	Which ocean / deep / the Atlantic or <u>the Pacific</u> ?	
	Q:	
	A:	

Use high to describe mountains and waterfalls: How high is Mount Fuji? Angel Falls is 979 meters high. Use tall to describe buildings: How tall is the Empire State Building? (NOT: How high is the Empire State Building?)

Complete the questions with the phrases in the box. There is one extra phrase.

How bi	g How cold	✓ How deep H	ow high	How tall	
1. Q: _	How deep	is Lake Baikal?	A: lt'	's 1,642 me	ters (5,387 feet) at its deepest point.
2. Q:		_ is Alaska?		-) square kilometers (663,300 square miles).
3. Q: _		is Denali?	A: lt'	's 6,190 me	ters (20,310 feet) high.
4. Q: _		is the Tokyo Skytre	e? A: lt	is 634 met	ers (2,080 feet) tall.

1 Future with present continuous and *be going to* page 101

- Use the present continuous to talk about something that is happening now: What are you doing? I'm studying. You can also use the present continuous with time expressions to talk about the future: What are you doing tomorrow? I'm working.
- Use *be going to* to talk about the future: I'**m going to** see an old school friend tomorrow.
- A Read the sentences. Are they present or future? Write P or F.
 - 1. Why are you wearing shorts? It's cold. P
 - 2. What are you wearing to the party on Friday? ____
 - 3. What are you doing this weekend? _____
 - 4. What are you doing? Can you please see who's at the door? _____
 - 5. Are you going to see a movie tonight? _____
- **B** Complete the conversations. Use be going to.
 - 1. A: What <u>are</u> you and Tony going to <u>do</u> (do) tonight?
 - B: We _____ (try) the new Chinese restaurant. Do you want to come?
 - A: I'd love to. What time _____ you _____ (go)?
 - **B:** We _____ (meet) at Tony's house at 7:00. And don't forget an umbrella. The weather forecast says it ______ (rain) tonight.
 - 2. A: Where ______ you _____ (go) on vacation this year?
 - B: I ______ (visit) my cousins in Paris. It ______ (be) great!
 - A: Well, I ______ (not go) anywhere this year. I ______ (stay) home.
 - B: That's not so bad. Just think about all the money you ______ (save)!

2 Messages with tell and ask page 103

- In messages with a request, use the infinitive of the verb: Please ask her to meet me at noon. (NOT: Please ask her meet me at noon.)
- In messages with negative infinitives, not goes before to in the infinitive: Could you ask him not to be late? (NOT: Could you ask him to don't be late?)

Read the messages. Ask someone to pass them on. Use the words in parentheses.

- 1. Message: Patrick We don't have class tomorrow. (please) Please tell Patrick that we don't have class tomorrow.
- 2. Message: Ana Wait for me after class. (would)
- 3. Message: Alex The concert on Saturday has been canceled. (would)
- 4. Message: Sarah Don't forget to return the book to the library. (could)

1 Describing changes page 107

Vou can use several tenses to describe change – present tense, past tense, and present perfect.

A Complete the sentences with the information in the box. Use the present perfect of the verbs given.

change her hairstyle join a gym start looking for a new job buy a house

- **1.** Chris and Brittany . Their apartment was too small.
- 2. Josh . The one he has now is too stressful.
- 3. Shawna . Everyone says it's more stylish.
- . He feels healthier now. **4.** Max

B Rewrite the sentences using the present tense and the words in parentheses.

1. Holly doesn't wear jeans anymore. <u>She wears dresses</u> .	(dresses)
2. They don't live in the city anymore.	(in the suburbs)
3. Jackie isn't so shy anymore.	(more outgoing)
4. I don't eat greasy food anymore.	(healthier food)

2 Verb + infinitive page 109

Use the infinitive after a verb to describe future plans or things you want to happen: I want to learn Spanish.

Complete the conversation with the verbs in parentheses in the correct form.

- A: Hey, Zach. What <u>are you going to do</u> (go / do) after graduation?
- _____ (plan / stay) here in the city for a few months. B: Well, I
- A: Really? I (want / go) home. I'm ready for my mom's cooking.
- B: I understand that, but my boss says I can keep my job for the summer. So I ______ (want / work) a lot of hours because I ______ (hope / make) enough money for a new car.
- A: But you don't need a car in the city.
- _____ (not plan / be) here for very long. In the **B:** |
 - fall, I ______ (go / drive) across the country. I really
 - (want / live) in California.
- A: California? Where in California (like / live)?
- B: In Hollywood, of course. I ______ (go / be) a movie star!

Grammar plus answer key

Unit 1

Statements with *be*; possessive adjectives

- This is Dulce Castelo. She's a new student from Santo Domingo.
- 2. My name **is** Sergio. **I'm** from Brazil.
- My brother and I are students here. Our names are Nate and Chad.
- 4. He's Kento. He's 19 years old.
- 5. They're in my English class. It's a big class.
- 2 Wh-questions with be
 - 2. e 3. a 4. b 5. c 6. d

3 Yes/No questions and short answers with be

- 1. A: Are they in your class?
- B: No, they're not / they aren't. They're in English 2.
- 2. A: Hi! Are you in this class?
 - B: Yes, I am. I'm a new student here.
- 3. A: **Are you** from the United States?
- B: No, we're not / we aren't. We're from Calgary, Canada.
- 4. A: Hi, Monica. Are you free?
- B: No, I'm not. I'm on my way to class.
- 5. A: That's the new student. **Is he** from Paraguay?
- B: No, he's not / he isn't. He's from Uruguay.
- 6. A: Is she from Indonesia?
 - B: Yes, **she is**. She's from Jakarta.

Unit 2

1 Simple present Wh-questions and statements

- 1. A: I have good news! Mona has a new job.
 - B: How **does** she **like** it?
 - A: She **loves** it. The hours are great.
 - B: What time does she start?A: She starts at ten and finishes at four.
- 2. A: What **do** you **do**?
 - B: I'm a teacher.
 - A: What **do** you **teach**?
 - B: I **teach** Spanish and English.
 - A: Really? My sister teaches English, too.
- 2 Time expressions
 - B: I love it, but the hours are difficult. I start work at 6:30 A.M., and I work until 3:30.
 - A: That's interesting! I work the same hours, but I work **at** night. I start **at** 6:30 **in** the evening and finish **at** 3:30 **in** the morning.
 - B: Wow! What time do you get up?
 - A: Well, I get home **at** 4:30 and go to bed **at** 5:30. And I sleep **until** 2:00. But I only work **on** weekends, so it's OK. What about you?
 - B: Oh, I work **on** Monday, Wednesday, and Friday. And I get up **early** around 5:00 A.M.

Unit 3

- Demonstratives; one, ones
 - 1. A: Excuse me. How much are **these** shoes?
 - B: They're \$279.
 - A: And how much is **that** bag over there?
 - B: It's only \$129.
 - A: And are the two gray **ones** \$129, too?
 - B: No. **Those** are only \$119.
 - A: Oh! **This** store is really expensive.
 - 2. A: Can I help you?
 - B: Yes, please. I really like **those** jeans over there. How much **are they**?
 - A: Which **ones**? Do you mean **these**?
 - B: No, the black **ones**.
 - A: Let me look. Oh, they're \$35.99.B: That's not bad. And how much is this sweater here?
 - A: It's only \$9.99.

T-148 Grammar plus answer key

2 Preferences; comparisons with adjectives

- A 2. happier
- 3. more exciting
- 4. friendlier
- 5. more interesting
- 6. more reasonable
- 7. sadder
- 8. warmer B
- 2. I like the silver one (better). It's more interesting.
- 3. I prefer the silk one. It's prettier.
- 4. I like the purple ones (more). They're cheaper.

Unit 4

- 1 Simple present questions; short answers
 - 2. A: Does John like Carrie Underwood?
 - B: No, he doesn't. John doesn't like country music.
 A: Does Lisa like talk shows?
 - B: Yes, **she does**. Lisa is a big fan of them.
 - A: Do you / you and Kevin watch the news on TV?
 B: Yes, we do. Kevin and I watch the news every night.
 - 5. A: **Do you like** hip-hop?
 - B: No, I don't. But I love R&B.6. A: Do your parents listen to jazz?
 - B: No, they don't. But my parents listen to a lot of classical music.
- B
 - 2. us 3. them 4. him 5. her

2 Would; verb + to + verb

- A: Would you like to see a movie with me tonight?
- B: Yes, I would. What would you like to see?
- A: I'd like to see the new Matt Damon movie.

Unit 5

1

- Present continuous
- 1. A: Really? Is she living abroad?
 - B: Yes, **she is**. She's living / is living in South Korea.
- 2. A: How are you spending your summer?
 - B: I'm working part-time. I'm taking two classes also.A: What are you taking?
 - B: My friend and I **are studying** photography and Japanese. We like our classes a lot.

2 Quantifiers

- 2. Nearly all students finish high school.
- 3. All children start school by the age of six.
- 4. A lot of couples have more than one child.
- 5. Few families have more than four children.

Unit 6

3.

4.

- 1 Adverbs of frequency
 - 1. A: I often play sports.
 - 2. Q: Do you ever go jogging with a friend? A: No, I always jog / go jogging alone.
 - 3. Q: How often do you play basketball?

A: | never go (to the gym).

1. How often do you lift weights? c

2. How well do you play basketball? a

How good are you at volleyball? d

How long do you spend at the gym? b

2 Questions with how; short answers

- A: | play (basketball) four times a week.4. Q: What do you usually do in the evening?
- A: My family and I almost always go online.5. Q: How often do you go to the gym?

Unit 7

- Simple past
 - B: Yes, I did. I had a great time. My sister and I went shopping on Saturday. We **spent** all day at the mall.
 - A: Did you buy anything special?
 - B: I **bought** a new laptop. And I got some new clothes, too.
 - A: Lucky you! What clothes did you buy?
 - B: Well, I needed some new boots. I got some great ones at Great Times Department Store. What about you? What did you **do** on Saturday?
 - A: I didn't do anything special. I stayed home and worked around the house. Oh, but I saw a really good movie on TV. And then I made dinner with my mother. I actually enjoyed the day.

2 Past of be

- 2. He was at work all day.
- 3. Bruno and his co-workers were at work on Saturday, too.
- 4. They weren't at work on Sunday.
- 5. Was Bruno at home on Sunday?
- 6. Where was Bruno on Sunday?
- 7. He and his brother were at a baseball game.
- 8. They were at the park until 7:00.

Unit 8

1 There is, there are; one, any, some

- 1. A: Are there any supermarkets in this neighborhood? B: No, there aren't, but there are some on Main Street.
 - And is there a post office near here? A:
 - B: Yes, there is. It's across from the bank.
- 2. A: Is there a gas station around here?
 - B: Yes, **there's** one behind the shopping center.
 - A: Great! And are there **any** coffee shops nearby?
 - B: Yes, there's a good **one** in the shopping center.

2 Quantifiers; how many and how much

- 1. A: Is there **much** traffic in your city?
 - B: Well, there's a little.
- A: Are there **many** Wi-Fi hotspots around here? 2.
- B: No, there aren't **many**.
- 3. A: How many restaurants are there in your neighborhood?
- B: There are a lot.
- A: How much noise is there in your city? 4.
- B: There's none. It's very quiet
- B
- A: Are there many parks (in your neighborhood)? 2 3. A: Is there much crime (in your neighborhood)?
- 4. A: Are there many laundromats (in your neighborhood)?

Unit 9

1 Describing people

- A: How tall is he?
- B: He's 6 foot 2.
- A: Does he wear glasses?
- B: No, he doesn't. He wears contact lenses.
- A: What color is his hair?
- B: He has blond hair.
- A: Does he have blue eyes?
- B: No, he has brown eyes.
- A: How old is he?
- B: He's 26 two years older than me.

Modifiers with participles and prepositions

- 1. B: She's the one wearing a red dress.
- 2. A: Which ones are your neighbors?
- B: They're the ones walking with the baby.
- 3. A: Which one is Jeff?
 - B: He's the one with glasses.

Unit 10

1 Present perfect; already, yet

- B: No, she hasn't called me, but I've gotten some emails 1. from her.
- 2. A: Have you and Jan had lunch yet?

- B: No, we **haven't**. We're thinking of going to Tony's. Have you tried it yet? Come with us.
- Thanks. I haven't eaten there yet, but I've heard it's Δ٠ pretty good.
- В
- I've already gone shopping. 2
- 3. Have you been to the zoo yet?
- 4. I've **already** talked to them./I've talked to them **already**.

2 Present perfect vs. simple past

- 1. A: Did you see the game last night? I really **enjoyed** it. B: Yes, I did. It was an amazing game. Have you ever gone to a game?
 - No, I haven't. I've never been to the stadium. But I'd A: love to go!
 - B: Maybe we can go to a game next year.
- 2. A: Have you ever been to Franco's Restaurant? B: Yes, I have. My friend and I ate there last weekend.
 - How about you?
 - A: No, I haven't. But I've heard it's very good.
- B: Oh, yes it's excellent!

3 For and since

- 1. I've had it **for** almost 10 years.
- 2. They've lived there for six months.
- 3. I've wanted to see that movie for a long time. It's been in theaters since March.

Unit 11

Adverbs before adjectives

- Seoul is a very interesting place.
- 3. Santiago is a pretty exciting city to visit.
- Montreal is a beautiful city, and it's fairly old. 4
- 5 London has **a** really busy airport.

2 Conjunctions

- 1. Spring in my city is pretty nice, but it gets extremely hot in summer.
- There are some great museums. They're always crowded, 2. however.
- There are a lot of interesting stores, and many of them aren't 3 expensive
- 4. There are many amazing restaurants, but some are closed in August.
- 5. My city is a great place to visit. Don't come in summer, though!

3 Modal verbs can and should

- A: I can't decide where to go on vacation. Should I go to Costa Rica or Hawaii?
- You **should** definitely visit Costa Rica. B:
- Really? What can I see there? A:
- Well, San Jose is an exciting city. You **shouldn't** miss the B: Museo del Oro. That's the gold museum, and you can see beautiful animals made of gold.
- OK. What else can / should I do there? A:
- Well, you can't visit the museum on Mondays. It's closed R٠ then. But you **should** definitely visit the rain forest. It's amazing!

2. For a sunburn, it's sometimes helpful to put some cold tea

3. For a backache, it's important to take some pain medicine.

Modal verbs can, could, and may for requests; suggestions

When you feel stressed, it's a good idea not to drink a lot of

Grammar plus answer key T-149

For a cold, it's sometimes helpful to take a hot bath.

For a cough, it's important not to drink milk.

Yes, please. What do you suggest for itchy skin?

OK. And could I have a bottle of pain medicine?

5. Here you are. Can I help you with anything else? Yes. Can you suggest something for a toothache?

Sure I can. You should see a dentist!

Unit 12

4.

5

6.

2.

3.

4

6.

7.

2

on it.

coffee.

1 Adjective + infinitive; noun + infinitive Possible answers:

You should try this lotion.

Unit 13

1 So, too, neither, either

- B: I can't either. 2 So do I. 3. B:
- 4.
- B: I don't either. B: Neither am I. 5.
- В
- 1. B: I'm not either./Neither am I.
- 2. B: I do, too./So do l.
- 3 B: I can't either./Neither can I.
- 4. B: I don't either./Neither do I.
- 5. B: I can, too./So can I.

2 Modal verbs would and will for requests

- B: I'll
- A: Would
- B: I'll
- A: would
- A: Would
- B: l'd

Unit 14

1 Comparisons with adjectives

- 2. Q: Which island is the largest: Greenland, New Guinea, or Honshu?
 - A: Greenland is the largest.
- 3. Q: Which island is smaller, New Guinea or Honshu?
- A: Honshu is smaller than New Guinea. 4. Q: Which U.S. city is the largest: Los Angeles, Chicago, or
 - New York? A: New York is the largest.
- 5. Q: Which ocean is deeper, the Atlantic or the Pacific? A: The Pacific is deeper than the Atlantic.

Questions with how

- 2. How big
- 3. How high
- 4. How tall

Unit 15

1 Future with present continuous and be going to

- Α
- 2. F
- 3. F Ρ 4.
- 5. F
- R 1.
 - B: We're going to try the new Chinese restaurant. Do you want to come?
 - I'd love to. What time are you going to go? A:
 - B: We're going to meet at Tony's house at 7:00. And don't forget an umbrella. The weather forecast says it's going to rain tonight.
- Where are you going to go on vacation this year? 2. A: B: I'm going to visit my cousins in Paris. It's going to be
 - great! A: Well, I'm not going to go anywhere this year. I'm going to stay home.
 - B: That's not so bad. Just think about all the money you're going to save!

Messages with tell and ask 2

- 2. Would you ask Ana to wait for me after class?
- 3. Would you tell Alex (that) the concert on Saturday has been canceled?
- 4. Could you tell Sarah not to forget to return the book to the library?

Unit 16

1 Describing changes

- Α
- Chris and Brittany have bought a house. 1.
- Josh has started looking for a new job. 2.
- Shawn has changed her hairstyle. 3. 4. Max has joined a gym.
- В
- 2.
- They live in the suburbs. 3. Jackie/She is more outgoing.
- 4 I eat healthier food now.

2 Verb + infinitive

- B: Well, I **plan to stay** here in the city for a few months.
- A: Really? I want to go home. I'm ready for my mom's cooking.
- B: I understand that, but my boss says I can keep my job for the summer. So I want to work a lot of hours because I hope to make enough money for a new car.
- A: But you don't need a car in the city.
- B: I don't plan to be here for very long. In the fall, I'm going to drive across the country. I really want to live in California.
- A: California? Where in California would you like to live?
- B: In Hollywood, of course. I'm going to be a movie star!

Appendix

Countries, nationalities, and languages

This is a partial list of countries, nationalities, and languages, many of which are presented in this book.

Countries	Nationalities	Countries	Nationalities	Countries	Nationalities
Argentina	Argentine	Germany	German	the Philippines	Filipino
Australia	Australian	Greece	Greek	Poland	Polish
Austria	Austrian	Hungary	Hungarian	Russia	Russian
Bolivia	Bolivian	India	Indian	Saudi Arabia	Saudi Arabian
Brazil	Brazilian	Indonesia	Indonesian	Singapore	Singaporean
Canada	Canadian	Ireland	Irish	South Korea	Korean
Chile	Chilean	Italy	Italian	Spain	Spanish
	Chinese	Japan	Japanese	Switzerland	Swiss
Colombia	Colombian	Lebanon	Lebanese	Thailand	Thai
Costa Rica	Costa Rican	Malaysia	Malaysian	Turkey	Turkish
Ecuador	Ecuadorian	Mexico	Mexican	the United Kingdom (the U.K.)	
Egypt	Egyptian	Morocco	Moroccan	the United States (the U.S.)	American
England	English	New Zealand	New Zealander	Uruguay	Uruguayan
France	French	Peru	Peruvian	Vietnam	Vietnamese

Irregular verbs

Comparative and superlative adjectives

Adjectives with -er and -est				Adjectives with more and most				
big	deep	heavy	nice	small	attractive	dangerous	expensive	outgoing
busy	dirty	high	old	tall	beautiful	delicious	famous	popular
cheap	dry	hot	pretty	thin	boring	difficult	important	relaxing
clean	easy	large	quiet	ugly	crowded	exciting	interesting	stressful
cold	fast	light	safe	warm	Irregular adjectives			
cool	friendly	long	short	wet	good → better → the best			
dark	funny	new	slow	young	bad → worse → the worst			

its

our

VOCABULARY

Nouns

School subjects

biology business chemistry English geography history literature math physical education physics

Other

actor birthday brother city class classmate college family friend hobby moon name parents person planet semester sister space star student teacher vacation **Pronouns Subject pronouns** I you

he she it we

they **Titles**

Mr. Mrs.

Adjectives

Possessives my

> your his

her

their Other beautiful cool exciting famous favorite friendly good great interesting next nice old popular same trendy unique unusual Articles а an the

Verbs am are has is love spell

Adverbs

Responses no yes

Other

actually here (over) there not now pretty/really/very (+ adjective)

Prepositions at (2:00/City College) from (Seoul/South Korea) in (the morning/the same class)

Conjunctions and but or

EXPRESSIONS

Saying hello

Good morning. Hey. Hello. Hi. How are you?/How's it going? (I'm) fine, thanks. Great. Pretty good. OK. What's up?

Saying good-bye

Bye. Good-bye. Good night. Have a good day. See you later. See you tomorrow. Talk to you later.

Exchanging personal

information

What's your name? I'm ... /My name is ... What's your first/last name? It's ... When's your birthday? It's ... What's ... like? He's/She's/It's ... What are ... like? They're ... Where are you from? I'm/We're from ...

Introducing someone

This is . . . /These are . . . Nice to meet you.

Asking about

someone

Who's that? That's ... His/Her name is ... Who are they? They're ... Their names are ... and ... Where's your friend? He's/She's ...

Thanking someone

Thanks. Thank you.

Checking information

How do you spell . . . ? Sorry, what's your (first/ last) name again? It's . . . What do people call you? Everyone calls me . . . Please call me . . .

Making suggestions

Let's . . .

Apologizing (I'm) sorry.

Agreeing

OK. Sure. That's right.

VOCABULARY

Nouns

Jobs/Professions

accountant babysitter carpenter cashier chef cook dancer dentist doctor engineer fashion designer firefighter fitness instructor flight attendant front desk clerk graphic designer lawyer mechanic musician nurse office assistant office manager pilot police officer receptionist reporter restaurant host sales associate salesperson security guard server sinaer social media assistant social media manager sociologist software engineer taxi driver teacher tour guide tutor vendor web designer

Types of jobs

entertainment business food service office work travel industry

Workplaces

(computer) company hospital office restaurant school store university

Other

app clothes dessert dinner fabrics fashion design food job lunch meeting music posts schedule snack social media thing time work **Adjectives** borina different difficult exciting fantastic favorite full-time great incredible part-time Verbs answer behave cook

phone

piano

cook do exercise get (home/up/fit) go (to bed/to school/ to work) have (a job/lunch) know leave (work/for work) like sleep start stay up study take (care of) teach track wake up wear work (in a hospital/ in the afternoon) write

Adverbs

Response yeah

Other

a lot early exactly home late usually

Prepositions after (midnight) around/about (10:00/noon) at (6:00/night/midnight) at (a school) before (noon) in (a restaurant) in (the morning/the afternoon/the evening) like (= for example) on (weekdays/Fridays) until (midnight)

EXPRESSIONS

Talking about school/work

What do you do (exactly/there)? l'm a/an . . .
Where does he work? He works in/at/for . . .
How do you like your job/classes? I like it/them a lot. I love it/them.
Where do you go to school? I go to . . .
What's your favorite . . . ? My favorite . . . is . . .

Asking for more information

What time . . .? Which . . .? Why?

Talking about daily schedules

What time do you go to work? I start work at . . . When do you get home? I usually get home at . . .

Expressing interest

That's cool. Really?

Expressing surprise Wow!

Starting a sentence Well, . . . Oh, . . . So, . . .

VOCABULARY

Nouns Clothes and jewelry backpack baq belt boots bracelet dress earrings flip-flops jacket jeans ring shirt sneakers socks suit sunglasses sweater tie T-shirt watch Materials* cotton

gold leather plastic rubber silk silver wool

Other

armchair bid birthday cent(s) certificate (sales) clerk customer design dollar electric guitar flea market headphones item land mug notebook opinions pet rock phone present price printer skateboard stvle tablet (price) tag treadmill **Pronouns** one ones

Adjectives Colors

black blue brown gray green orange pink purple red white

yellow **Other**

attractive boring cheap confident crazy creative digital each expensive extraordinary friendly happy hopeful huge jealous light loving nice online

pretty reasonable sad stylish truthful **Verbs Modal** can **Other** ask buy compare cost

perfect powerful

help look (= seem) look (at/for) mean pay (for) prefer say try (it on)

Adverbs more (shop) online

*Names of materials can be used as nouns or adjectives.

EXPRESSIONS

Talking about prices

How much is this/that T-shirt? It's . . . That's not bad. How much are these/ those sneakers? They're . . . That's expensive.

Comparing

It's nicer/more stylish than the black one.

Getting someone's attention Excuse me.

Offering help Can I help you?

Identifying things Which one?

The blue one. Which ones? The gray ones.

Talking about preferences

Which one do you prefer? I prefer the . . . one. Which ones do you like better/more? I like the . . . ones better/more.

Making and declining an offer Would you like to ...?

Oh, no. That's OK.

Thanking someone

Thanks anyway. You're welcome.

Expressing doubt Hmm.

Pausing to think Let's see . . .

VOCABULARY

Nouns

Movies

action horror musical science fiction

TV programs

game show reality show soap opera talk show

Music*

classical country electronic funk hip-hop jazz Latin pop rap R&B (rhythm and blues) reggae rock salsa soul

Musical instruments

quitar piano violin

Entertainers

actor actress athlete band group musician performer rapper singer songwriter

Other

album award clothing designer concert contract date fan hurricane inauguration (musical) instrument

kind (of) (text) message platinum record ticket victim video game

Pronouns Object pronouns

me you him her it 115 them

Adjectives

free (= not have plans) million

Verbs Modal

would

Other

chill out come go (out/platinum) have to (+ verb) know meet need to (+ verb) play (an instrument) visit want to (+ verb) win

Adverbs

iust never tomorrow (not) very much

Prepositions

about for (dinner) from . . . to . . . with (me)

*Names of musical styles can be used as nouns or adjectives.

EXPRESSIONS

Talking about likes and dislikes

Do you like . . . ? Yes, I do. I like . . . a lot./I love . . . No, I don't. I don't like . . . very much. What kind of . . . do you like? Who's/What's your favorite . . . ?

Inviting someone

Would you like to . . . ? Do you want to . . . ? Let's . . .

Accepting an invitation

Yes. I would Thanks. I'd love to.

Refusing an invitation

I'd like to, but I have to . . . I'd like to, but I need to . . . I'd like to, but I want to . . .

Asking about events

When is it? Where is it? What time does it start/end?



VOCABULARY

Nouns Family/Relatives

aunt brother children cousin dad daughter father grandfather grandmother husband mom mother nephew niece sister sister-in-law son uncle wife

Other age

attention barbecue college couple effort email fact family tree foreign language housework only child (medical aid) organization people percent population (birthday) present women **Pronoun** no one

Adjectives Quantifiers

a lot of all few many most nearly all not many some

Other

dear (+ name) lonely married old only (child) related rural stay-at-home (dad)

Verbs enjoy

get (married)

raise (money) spend (time) tell travel vote wait Adverbs

Time expressions

always regularly right now these days this year

Other

alone together

Preposition of

Conjunction because

EXPRESSIONS

Asking about family

Do you have any brothers and sisters? I have . . . brother(s) and . . . sister(s). I'm an only child. How old is your brother?

Exchanging information about the present

Are you living at home? Yes, I am./No, I'm not. What is your brother doing? He's traveling in . . . What are you/your friends doing these days? I'm . . . /They're . . .

Expressing interest

What an interesting . . .

Expressing sincerity

I'm serious!

VOCABULARY

Nouns **Sports and fitness** activities baseball

basketball bike riding bowling football qolf ice hockey jogging martial arts Pilates running soccer swimming tennis volleyball walking weight training/lifting yoga

Other athlete couch potato country energy fitness fitness freak free time fundraiser gym gym rat junk food serving (= portion of food) sports nut talent teen (= teenager) tip treadmill vitamin **Pronoun** nothing

Adjectives

active average fit good at (something) healthy middle-aged real regular tired Verbs chat do (yoga/card tricks) eat exercise keep (fit) lift weights play (a sport) relax sing spend (time) work out

Adverbs Frequency

almost always almost never alwavs every . . . hardly ever never not very often/much often once a . . . sometimes three times a . . . twice a . . . usually

Other

sometime well

Prepositions in (my free time/great shape) like (that)

EXPRESSIONS

Talking about routines

How often do you . . . ? Every . . . Once/Twice/Three times a . . . Not very often. Do you ever . . . ? Yes, I often/sometimes . . . No, I never/hardly ever . . . How long do you spend . . . ? Thirty minutes a day./Two hours a week.

Talking about abilities

How well do you . . . ? Pretty well. About average. Not very well. How good are you at . . . ? Pretty good./OK. Not so good.

Asking for more information What else ...?

Expressing surprise/disbelief Seriously?

Agreeing

All right. No problem.

VOCABULARY

Nouns architect building cable car chore cloud desert engineer quide homework lake land art laundry (open) market monument mountain neighbor noise party satellite snorkeling spaghetti

surfing swimming test tour town trip vacation waves weather **Pronouns** anything something **Adjectives** amazing breathtaking broke ceramic

cloudy

cold

cool

excellent

free-time giant handmade incredible lucky manmade prehistoric special spectacular tiring whole windy Verbs call cook disappear drive forget

read

happen invite make (a phone call) stay (home) stop take (a day off/photos) worry

Adverbs

Time expressions

all day/weekend as usual last night/week/weekend the whole time today yesterday

Other

also anywhere downtown unfortunately

Prepositions

on (business/vacation) over (the weekend)

EXPRESSIONS

Asking about past activities

Did you go anywhere last weekend? Yes, I did. I . . . No, I didn't. How did you spend . . . ? How long were you . . . ? What did you do . . . ? What time did you . . . ? Where did you . . . ? Who did you . . . with?

Giving opinions about past experiences

How did you like . . . ?/How was . . . ? It was . . . What was the best thing about ...? Was the . . . OK?

VOCABULARY

Nouns Neighborhood/ **Recreational facilities**

airport apartment (building) ATM avenue bank bookstore boutique café (college) campus clothing store coffee shop concert hall department store district drugstore electronics store gas station grocery store hair salon

hospital hotel laundromat library (shopping) mall (outdoor) market movie theater museum newsstand park post office school shopping center stadium suburbs theater (public) transportation venue Wi-Fi hot spot zoo Other crime

fashion festival haircut (traffic) light nightlife parking pollution price traffic trash

Adjectives

convenient creative expensive hip indie (music/movies) industrial live (music) locally made narrow perfect safe

Verbs check out drive dry wash

Adverb

too (= also)

Prepositions across from/opposite around (the world) between in back of/behind in front of near/close to next to on on the corner of

Conjunction so

EXPRESSIONS

Asking for and giving locations

Is there a/an . . . near here? No, there isn't, but there's one . . . Are there any . . . around here? Yes, there are. There are some . . . No, there aren't, but there are some . . . No, there aren't any . . . around here.

Asking about quantities

Are there many . . . ? Yes, there are a lot. Yes, there are a few. No, there aren't many. No, there aren't any. No, there are none. Is there much . . . ? Yes, there's a lot. Yes, there's a little. No, there isn't much. No, there isn't any. No, there's none. How many . . . are there? There are . . .

Adding information

By the way, . . .



VOCABULARY

Nouns

appearance app/application astronaut beard belt (baseball) cap celebrity centimeter contact lenses couple eye(s) fashion foot airlfriend glasses hair height hipster inch (basketball) jersey length

logo looks meter mustache outfit picture print psychologist selfie streetwear window **Adjectives** baggy bald blond boho casual classic comfortable curly

dark

elderly flattering floral flowv good-looking handsome khaki leather long medium middle-aged pastel physical preppy pretty rude short skinny straight tall trendy young

Verbs control describe learn orbit sit wear

Adverbs

fairly (+ adjective) pretty (+ adjective) so (+ adjective)

Prepositions

behind in (a T-shirt/jeans/her thirties) next to on (the couch) to the left/right of with (brown hair)

EXPRESSIONS

Asking about appearance

What does she look like? She's tall. She has brown hair. How old is she? She's about 32. She's in her thirties. How tall is she? She's 1 meter 78. About 5 foot 10, I suppose. How long is her hair? It's pretty short. What color is his hair? It's dark/light brown. Does he wear glasses? Yes, he does. No, he wears contacts.

Identifying someone

Who's Diego? He's the man wearing a blue shirt/talking to Brooke.Which one is Paula? She's the one in jeans/near the window.Which ones are the Harrisons? They're the people/the ones on the couch.

VOCABULARY

Nouns

alligator bathtub blue cheese burglar alarm charity costume donation engine event hairstyle iced coffee ID (= identification) iazz club lines motorcycle octopus

shopping sleepwalk space center sports car sushi theme park (traffic) ticket truck truffle uniform wedding Adjectives asleep awake current important live (concert)

several valuable Verbs be engaged (to someone) bet clean cut hear invent kill lose raise ride sail show

taste try **Adverbs**

ago already extremely in the past (week) recently underground yet

Prepositions

for (six months/two years) since (6:45/last weekend/ elementary school)

EXPRESSIONS

Talking about past experiences

Have vou ever . . .? Have you . . . recently/this week? Yes, I have./No, I haven't. Have you/they . . . yet? Yes, I have. I've (already) . . . No, they haven't. They haven't . . . (yet). How many times have you . . . ? I've . . . once/a couple of times. How long have you lived here? I've lived here for/since . . . How long did you live there? I lived there for . . .

Expressing uncertainty I can't decide.

Apologizing l'm sorry (l'm late).

take it easy

Interchange Teacher's Edition 1 © Cambridge University Press 2017 Photocopiable

Language summary T-161



VOCABULARY

Nouns bargain beach bike path canoe capital church crafts district (city) guide harbor hometown island landmark mangrove nightclub plaza pyramid salsa (steps) scenery

subway tapas taxi tourist town visitor

Pronoun you (= anyone)

Adjectives best clear crowded dangerous delicious historic lively noisy polluted

reasonable safe spacious stressful ugly walled (city/area)

Verbs Modal

should

Other

miss move away plan to (+ verb) recommend rent tell (someone) about (something) use

Adverbs

all year anytime definitely easily extremely (+ adjective) fairly (+ adjective) pretty (+ adjective) really (+ adjective) somewhat (+ adjective) too (+ adjective) very (+ adjective)

Preposition in (town)

Conjunctions however though

EXPRESSIONS

Describing something

What's . . . like? It's . . . and . . . It's . . . , but (it's not) . . . It's . . . It's not (too) . . . , though. It's . . . It's not (too) . . . , however.

Asking for information

Can you tell me about . . .?

Talking about advisability

What can I do . . . ? You can . . . You can't . . . Asking for and giving suggestions

What should I . . . ? You should . . . You shouldn't . . .

VOCABULARY

Nouns Health problems

backache burn cold cough dry skin earache fever (the) flu headache (the) hiccups insect bite insomnia itchy eyes nosebleed sore muscles/throat stomachache sunburn toothache upset stomach

Containers

bag bottle box can jar pack stick tube

Pharmacy items

bandages breath mints cough drops cream deodorant eyedrops face cream heating pad lotion medication (pain) medicine pills shaving cream tissues toothpaste vitamin C

Other

advice anthropologist appointment

chamomile (tea) community dentist energy garlic (tea) gel idea liquid medicine cabinet muscle plant rain forest remedy research rest throat village **Adjectives** effective helpful hungry

terrible useful

Verbs Modal

could may

Other

boil chop up concentrate disappear get (some rest) put (= apply directly, as ointment) rest see (a doctor/dentist) suggest take (medicine/ something for . . .) treat work (= succeed)

Prepositions in (bed) under (cold water)

EXPRESSIONS

Talking about health problems

Are you all right? Not really. That's too bad.

Offering and accepting assistance

Can/May I help you? Yes, please. Can/Could/May I have . . . ?

Asking for and giving advice

What should you do . . . ? It's important/helpful/a good idea to . . . What do you suggest/have for . . . ? Try/I suggest/You should/You could . . .

Expressing dislike Yuck!

Agreeing

itchy

sick

sore

powerful

stressed

You're right.

Interchange Teacher's Edition 1 © Cambridge University Press 2017 Photocopiable

Language summary **T-163**

VOCABULARY

Nouns

Food and beverages bread (veggie) burger cake cheeseburger chicken chocolate corn curry dessert dressing fish flavor french fries fruit grains grapes hamburger ice cream ice-cream cone lamb

lemon lemonade mangoes meat miso octopus onion (rings/soup) pasta peas (apple) pie pizza potatoes rice salad sandwich seafood shrimp soup strawberries sushi turkey vegetable

water

Other bellhop coffee shop custom hairstylist menu order review server service slang tip wages waitress **Adjectives**

bland confusing

crispy customary delicious fresh generous

greasy healthy rich salty spicy vegetarian

Verbs

Modals will would

Other

order rely on take (an order) tip vary

Adverbs a bit (+ adjective) either neither too

EXPRESSIONS

Expressing feelings

l'm (not) crazy about . . . I'm (not) in the mood for . . . I can't stand . . .

Agreeing and disagreeing

I'm crazy about . . . So am I./I am, too. Oh, I'm not. I can . . . So can I./I can, too. Really? I can't.

l like . . . So do I. Oh, I don't (like it very much). I'm not in the mood for . . . Neither am I./I'm not either. Really? I am. l can't . . . Neither can I./I can't either. Oh, I love it. I don't like . . . Neither do I./I don't either. Oh, I like it a lot.

Ordering in a restaurant

May I take your order? What would you like (to . . .)? I'd like/I'll have a/an/the . . . What kind of . . . would you like? I'd like/I'll have . . . , please. Would you like anything else? Yes, please. I'd like . . . No, thank you. That's all, thanks.

VOCABULARY

Nouns Geography

beach canal continent desert Earth (the) falls forest hill island lake mountain ocean river

valley volcano waterfall world

Distance and

measurements degree (Celsius/ Fahrenheit) (square) kilometer meter (square) mile pound Other

airport auction

feather fine million planet (air) pollution population quiz tower winter **Adjectives** clean cold crowded deep

dry

far high hot pure strict

Verbs

exist get down (to) get up (to) respect

Prepositions

in (the summer/the world/the Americas) on (the planet/sidewalks)

EXPRESSIONS

Talking about distances and measurements

How cold is . . . in the winter? It gets down to . . . degrees. How hot is . . . in the summer? It gets up to . . . degrees. How far is . . . from . . .? It's about . . . kilometers. How big is . . .? It's . . . square kilometers. How high is (are) . . .? It's (They are) . . . meters high. How long is . . .? It's . . . kilometers long. How deep is . . .? It's . . . meters deep.

Making comparisons

Which country is larger, . . . or . . .? ... is larger than ... Which country is the largest in the world? Russia is the largest country. Which country is more crowded, ... or ...? ... is more crowded than ...

... is the most crowded country in ...

VOCABULARY

Nouns

Leisure activities barbecue

(rock) concert (film) festival (baseball/soccer) game musical (dance) performance picnic play (car) race (class) reunion (video game) tournament Other accident address cell (phone) excuse invitation lamppost meeting message motherboard reaction request

security camera

smartphone statement track

Adjectives embarrassing fancy

late Verbs

accept

capture

give

refuse return speak throw

Adverbs afterward

late on time

EXPRESSIONS

Talking about plans

What are you doing tonight?
I'm going . . .
Are you doing anything tomorrow?
No, I'm not (doing anything).
What is she going to do tomorrow?
She's going to . . .
Are they going to . . . ?
Yes, they are (going to . . .).

Apologizing and giving reasons

Thanks for asking me, but I can't. I . . . Sorry, but I already have plans.

Making a call

May I speak to . . . ? Sorry, but . . . isn't here. Can I take/leave a message? I'll give . . . the message.

Leaving a message

Can I take a message? Please tell . . . (that) . . . Please ask . . . to . . . Could you tell . . . (that) . . . ? Could you ask . . . to . . . ? Would you tell . . . (that) . . . ? Would you ask . . . to . . . ?

T-166 Language summary

VOCABULARY

Nouns

(savings) account (photo) album century change contacts/contact lenses course credit card drama experience garbage goal hairstyle (driver's) license life

(bank) loan plastic (pay) raise resolution subtitle vocabulary **Adjectives** extraordinary outgoing own personal possible

- Verbs accomplish achieve become benefit bring about catch change donate dress dve fall (in love) get (engaged/married) graduate hope (+ verb)
- improve join pierce plan (+ verb) retire

Adverbs abroad differently less

Prepositions in (ages/a few years) into (my own apartment)

EXPRESSIONS

Describing changes

I'm not in school anymore. I wear contacts now. I majored in business administration. I got engaged. I've just started a new job. I've bought a new apartment. It's less noisy than downtown. My hair is longer now.

Talking about future plans

What are you going to do? I'm (not) going to . . . I (don't) plan/want to . . . I hope to . . . I'd like/love to . . .



Workbook answer key

1 Where are you from?

Exercise 1 Answers will varv.

Exercise 2

- 2. A: What's your teacher's name?
- 3. A: Where is your teacher from?
- 4. A: What are your friends' names?
- 5. A: What are your classmates like?
- Responses will vary.

Exercise 3

- 2. A: My name is Bill Matory.
- B: Nice to meet you, Bill.
- 3. A: Hello. I'm a new student here. B: Welcome.
- 4. A: I'm sorry. What's your name again? B: Eun-ha Park.
- 5. A: How do you spell your first name? B: <u>A-K-I-R-A.</u>
- 6. A: What do people call you?
- B: Everyone calls me Angie.

Exercise 4

- 2. Agent: What's your last name? Silvia: My last name's Garcia.
- 3. Agent: Who's that? Silvia: That's my husband.
- 4. Agent: What's his name? Silvia: His name is Gustavo.
- 5. Agent: Where are you from? Silvia: We're from Venezuela.
- 6. Agent: Who are they? Silvia: They're my children.

Exercise 5

- 2. I'm from Barcelona, Spain. It is a beautiful city.
- 3. Excuse me. What's your last name again?
- 4. They're my classmates. Their names are Jill and Tae-min.
- 5. My name is Naoko. Please call me Nao.
- 6. This is Ellen's husband. His name is Tim.
- 7. My parents are on vacation. They are in Australia.
- 8. We have English at 10:00. Our classroom number is 108-C

Exercise 6

Amber: Who are the men over there, Ethan? Ethan: Oh, they are/'re on my baseball team. Let me introduce you. Hi, Pablo, this is Amber Fox. Pablo: Nice to meet you, Amber.

Amber: Nice to meet you, too. Where are you from?

Pablo: I am/'m from Cuba.

Ethan: And this is Marco. He is/'s from Brazil.

Lisa: Hi, Marco.

Exercise 7

Α

4. Arun

Name Where from 1. Rafael

Languages Spanish, French

- Puebla, Mexico **2.** Fatima Tunis, Tunisia
- **3.** Su-yin Wuhan, China
- Arabic and French **English and Chinese** Chennai, India Hindi and English
 - no sports volleyball soccer

Sports

volleyball

- В
- Answers will vary.

Exercise 8

Stacey: Hello, I'm Stacey. Omar: Hi, Stacey. I'm Omar. How are you? Stacey: Pretty good, thanks. Are you a student here? Omar: Yes, I am. I'm an exchange student from Egypt. Stacey: Welcome. Do you like it here? What's your favorite subject? Omar: I really like biology. Stacey: Oh, really? Is Ben Jones in your class? Omar: Yes, he is. We're in Biology 300. Is he your friend?

Stacey: No, he's my brother! Actually, I have to go meet him now. Nice to meet you, Omar. Omar: You, too. Talk to you later.

Exercise 9

Alex: Hello. I'm Alex Robles. And this is my sister Celia. Paola: Hi. I'm Paola Vieira. Celia: Are you from South America, Paola? Paola: Yes, Lam. I'm from Brazil. Where are you both from? Alex: We're from Puerto Rico. Paola: Are you from San Juan? Celia: No, we aren't/we're not. We're from Ponce. By the way, are you in English 101? Paola: No, I'm not. I'm in English 102.

Exercise 10

- 2. A: What's your favorite school subject?
 - B: My favorite school subject is history.
- **3.** A: Are you from Germany?
 - B: No, we're not from Germany. We're from Switzerland.
- 4. A: Do you like your [literature] class?
- B: Yes, it's an interesting class.
- 5. A: Are Mary and Yuka in your class?
- B: Yes, Mary and Yuka are in my class.
- 6. A: What's Ryan like?
 - B: Ryan is funny and friendly.
- 7. A: Is Ms. Rogers your English teacher? B: No, Ms. Rogers isn't my English teacher. She's my math teacher.

Exercise 11

		Hello	Good-bye
1.	How are you?	\checkmark	-
2.	See you tomorrow.		1
3.	Good night.		1
4.	Good morning.	\checkmark	
5.	Talk to you later.		1
6.	How's it going?	\checkmark	
7.	Have a good day.		1
8.	What's up?	\checkmark	
_			

Exercise 12

Answers will vary.

- 1. Yes, I am. or No, I'm not. 2. Yes, he/she is. or No, he's/she's not./No, he/she isn't.
- 3. Yes, it is. or No, it's not./No, it isn't.
- 4. Yes, it is. or No, it's not./No, it isn't.
- 5. Yes, I am. or No, I'm not.
- 6. Yes, I am. or No, I'm not.

T-168 Workbook answer key

- **2.** c
- **3.** e
- **4.** a **5.** f
- 5. 1 6 h

Exercise 2

- 2. She's a cook. She cooks food. She works in a restaurant.
- **3.** She's a math teacher. She teaches math to students. She works in a school.
- **4.** He's a taxi driver. He drives a car. He takes people to places they want to go.

Exercise 3

- She's an office manager. She works for a large company. It's an interesting job.
- He works in *a* restaurant. He's *a* server. He's also *a* part-time student. He takes *a* business class in the evening.
- She works for a travel company. She arranges tours. She's a travel agent.
- 5. He has *a* difficult job. He's *a* flight attendant. He works on *an* airplane.

Exercise 4

Answers will vary.

Exercise 5

Tiffany: What <u>does</u> your brother <u>do</u>, exactly? *Kate:* He <u>works</u> for the city. He's a firefighter. *Tiffany:* How <u>does</u> he <u>like</u> it?

Kate: It's an interesting job. He <u>likes</u> it very much.

But he <u>works</u> long hours. And what <u>do</u> you <u>do</u>?

Tiffany: I'm a student. I <u>study</u> geography. *Kate:* Oh, really? Where <u>do</u> you to <u>go</u> to school? *Tiffany:* I <u>go</u> to Matthews University. My brother

<u>goes</u> there, too.

Kate: Really? And what <u>does</u> he <u>study</u>? *Tiffany:* He <u>studies</u> graphic design. *Kate:* That sounds interesting.

Exercise 6

Tom: Where do you work?

Ray: I work for Brady Corporation.

Tom: And what <u>do you do</u> there?

Ray: I'm an accountant.

Tom: An accountant? How do you like it?

Ray: I like numbers, so it's a great job. And what <u>do you do?</u> *Tom:* I'm a teacher. *Ray:* Really? What <u>do you teach?</u>

Tom: I teach accounting!

Exercise 7

- **1.** He is a flight attendant.
- 2. He works on the international flight from Miami to Recife, Brazil.
- 3. He carries his dictionary everywhere he goes.
- 4. She is a security guard.
- 5. She works at Matthews University.
- **6.** The hardest part of her job is when she has to stop people from breaking the rules.

Exercise 8

- Answers will vary. Possible answers:
- 2. Where does he work?
- 3. When does he go to work?
- 4. How does he like his job?

Exercise 9

Everyone knows Patricio at the hospital. Patricio is a parttime nurse. He works at night on weekends. <u>On</u> Saturdays and Sundays, Patricio sleeps most of the day and wakes up a little <u>before</u> nine <u>in</u> the evening, usually at 8:45 or 8:50. He has breakfast very late, <u>around</u> 9:30 or 10:00 P.M.! He watches television <u>until</u> eleven o'clock, and then starts work <u>at</u> midnight. <u>Early</u> in the morning, usually around 5:00 A.M., he leaves work, has a little snack, goes home, goes to bed, and sleeps <u>late</u>. It's a perfect schedule for Patricio. He's a pre-med student on weekdays at a local college.

Exercise 10

- **2.** Stella <u>goes</u> to bed after midnight.
- 3. Bonnie gets up early in the morning.
- **4.** What <u>does</u> your sister do?
- 5. Roland starts work at 8:00 A.M.
- My brother works in a bookstore. He <u>sells</u> books and magazines.
- 7. The Havana Garden restaurant <u>serves</u> good Cuban food.
- 8. Dan <u>does</u> his school work on his new computer.
- **9.** Nunu <u>writes</u> about 30 emails a day.
- **10.** David is a receptionist. He <u>answers</u> the phone and greets people.
- 11. Miguel works in a restaurant.

Exercise 11

- 2. What does he do?
- 3. She cares for people's pets.
- 4. He goes to the university.
- 5. She stays up late.
- 6. He works part-time.

- Larry's Diner needs <u>servers</u>. Work during the day or <u>at</u> <u>night</u>, weekdays or <u>weekends</u>, full-time or <u>part-time</u>. Call (901) 555–1977.
- <u>Interesting</u> job for a language <u>student</u>. Take people on <u>tours</u>. Evenings only. Need good English and <u>Japanese</u> skills. Email Brenda at Brenda44@cup.org.
- We need a great office <u>manager</u>! Work Monday through Friday, no <u>weekends</u>. Start work <u>at</u> 9:00 <u>in</u> the morning.

3 How much are these?

Exercise 1

James: Look at those pants, Linda. Linda: Which ones? James: The yellow ones over there. They're nice. Linda: Yes. But I don't really like yellow. James: Hmm. Well, what about that sweater? It's perfect for you. Linda: Which one? James: This blue one.

Linda: Well, I like it, but it's expensive.

James: Hey, let me buy it for you. It's a present! Linda: Oh, James. Thank you very much.

Exercise 2

- 2. A: How much are those glasses over there? B. They're \$87.
- 3. A: How much are these sneakers right here? B: They're \$79.99.
- 4. A: How much is that cat over there? B: That's my cat, and he's not for sale!

Exercise 3

- 2. gloves
- 3. parties
- 4. boys
- 5. ties
- 6. boxes
- 7. scarves
- 8. blouses
- 9. T-shirts
- 10. hairbrushes **11.** computers
- 12. dresses

Exercise 4

Answers will vary.

Exercise 5

- 1. Shirley: I like those earrings over there. Clerk: Which ones? Shirley: The small gold ones. Clerk: They're \$399. Shirley: Oh, they're expensive! 2. George: Excuse me. How much are those pants?
- Clerk: They're only \$65. George: And how much is this shirt? Clerk: Which one? They're all different. George: This green one. Clerk: It's \$47.
- 3. Clerk: Good afternoon. Martina: Oh, hi. How much is this watch? Clerk: It's \$195. Martina: And how much is that one? Clerk: It's \$255. Martina: Oh, really? Well, thanks anyway.

Exercise 6

Exercise 7

- 1. A: Hey, look at these silver earrings! They're nice. And they're cheaper than those gold earrings.
 - B: But they're <u>smaller than</u> the gold ones.
 - A: Well, yeah. The gold ones are bigger than the silver ones. But four hundred dollars is a lot of money!
- 2. A: This leather coat is more attractive than the wool one. B: Yes, but the wool one is warmer.
- 3. A: This orange shirt is an interesting color!
 - B: Yes, but the color is prettier than the design.
 - A: The design isn't bad.
 - B: I think the pattern on that gray shirt is better than the pattern on this orange one.
- 4. A: These cotton dresses are nice.
 - B: Yes, but the silk ones are <u>nicer</u>.
 - A: They're also more expensive.

Exercise 8

Clothing	Electronics	Jewelry
boots	MP3 player	bracelet
dress	tablet	earrings
pants	television	necklace
T-shirt	smartphone	ring

Exercise 9

- Answers will vary.
- 2. I like the . . . more.
- 3. I like the . . . more.
- 4. I prefer the . . . gloves.
- 5. I like the . . . ones better.

Exercise 10

Α

- **1.** b
- **2.** d
- **3.** a **4.** c
- R
- 1. True
- 2. True
- 3. False
- 4. False
- С



Α

Answers will vary.

В

Answers will vary.

Exercise 2

Answers will vary

Exercise 3

- 1. Hope Solo is an athlete.
- 2. Fall Out Boy are a pop group.
- 3. Chris Hemsworth is an actor.
- 4. Luke Bryan is a singer.

Exercise 4

- 1. Ken: Do you like pop music, Janet? Janet: Yes, I like it a lot. I'm a big fan of Beyoncé. Ken: Oh, does she play the guitar? Janet: No, she doesn't, but she's a great dancer.
- 2. Alice: What kind of music do your parents like, Jack? Jack: They like country music. Alice: Who do they like? Jason Aldean? Jack: No, they don't like him very much. They prefer Carrie Underwood.
- 3. Harold: Kelly, who's your favorite female singer? Do you like Selena Gomez?

Kelly: No, I don't. I can't stand her. I like Etana. Harold: I don't know her. What kind of music does she sing?

watch

a movie

videos

a basketball game

l like . . .

l like . . .

I dislike . . .

My favorite . . .

My favorite . . .

My favorite . . .

Kelly: She sings reggae. She's really great!

Exercise 5

- Answers to questions will vary.
- 1. What kinds of movies do you like?
- 2. What is your favorite movie?
- **3.** <u>What kinds</u> of movies do you dislike?
- **4.** <u>What kinds</u> of TV shows do you like?
- **5.** <u>Who</u> is your favorite actor or actress? 6. What is your favorite song?
- My favorite . . . 7. What is your favorite rock band? My favorite . . .
- 8. What is your favorite video game?

Exercise 6

Answers will vary.

Exercise 7

Α

В

Answers may vary. Possible answers:

listen to	play
music	the drums
R&B	the guitar
the radio	the piano

itar the piano

Answers will vary.

Exercise 8

Α

- 1. Ahead of Time: science fiction
- 2. House of Laughs: comedy
- 3. Coming Up for Air: crime thriller

В

- Answers will vary. Possible answers:
- 1. future, travel, century, time, adventures
- 2. different, funny, laugh, funnier
- 3. action, catch, thief, gold, surprise

Exercise 9

- 2. A: Do you like jazz music?
- B: I can't stand it.
- 3. A: There's a soccer game tonight. B: Great. Let's go.
- 4. A: Would you like to see a movie this weekend? B: That sounds great!

Exercise 10

Δ

Accept?

- 2. Thanks, but I don't really like animated films.
- 3. That sounds great. Where is it?
- 4. I'd love to, but I have to work until midnight.

Yes

No

5. Thanks. I'd really like to. When do you want to meet?

В

Answers will vary.

Exercise 11

- 1. Eva: Do you like pop music, Anita? Anita: Yes, I do. I like it a lot. Eva: There's a Justin Bieber concert on Friday. Would you like to go with me? Anita: Yes, I'd love to! Thanks. 2. Marco: There's a baseball game on TV tonight. Would
- you like to come over and watch it? Tony: I'd like to, but I have to study tonight. Marco: Well, do you like basketball? Tony: Yes, I do. I love it! Marco: There's a game on TV tomorrow at 3:00. Would you like to watch that with me? Tony: I'd love to. Thanks!

- 2. Chad can't stand country music.
- 3. I love soap operas!
- 4. Celia isn't/is not a fan of new age music.
- 5. Would you like to go to a soccer match?

5 What an interesting family!

Exercise 1

Males	Females
brother	aunt
father	daughter
husband	mother
nephew	niece
son	sister
uncle	wife

Exercise 2

Jan: You look tired, Monica. <u>Are you studying</u> late at night these days?

Monica: No, I'm not. My brother and sister <u>are staying</u> with me right now. They keep me up late every night.

Jan: Really, both of them? What <u>are they doing</u> this summer? <u>Are they taking</u> classes, too?

Monica: No, they aren't. My brother is on vacation now, but he <u>is looking</u> for a part-time job here.

Jan: What about your sister? Is she working?

Monica: Yes, she is. She has a part-time job at the university. What about you, Jan? Are you in school this summer?

Jan: Yes, I am. I<u>'m studying</u> two languages.

Monica: Oh, <u>are you taking</u> Korean and Spanish again? Jan: Well, I'm taking Korean again, but now I<u>'m starting</u> Portuguese classes.

Monica: Really? That's exciting!

Exercise 3

2. Ann is John's wife.

- **3.** My aunt is a teacher.
- **4.** We have a son and a daughter.
- 5. My mother-in-law is from Mexico.
- 6. Brooke is Willie and Mabel's granddaughter.

Exercise 4

Kathy: Are you still living in Miami, Martin?

Martin: <u>No, I'm not. I'm living in Singapore now.</u>

Kathy: Wow! Do you like it? Martin: Yes, I do. I like it a lot.

Kathy: And is your brother still working in Seoul?

Martin: Yes, he is. He loves it there.

Kathy: And how about your parents? Are they still living in Florida?

Martin: No, they aren't. They're living in Atlanta now. How about you and your family, Kathy? Are you still living here? Kathy: Yes, we are. We really love Miami.

Exercise 5

- This is my cousin Martin. He <u>lives</u> in Houston, but he <u>is</u> <u>visiting/'s visiting</u> Peru this summer. He <u>is taking/'s taking</u> cooking classes there.
- **2.** And these are my parents. They <u>are working/'re working</u> in Paris. They <u>are/'re</u> on vacation right now.
- Here's a photo of my grandparents. They <u>are not working/</u> <u>aren't working</u> now. They <u>are/'re</u> retired.
- This is my sister-in-law, Amanda. She <u>wants</u> to start her own company. She <u>is studying/'s studying</u> business in Australia right now.
- And this is my nephew, George. He <u>goes</u> to high school. He <u>likes</u> history, but he <u>does not like/doesn't like</u> chemistry.

Exercise 6

Answers will vary.

Exercise 7

A Answers will vary.

В

- **1.** False. "Boomerang kids" are college graduates who go back to live in their parents' home.
- 2. True.
- **3.** False. College graduates who live at home are trying to save money for the future.
- 4. True.
- 5. False. Parents want their kids to help around the house.
- **6.** False. Parents and kids have different ideas about rules and expectations, and this causes tension.

Exercise 8

- **1.** all
- 2. nearly all
- **3.** most
- 4. many
- 5. some
- **6.** few
- **7.** no

Exercise 9

- **1.** Most *children go to public schools*. Few children go to private schools.
- **2.** Many young people go to college after they finish high school. Some young people look for work.
- **3.** Not many people over 65 like to play soccer. A lot of people over 65 like to spend time on a hobby. Nearly all people over 65 like to talk to family and friends.

Exercise 10

In my country, some <u>couples</u> get married fairly young. Not many marriages <u>break up</u>, and nearly all <u>divorced</u> people remarry. Elderly couples often <u>live at home</u> and take care of their grandchildren.

Exercise 11

6 How often do you run?

Exercise 1

Fitness activities
jogging
Pilates
walking
weight training
yoga

Exercise 2

- **2.** Does Ryan ever do yoga?
- 3. How often do you go swimming?
- 4. I almost never go jogging.
- 5. They hardly ever play basketball.
- 6. What do you usually do on Sundays?

Exercise 3

- 2. A: What do you usually do after work?
- B: Well, I usually do martial arts or watch TV after work. **3.** A: Do you ever play sports on weekends?
- B: Yes, I sometimes play sports on weekends usually soccer.
- **4.** A: How often do you exercise? B: I don't exercise very often at all.
- **5.** A: Do you ever go to the gym on Saturdays? B: No, I never go to the gym on Saturdays.
- **6.** A: How often do you go jogging?
 - B: I usually go jogging four times a week.

Exercise 4

A

Answers will vary.

В

Answers will vary.

Exercise 5

Kelly: What time do you go swimming *in* the morning? *Neil*: I always go swimming **at** 7:00. How about you, Kelly? *Kelly*: I usually go swimming **around** noon. I swim **for** about 30 minutes.

Neil: And do you also play sports *in* your free time? *Kelly:* No, I usually go out *with* my classmates. What about you?

Neil: I go to the gym **on** Mondays and Wednesdays. And sometimes I go jogging **on** weekends.

Kelly: Wow! You really like to stay in shape.

Exercise 6

- **2.** How often do you <u>do</u> martial arts?
- 3. I like to stay in shape. I play sports every day.
- Jeff does weight <u>training</u> every evening. He lifts 50-pound weights.
- **5.** Arturo goes jogging twice a week. He usually runs about three miles.
- 6. Miho often watches TV in the evening.
- 7. Maria is on the <u>soccer</u> team at her high school. She's good at passing the ball.
- 8. Judy never goes swimming when the water is cold.
- 9. Kyle often goes bike riding on weekends.
- 10. I run on the treadmill at the gym three times a week.
- **11.** In Canada, many people like to play <u>ice hockey</u> outside in the winter.

Exercise 7

Α

Answers will vary.

В

 Capoeira
 Hurling
 Bashi

 1. hit a ball backwards
 ✓

 2. run very fast
 ✓

 3. know what your opponent is thinking
 ✓

 4. get a ball in a net
 ✓

 5. move with music
 ✓

1

6. hit a ball over a net

Exercise 8

- 2. A: How long do you spend on the golf course?B: About four hours.
- **3.** A: And how well do you play?
 - B: <u>I'm about average.</u>
- 4. A: How good are you at other sports?B: Not very good, actually.

Exercise 9

- 2. A: <u>How good are you</u> at playing football?B: I'm pretty good at it. I'm on the school team.
- **3.** A: <u>How often do you go</u> for a walk?
 - B: Almost every day. I really enjoy it.
- 4. A: <u>How (well) do you like baseball?</u>
 B: Baseball? Pretty well, I guess. Yeah, I like it a lot.
- 5. A: <u>How long do you spend jogging? / How much time do</u> you spend jogging?
 - B: I spend about an hour jogging.

Exercise 10

- 2. Tamara doesn't exercise very often.
- 3. Patty tries to stay in shape.
- 4. Ricardo often works out at the gym.
- **5.** I always go jogging after work.
- **6.** How well do you play tennis?

Exercise 11

7 We went dancing!

Exercise 1

A

- 2. played
- 3. invited
- arrived
 studied
- 6. hurried
- 7. traveled
- 8. washed
- 9. looked

В

- **2.** do
- 3. meet
- **4.** see
- 5. sleep
- 6. spend
- 7. drive
- **8.** go

С

Answers will vary.

Exercise 2

- 2. I met a famous artist.
- 3. I bought a new pair of jeans.
- 4. We liked the movie a lot./We liked it a lot.
- **5.** They spent their vacation in the country./They spent it in the country.
- 6. We got home a little after 1:00.

Exercise 3

Answers will vary.

Exercise 4

- A: How did you spend the weekend?
- B: I spent the weekend with my sisters.
- A: What did you do (on Saturday)?
- B: Well, on Saturday, we went shopping.
- A: That sounds like fun! What <u>did you buy</u>?
- B: I bought a new pair of shoes and a new purse.
- A: Where <u>did you go</u> on Sunday?
- B: We went to an amusement park.
- A: Oh, how <u>did you like it</u>?
- B: We had a great time. In fact, we stayed there all day.
- A: Really? What time <u>did you get home</u>?
- B: We got home very late, around midnight.

Exercise 5

- **2.** A: Beth left work at 2:00 yesterday afternoon. Did you go home early, too?
 - B: No, I didn't. I worked all day until six o'clock.
- **3.** A: I watched TV all weekend. Did you spend the weekend at home, too?
 - B: No, I didn't. I went out with friends.
- **4.** A: I saw you and Amy at the library on Saturday. Did you work together on Sunday, too?
- B: <u>No, we didn't. We finished the project on Saturday.</u>**5.** A: Giovanni drove me to work yesterday morning. Did
 - you drive to work?
 - B: <u>No, I didn't. I took the bus.</u>
- **6.** A: Sandy went to the baseball game last night. Did you and Martin go to the game?
 - B: No, we didn't. We watched it on TV.

Exercise 6

- **2.** с
- **3.** b
- **4.** e
- **5.** a
- **6.** d

Exercise 7

Α

Olivia went to Bangkok for the first time.

В

- JosephOlivia2. visited the floating market✓
- **3.** bought fruit
- **4.** saw some historic ruins
- **5.** traveled on the river
- 6. loved the food the most
- 7. enjoyed everything

Exercise 8

- A: How was your vacation in Thailand, Rich?
- B: It was great. I really enjoyed it.
- A: How long were you there?
- B: We <u>were</u> there for two weeks.
- A: <u>Were</u> you in Bangkok the whole time?
- B: No, we weren't. We were in the mountains for a few days.
- A: And how was the weather? Was it good?
- B: No, it <u>wasn't</u> good at all! In fact, it <u>was</u> terrible. The city <u>was</u> very hot, and the mountains <u>were</u> cold and rainy!

Exercise 9

- A: <u>How was your vacation in South America?</u>
- B: It was a great trip. I really enjoyed Brazil and Argentina.
- A: How long were you in Brazil?
- B: I was in Brazil for ten days.
- A: And how long were you in Argentina?
- B: For about eight days.
- A: Wow, that's a long time! How was the weather?
- B: It was hot and sunny the whole time.
- A: And what was the best part?
- B: It was definitely the beaches in Brazil. Oh, and we learned the tango in Argentina!

Exercise 10

- **1.** We <u>took</u> a trip to Egypt last summer.
- 2. My brothers <u>played video games</u> at home all weekend.
- I worked really hard in Germany last week. I was there <u>on</u> <u>business</u>.
- 4. I'm sorry I was late. I had to make a phone call.
- **5.** I stayed home last night and <u>did</u> the laundry.

Exercise 11

A

Answers will vary.

В

A

- 2. college campus
- 3. gas station
- 4. grocery store
- 5. hair salon
- 6. movie theater
- 7. post office
- 8. shopping mall
- 9. Wi-Fi hot spot

В

- 2. A: I want to buy some new clothes. <u>Is there a shopping</u> <u>mall</u> near here?
 - B: No, there isn't, but there's one in Center City.
- **3.** A: I need to mail this package. <u>Is there a post office</u> around here?
 - B: Yes, there's one next to the bank.
- **4.** A: I want to see a movie tonight. <u>Is there a movie theater</u> around here?
 - B: Yes, there's one in the shopping mall.
- 5. A: We need some gas. <u>Are there any gas stations</u> on this street?
 - B: No, there aren't, but there are a couple on Second Avenue.
- 6. A: We need to buy some cereal and some apples. <u>Is</u> there a grocery store near here?
 - B: Yes, there's one near the gym on Brown Street.

Exercise 2

Answers will vary. Possible answers:

- **3.** There's a laundromat on the corner of 1st Street and Oak in Springfield, but there isn't one in Riverside. There's a hospital.
- **4.** There's a grocery store on Elm between 1st Street and 2nd Street in Riverside, but there isn't one in Springfield.
- **5.** There's a restaurant on the corner of Oak and 3rd Street in Springfield, but there isn't one in Riverside. There's a drugstore.
- **6.** There's a bank on the corner of Oak and 2nd Street in Springfield, but there isn't one in Riverside. There's a department store.
- 7. There's a post office next to the hotel on 3rd Street in Springfield, but there isn't one in Riverside. There's a movie theater.
- **8.** There's a gas station on the corner of 2nd Street and Elm in Springfield, but there isn't one in Riverside.
- **9.** There are houses between 3rd Street and 4th Street in Springfield, but there aren't any in Riverside. There are apartments.
- **10.** There's a hair salon on 4th Street in Springfield, but there isn't one in Riverside. There's a coffee shop.

Exercise 3

- **2.** Yes. There's one on the corner of Lincoln Street and 3rd Avenue.
- 3. There's one across from the gas station on 2nd Avenue.
- 4. Yes. There's one on Lincoln Street near the gym.
- 5. Yes. There's one between the gym and the hotel.
- **6.** Yes. There's one in the hotel on 2nd Avenue.

Exercise 4

Answers will vary.

Exercise 5

Α

Charles would like to live in a small town. Arlene would like to live downtown.

В

Downtown	Advantages convenient near shopping center near bus station safe	Disadvantages noisy streets full of people terrible traffic parking is a problem
Small town	ouro	no privacy everyone knows what you're doing
	social events	not many interesting people
	music on summer evenings	too quiet
	safe place to raise children	not enough action

С

Answers will vary.

D

Answers will vary.

LACICISE U	
Count nouns	Noncount nouns
bank	crime
hospital	noise
library	parking
people	pollution
school	traffic
theater	water

Exercise 7

- 2. How many buses are there? There aren't any./There are none.
- 3. How much traffic is there? There's a lot.
- **4.** How many bicycles are there? There are many./There are a lot.
- **5.** How many police officers are there? There are a few.
- **6.** How much crime is there? There isn't any./There is none.

Exercise 8

Andrea: Are there <u>any</u> coffee shops around here, Carlos? Carlos: Sure. There are <u>a lot</u>. There's a coffee shop <u>across</u> from the Daily Market, but it's expensive.

Andrea: Well, are there any others?

Carlos: Yeah, there are <u>a few</u>. There's a nice <u>one</u> near here. It's called Morning Joe.

Andrea: That's perfect! Where is it, exactly?

Carlos: It's on Third Avenue, <u>between</u> the National Bank and the Chinese restaurant.

Andrea: So let's go!

- **1.** I'm going to the grocery store to get some <u>food</u>.
- 2. We're taking a long drive. We need to stop at the <u>gas</u> <u>station</u>.
- 3. I live on the 8th floor of my <u>apartment building</u>.
- **4.** Our apartment is in the center of the city. We live <u>downtown</u>.

9 What does she look like?

Exercise 1

- 2. curly / straight
- 3. short / tall
- 4. long / short
- 5. elderly / young

Exercise 2

Α

- 2. fairly long
- 3. good-looking
- 4. middle-aged
- 5. dark brown

В

- 2. A: What does he look like? B: He's good-looking.
- 3. A: What color is his hair? B: It's dark brown.
- 4. A: How long is his hair?
 - B: It's fairly long.
- 5. A: How old is he?
 - B: He's middle-aged.

Exercise 3

Marta: Let's find Arturo. I need to talk to him. Alli: What does he look like? Marta: He's very handsome, with curly brown hair. Alli: And how long is his hair?/how long is it? Marta: It's medium length. Alli: How tall is he?/Is he tall? Marta: He's fairly tall. Alli: And how old is he? Marta: He's in his early twenties. Alli: What is he wearing?/What does he usually wear? Marta: Well, he usually wears jeans. Alli: I think I see him over there. Is that him?

Exercise 4

Answers will vary.

Exercise 5

Answers may vary. Possible answers:

- 1. He isn't young. He's elderly. He doesn't have curly hair. He's bald.
- 2. Her hair isn't long. It's short. She isn't wearing sneakers. She's wearing boots.
- 3. She isn't/She's not tall. She's short. She isn't wearing a scarf and a skirt. She's wearing a jacket and pants.

Exercise 6

Formal	Casual
dress	boots
high heels	cap
jewelry	jeans
necktie	shorts
shirt	sneakers
suit	T-shirt

Exercise 7

- Answers may vary. Possible answers:
- 2. Angela is the one talking to the man.
- 3. Li Na is the young woman carrying a jacket.
- 4. Tiffany and Matt are the ones wearing sunglasses.
- 5. Rodrigo is the short man wearing a suit and tie.

Exercise 8

- **2.** Eduardo is the one standing behind the couch.
- 3. Keith and Lauren are the ones eating pizza.
- 4. Jennifer is the woman sitting on the couch.
- 5. Ken is the man with the short black hair.

Exercise 9

- 2. A: Which ones are the servers? Who are the servers?
 - B: They're the ones in the red polo shirts. They're the ones wearing red polo shirts.
- 3. A: Which one is Naomi? Who's Naomi?
 - B: She's the one on the couch next to Lisa. She's the one sitting next to Lisa.

Exercise 10

Ruby: I'm glad you brought me to this party, Bill. I'm looking for someone here named Jeff.

Bill: Yeah, I don't know too many people here. But let's try to find him. Is he one of those guys playing football? What about the guy with black hair and wearing the dark T-shirt? Ruby: Hmm, no. That's not Jeff.

Bill: How about the one using the music system over there, in the white T-shirt.

Ruby: No, I know him. That's Ken.

Bill: Hmm. Oh, is that Jeff sitting at the table and talking to the two women? It looks like they're already eating.

Ruby: No, not him, either. Gee, I wonder if Jeff even came to the partv?

Bill: Well, he can't be the chef, right? The guy cooking vegetables at the grill?

Ruby: That's him! Hey, Jeff!

- 2. A: Where's Samantha?
 - B: She couldn't make it.
- 3. A: Is Avery the one wearing glasses? B: That's right.
- 4. A: How tall is she?
 - B: Pretty short.



- **2.** e
- **3.** h **4** b
- **5** i
- **6.** d
- **7.** j
- **8.** f
- **9.** c
- **10.** a

Exercise 2

- 2. A: How many times <u>have you gone</u> to the gym this month?
- B: Actually, not at all. Let's go later today!
- **3.** A: How many phone calls <u>have you made</u> today?
- B: I made two calls both to you!
- 4. A: <u>Have you done</u> your homework yet?
- B: Yes, I have. I did it after class.
- 5. A: <u>Have you eaten</u> at the new Italian restaurant?B: Yes, we already have. It's very good but a little expensive.
- A: How long <u>have you had</u> those boots?
 B: I bought them on Monday.

Exercise 3

A

Answers will vary.

В

Answers will vary.

Exercise 4

- **2.** I have been a teacher <u>for</u> several years.
- 3. I haven't had this much fun since I was a kid!
- I'm so sleepy. I've been awake since 4:00 this morning.
 Kyoko was an exchange student in Peru for a whole
- semester.
- 6. Marcus has lived in Dubai <u>since</u> 2010.
- 7. How are you? I haven't seen you since high school.
- 8. Where have you been? I've been here for over an hour!
- **9.** Mr. and Mrs. Lopez have been married \underline{for} nearly 50 years.

Exercise 5

Answers will vary.

Exercise 6

A

The first blogger went to Mexico City. She wanted to get a better look at a statue behind some ropes.

The second blogger went to Athens. He wanted to go for a walk before dinner.

В

<u>1 and 2</u> went to a foreign country <u>1 got lost</u> <u>1 and 2 got help from someone</u> <u>2 stayed at a hotel</u> <u>1 went underground</u> <u>1 and 2</u> made a mistake <u>2 went on the trip alone</u>

С

Answers will vary.

Exercise 7

- A: <u>Have you ever seen a rugby match?</u>
 B: Actually, I saw a rugby match last week on TV. It was awesome!
- **3.** A: <u>Have you ever eaten sushi?</u>
 - B: Yes, I love sushi.
- **4.** A: <u>Have you ever been to Houston?</u>
- B: No, I haven't. But my uncle lives in Houston. 5. A: <u>Have you ever visited an amusement park?</u>
 - B: Yes, I visited an amusement park last month.
- 6. A: <u>Have you ever been camping?</u>
 - B: No, I haven't. I don't think I would like camping.
- 7. A: <u>Have you ever ridden a motorcycle?</u>B: Yes, I have. I once rode my aunt's motorcycle.

Exercise 8

Answers will vary

Exercise 9

- A: Have you ever lost anything valuable?
- B: Yes, I lost my cell phone last month.
- A: <u>Have</u> you <u>found</u> it yet?
- B: No. Actually, I've already bought a new one. Look!
- A: Oh, that's nice. Where did you buy it?
- B: I got it at the mall last weekend. What about you? <u>Have</u> you ever <u>lost</u> anything valuable?
- A: Well, I <u>left</u> my leather jacket in a coffee shop a couple of months ago.
- B: Oh, no! <u>Did</u> you <u>go</u> back and look for it?
- A: Well, I <u>called</u> them, but it was gone.

- 2. A: Are you having a good time? B: <u>Yes, really good.</u>
- **3.** A: How long did Theresa stay at the party?
 B: For two hours.
- **4.** A: Have you had breakfast?
- B: <u>Yes, I've already eaten.</u>5. A: How many times has Tony lost his keys?
- B: <u>Twice.</u>
 6. A: Do you want to see that new movie?
 B: <u>Sure. I hear it's great.</u>
- 7. A: Have you been here long?
 B: No, just a few minutes.
- **8.** A: Have you seen Sara today?
 - B: Yes, I saw her this morning.

11 It's a really nice city.

Exercise 1

- Chicago has amazing skyscrapers right next to a gorgeous lake. It's a really <u>beautiful</u> city.
- **3.** My hometown is not an exciting place. The nightlife there is pretty <u>boring</u>.
- **4.** Some parts of our city are fairly dangerous. It's not very <u>safe</u> late at night.
- 5. The streets in this city are always full of people, cars, and buses. It's a very <u>crowded</u> city.

Exercise 2

- A: What's your hometown like?
- B: My hometown? It's a pretty nice place, and the people are very friendly.
- A: <u>ls it big?</u>
- B: No, it's fairly small, but it's not too small.
- A: What's the weather like?
- B: The winter is wet and really cold. It's very nice in the summer, though.
- A: Is the nightlife exciting?
- B: No! It's really boring. There are no good restaurants or nightclubs.

Exercise 3

- **2.** Dubai is a very nice place. The summers are terribly hot, though.
- **3.** Hong Kong is an exciting city, and it's a fun place to sightsee.
- **4.** My hometown has some great restaurants, but it's not a good place for shopping.
- **5.** Our hometown is somewhat ugly. It has some beautiful old homes, however.

Exercise 4

- 2. Restaurants are very cheap in Ecuador. (no change)
- **3.** ✓ Brisbane is *a* clean city.
- 4. The buildings in Florence are really beautiful. (no change)
- **5.** Apartments are very expensive in Hong Kong. (no change)
- **6.** ✓ Sapporo is **a** very cold city in the winter.
- 7. Beijing's museums are really excellent. (no change)
- 8. ✓ Mumbai is *an* exciting place to visit.

Exercise 5

Paris <u>is</u> France's biggest city. It <u>is</u> a very lively city with an interesting history. It <u>is</u> a city of interesting buildings and churches, and it <u>has</u> many beautiful parks. It also <u>has</u> some of the best museums in the world. Paris <u>has</u> nice weather most of the year, but it <u>is</u> pretty cold in the winter. It <u>is</u> a popular city with foreign tourists and <u>has</u> millions of visitors a year. The city <u>is</u> famous for its fashion and <u>has</u> many excellent stores. Paris <u>has</u> convenient trains and buses that cross the city, so it <u>is</u> easy for tourists to get around.

Exercise 6

Α

Seoul is in South Korea. Quito is in Ecuador. Rabat is in Morocco.

В

City	Date founded	Population	Attractions
Seoul	18 BCE	10.5 million	115 museums, many monuments, parks and music festivals
Quito	1534	2.6 million	downtown center, walking in the mountains, visit a volcano
Rabat	1146	580,000	the music festival Mawazine, the Kasbah fortress, outdoor markets

С

- 1. <u>Seoul</u> and <u>Rabat</u> have music festivals.
- 2. <u>Rabat</u> is the capital city with the smallest population.
- 3. <u>Seoul</u> is the oldest capital city.
- 4. Ecuador has the capital city with the highest altitude.

Exercise 7

- **2.** You <u>shouldn't stay</u> near the airport. It's too noisy.
- 3. You shouldn't miss the museum. It has some new exhibits.
- 4. You can take a bus tour of the city if you like.
- 5. You shouldn't walk alone at night. It's too dangerous.
- 6. You <u>can get</u> a taxi if you're out late.

Exercise 8

- A: I'm taking my vacation in Japan. What <u>should I</u> do there?
- B: <u>You shouldn't</u> miss Kyoto, the old capital city. There are a lot of beautiful old buildings. For example, <u>you should</u> see the Ryoanji Temple.
- A: Sounds great. Hakone is very popular, too. <u>Should I</u> go there?
- B: Yes, <u>you should</u>. It's very interesting, and the hot springs are fantastic.
- A: Should I take a lot of money with me?
- B: No, <u>you shouldn't</u>. You can use the ATMs in Japan.
- A: So when should I go there?
- B: In the spring or the fall. You can see the cherry blossoms or the fall colors.

Exercise 9

Answers will vary.

- 2. You shouldn't miss the new aquarium.
- 3. Apartments are extremely expensive in my country.
- **4.** This neighborhood is very quiet.
- 5. When is a good time to visit the city?

A

- 2. go to bed and rest
- **3.** put it under cold water
- 4. take some pain medicine
- 5. apply anti-itch cream
- 6. use some ointment

В

- A: What should you do for a bad cold?
- B: It's important/It's sometimes helpful/It's a good idea to go to bed and rest.
- A: What should you do for a burn?
- B: It's important/It's sometimes helpful/It's a good idea to put it under cold water.
- A: What should you do for a headache?
- B: It's important/It's sometimes helpful/It's a good idea to take some pain medicine.
- A: What should you do for an insect bite?
- B: It's important/It's sometimes helpful/It's a good idea to apply anti-itch cream.
- A: What should you do for sore muscles?
- B: It's important/It's sometimes helpful/It's a good idea to use some ointment.

Exercise 2

- **2.** For a sore throat, it's important/it's a good idea/it's sometimes helpful not to talk too much.
- **3.** For a burn, it's important/it's a good idea/it's sometimes helpful not to put ice on it.
- **4.** For insomnia, it's important/it's a good idea/it's sometimes helpful not to drink coffee at night.
- For a fever, it's important/it's a good idea/it's sometimes helpful not to get out of bed.

Exercise 3

Answers will vary.

Exercise 4

A

Laughter has important health benefits for your body.

В

- 1. True
- 2. True
- 3. False
- 4. True
- 5. False

С

Answers will vary.

Exercise 5

Α

BottleBoxTubeCaneyedropsherbal teaanti-itch creaminsect spraypain medicinebandagesmuscle ointmentshaving cream

В

- **2.** He should buy a bottle of pain medicine.
- 3. She should buy a tube of muscle ointment.
- **4.** She should buy a can of insect spray/a tube of anti-itch cream.
- 5. He should buy a box of bandages.
- **6.** She should buy a tube of anti-itch cream.
- 7. He should buy a can of shaving cream.
- **8.** She should buy a bottle of eyedrops.

Exercise 6

 Pharmacist: Can I help you? Customer: Yes. Can I have a bottle of pain medicine? Pharmacist: Here you are. Customer: And what do you have for a sunburn? Pharmacist: I suggest this lotion. Customer: Thanks.
 Pharmacist: Hi Can Lholp you?

2. Pharmacist: Hi. Can I help you? Customer: Yes. Could I have something for sore muscles? Pharmacist: Sure. Try this ointment. Customer: Thanks. And what do you suggest for the flu? Pharmacist: Try some of these tablets. They really work. Customer: OK, thanks. I'll take them. And could I have a box of tissues? Pharmacist: Sure. Here you are.

Exercise 7

- A: Wow, you don't look very good! Do you feel OK?
- B: No, I think I'm getting a cold. What should I do for it?
- A: You should stay at home and go to bed.
- B: You're probably right. I've got a really bad cough, too.
- A: Try drinking some hot tea with honey. It really helps.
- B: Anything else?
- A: Yeah, I suggest you get a big box of tissues!

Exercise 8

13 What would you like?

Exercise 1

- 2. A: I really like Mexican food.
- B: <u>So do I.</u>
- **3.** A: I'm in the mood for Italian food. B: <u>I am, too.</u>
- 4. A: I can't stand spicy food.B: <u>Neither can I.</u>
- A: I don't like greasy food very much.
 B: <u>I don't either.</u>
- 6. A: I want to eat healthy food for lunch. B: I do, too.

Exercise 2

Α

Answers will vary.

В

Answers will vary.

Exercise 3

A

- **1.** Carlota: Fantastic!! (★★★★★)
- 2. Adam: Awful! (★)
- 3. Luka: Pretty good. (★★★)

В

	Carlota	Luka	Luka's wife	Adam
Ordered:	grilled salmon with baby asparagus and baked potato	rice and a cucumber salad,	lamb curry with spicy vegetables and garlic bread, chocolate cake	burger and almond
Problems:	no	yes	yes	yes
Recommends:	yes	yes	yes	no

Exercise 4

- 2. sushi
- 3. ice cream
- 4. pork
- 5. bread
- 6. a cookie

Exercise 5

Server: May I take your order? Customer: Yes, <u>I'll have</u> the salmon. Server: What kind of dressing <u>would you like</u> on your salad – French, blue cheese, or vinaigrette? Customer: <u>I'd</u> like French, please. Server: And would you like <u>something</u> to drink? Customer: Yes, <u>I'll</u> have iced coffee. Server: With milk and sugar? Customer: Yes, <u>please</u>. Server: Anything else? Customer: No, <u>thank you</u>. That'll <u>be</u> all.

Exercise 6

- 2. A: Would you like soup or salad?
- B: <u>I'd like soup, please.</u>
- **3.** A: What would you like on your pizza?
 B: <u>I'll have pepperoni.</u>
- A: Would you like anything to drink?
 B: No, thanks.
- 5. A: What flavor ice cream would you like?B: <u>Vanilla, please.</u>
- 6. A: Would you like anything else? B: <u>That'll be all, thanks.</u>

Exercise 7

- 2. In a restaurant, the server takes your order.
- 3. Many people like <u>dressing</u> on their salad.
- **4.** Some people rarely cook with spices. They prefer food to be <u>bland</u>.
- 5. Strawberry is a popular ice cream <u>flavor</u>.

Exercise 8

Maria: I feel tired tonight. I really don't want to cook. *Courtney:* <u>Neither</u> do I. Let's order out. Do you like Chinese food?

Maria: It's delicious! I <u>like it a lot</u>!

Courtney: I do, <u>too</u>. It's my <u>favorite kind of food</u>. Let's call Beijing Express for home delivery.

Maria: Great idea! Their food is always good. I eat there a lot.

Courtney: <u>So</u> do I. Well, what <u>would</u> you like tonight? *Maria:* I'm in the mood for some soup.

Courtney: So <u>am</u> I. And I think <u>I'll</u> have orange chicken and fried rice.

Maria: OK, let's order. Oh, wait. They don't take credit cards, and I don't have any cash on me.

Courtney: Neither <u>do</u> I. Too bad! What should we do? *Maria:* Well, let's look in the refrigerator. Hmm. Do you like boiled eggs?

Courtney: I <u>can't stand them</u>! *Maria:* Actually, neither <u>can</u> I.

A

- 2. a (desert)
- 3. b (valley)
- **4.** c (lake)
- **5.** c (waterfall)**6.** b (forest)
- **b.** b (for

В

- 2. Amazon <u>River</u>
- 3. Grand Canyon
- 4. Atlantic Ocean
- 5. Mojave Desert
- 6. Niagara <u>Falls</u>
- 7. Mediterranean Sea
- 8. <u>Mount</u> Everest

Exercise 2

- 2. cooler, the coolest
- **3.** friendlier, the friendliest
- 4. heavier, the heaviest
- 5. nicer, the nicest
- 6. noisier, the noisiest
- 7. older, the oldest
- 8. safer, the safest
- 9. smaller, the smallest
- **10.** wetter, the wettest

Exercise 3

Keegan: So where did you go for your vacation, Kathy? *Kathy*: Japan.

Keegan: How exciting! Did you have a good time? *Kathy:* It was terrific! I think Japan is <u>the most exciting</u> country in Asia.

Keegan: Well, it certainly has some of <u>the most interesting</u> cities in the world – Tokyo, Osaka, and Kyoto.

Kathy: Yeah. I had <u>the best</u> time in Kyoto. It's <u>the most</u> <u>beautiful</u> city I've ever seen. Of course, it's also one of <u>the</u> <u>most popular</u> tourist attractions. It was <u>the most crowded</u> city I visited this summer.

Keegan: I've always wanted to visit Japan. What's it like in the winter?

Kathy: Actually, I think that's <u>the worst</u> time to visit because I don't like cold weather. However, I think the Sapporo Snow Festival is <u>the most fascinating</u> festival in the world.

Exercise 4

- **3.** Mount Waialeale in Hawaii gets 1,170 centimeters (460 inches) of rain a year. It is <u>the wettest</u> place on Earth!
- 4. Canada and Russia are <u>the largest</u> countries in the world.
- 5. Russia is larger than Canada.
- 6. <u>The highest</u> waterfall in the world is in Venezuela.
- 7. The Atacama Desert in Chile is <u>the driest</u> place in the world.
- 8. The hottest capital city in the world is Muscat, Oman.
- **9.** The continent of Antarctica is <u>colder than</u> any other place in the world.
- **10.** The Himalayas are some of <u>the most dangerous</u> mountains to climb.
- **11.** Mont Blanc in the French Alps is <u>higher than</u> the Matterhorn in the Swiss Alps.
- **12.** The Pacific Ocean is <u>deeper than</u> the Atlantic Ocean. At one place, the Pacific Ocean is 11,033 meters (36,198 feet) deep.

Exercise 5

Α

Answers may vary. Possible answers:

It's different because it's the coldest and windiest place on Earth. It is mostly covered in ice. Scientists work in Antarctica to study the effects of climate change.

В

- 1. True
- 2. False
- 3. False
- 4. True
- 5. False
- 6. True
- 7. False

Exercise 6

- 2. <u>How long is the Yangtze River?</u> a. It's 6,300 kilometers (3,917 miles) long.
- 3. <u>How cold is Antarctica?</u> b. It gets down to -88.3 degrees Celsius.
- **4.** <u>How far is it from Australia to New Zealand?</u> a. It's about 2,000 kilometers (1,200 miles).
- How big is the Amazon Rain Forest?

 a. It's 6 million square kilometers (2.5 million square miles).
- How deep is the Grand Canyon?
 b. It's about 1.6 kilometers deep.

Exercise 7

Answers will vary.

- **2.** i
- **3.** o **4**. a
- **4.** a **5.** j
- **6.** g
- **7.** |
- **8.** b
- **9.** p
- **10.** m
- **11.** c
- **12.** h **13.** e
- тэ. е 14. d
- **14.** u **15.** n
- **16.** k

15 What are you doing later?

Exercise 1

- 2. birthday party
- 3. car race
- 4. class reunion
- 5. medical appointment
- 6. rock concert
- 7. tennis match

Exercise 2

- 2. On Monday, Joe is going to attend the managers' meeting at work.
- **3.** On Tuesday at 6:00 P.M., Joe is going to see a movie with Angela.
- **4.** On Wednesday night, Joe is going to watch the soccer match with Annie and Bob.
- 5. On Thursday at noon, Joe is going to have lunch with Paco.
- **6.** On Friday evening, Joe is going to go to the rock concert with friends.
- 7. On Saturday, Joe is going to stay home and do laundry.

Exercise 3

Stacey: What <u>are</u> you <u>going to do</u> this weekend, Hannah? Hannah: I<u>'m going to go</u> to a jazz concert on Saturday. Stacey: That sounds interesting.

Hannah: Yeah. There's a free concert in the park. What about you, Stacey?

Stacey: Well, Ryan and I <u>are going to see</u> a baseball game in the afternoon.

Hannah: And what <u>are</u> you <u>going to do</u> in the evening? Stacey: Ryan <u>is going to visit</u> his mother in the hospital. But I'm not <u>going to do</u> anything really.

Hannah: Well, I<u>'m going to have</u> some friends over for a barbecue. Would you like to come? Stacey: Thanks, I'd love to!

Exercise 4

- A: Would you like to have dinner at Bella's Bistro tonight?
 B: <u>Yes, that sounds great! But it's my turn to pay.</u>
- **3.** A: Do you want to go hiking tomorrow? B: <u>Sure, I'd love to.</u>
- 4. A: How about going to a movie on Saturday?B: <u>Oh, I'm sorry. I can't.</u>

Exercise 5

Answers will vary.

Exercise 6

Answers will vary.

Exercise 7

A

Hannah is moving into a new apartment and has a few heavy things to move.

В

- 1. b (Eliana has a bicycle race.)
- 2. f (<u>Richard</u> has to study.)
- 3. a (Daichi has to drive his sister around.)
- **4.** d (<u>Pablo</u> is going to the beach.)
- 5. c (Kalil is going to work all weekend.)
- **6.** g (<u>Lien</u> is going to a baseball tournament.)
- 7. e (<u>Rachel</u> is going to visit her grandmother.)

Exercise 8

- Answers will vary. Possible answers:
- 2. Please tell Mr. Rodriguez that we need the report by noon. Could you ask him to call Ms. Brady as soon as possible?
- **3.** Please tell Mr. Welch that the new laptop is ready. Could you ask him to pick it up this afternoon?

Exercise 9

Answers will vary. Possible answers:

- 1. Could you tell Michael not to come/go to the airport until midnight?
- 2. Please ask Lucy not to forget the tickets.
- 3. Could you tell Chris that the surprise party starts at noon?

Exercise 10

Receptionist: Hello. McKenzie Corporation.

Mr. Brown: <u>May I</u> speak to Mr. Scott Myers, please? Receptionist: I'm <u>sorry</u>. He's not in. <u>Can I take</u> a message? Mr. Brown: Yes, please. This is Mr. Brown. <u>Would</u> you <u>tell him</u> <u>that</u> I have to reschedule our meeting? My phone number is (303) 555-9001. <u>Could</u> you <u>ask him to call me</u>? Receptionist: OK, Mr. Brown. I'll <u>give him</u> the message. Mr. Brown: Thank you very much. Good-bye.

- 2. Could I ask her to call you back? Yes. My number is (303) 555-3241.
- **3.** Who's calling, please? <u>This is John. John Abrams.</u>
- 4. Would you like to come to a party? Sure, I'd love to come. Thanks.
- 5. Could I speak to Tiffany, please? Let me see if she's in.
- 6. Why don't we eat at Sam's Steak House tonight? <u>Oh, no. I don't eat meat.</u>

- **2.** A: I haven't seen you for ages. B: I know. How have you been?
- A: You know, I have three kids now.
 B: Wow, I can't believe it!
- **4.** A: How are you?
 - B: <u>I'm doing really well.</u>

Exercise 2

- 1. JoAnn <u>has gotten two pay raises</u> this year. Now she has enough money to buy a house.
- 2. Irvin <u>has started an online course</u>. He's studying to become a graphic designer.
- **3.** Gisela and Russ <u>have fallen in love</u>. They're going to get married in December.

Exercise 3

- 2. Sara grew a lot/is tall now.
- 3. Ella cut her hair/has short hair now.
- 4. Ron lost weight/is thinner now.

Exercise 4

- 2. Raquel is heavier now.
- **3.** Ben changed schools.
- 4. Helen and George aren't married anymore.
- 5. Traci eats healthier food now.
- 6. We don't go to the gym anymore.

Exercise 5

A

- 1. Diane had an interesting job two years ago.
- 2. Krystina had money problems two years ago.
- **3.** <u>Rafael</u> was a student two years ago.

В

- -1. с
- 1.с 2.а
- **2.** a **3.** b

C

С

Answers may vary. Possible answers:

Rafael: I dress up now, and my hair is shorter. *Diane:* I got married six months ago! We're taking classes several nights a week.

Krystina: I work as a computer programmer for an international company. I've moved to Seoul.

Exercise 6

- **2.** I'd like to be <u>successful</u> in my first job. Then I can get a better job and a raise.
- **3.** I go to school, and I have a family and a part-time job. I have a lot of <u>responsibilities</u>.
- 4. After graduation, Amelia and Lee plan to look for jobs.
- 5. Max lost his job. Now he's <u>broke</u>, and he can't pay his rent.
- 6. What career are you most interested in pursuing?

Exercise 7

Mariko: What <u>do you plan to do</u> this summer, Brian? Brian: I <u>want to get</u> a summer job. I<u>'d like to save</u> money for a vacation.

Mariko: Really? Where <u>would you like to go</u>?

Brian: I<u>'d love to travel</u> to Latin America. What about you, Mariko?

Mariko: Well, I<u>'m not going to get</u> a job right away. First, I <u>want to go</u> to Spain and Portugal.

Brian: Sounds great, but how <u>are you going to pay</u> for it? *Mariko:* I <u>hope to borrow</u> some money from my brother. I have a good excuse. I <u>plan to take</u> courses in Spanish and Portuguese.

Brian: Oh, I'm tired of studying!

Mariko: I love to study. I also <u>hope to take</u> people on tours to Latin America. Why don't you come on my first tour? *Brian*: Count me in!

Exercise 8

Answers will vary.

Exercise 9

- 2. This job is more stressful than my last job.
- **3.** After graduation, Kira plans to work for an international company.
- **4.** Stephanie's salary is much <u>lower than</u> before. She had to take a pay cut.
- 5. I hope to buy a house soon. I need to get a bank loan.
- **6.** Neil and Kelly got <u>engaged</u> last summer. The wedding will be in April.

Exercise 10

CREDITS

The authors and publishers acknowledge the following sources of copyright material and are grateful for the permissions granted. While every effort has been made, it has not always been possible to identify the sources of all the material used, or to trace all copyright holders. If any omissions are brought to our notice, we will be happy to include the appropriate acknowledgements on reprinting and in the next update to the digital edition, as applicable.

 $\begin{array}{l} {\sf Key: E = Exercise, T = Top, B = Below, TR = Top Right, TL = Top Left, BR = \\ {\sf Below Right, BL = Below Left, C = Center, CR = Center Right, CL = Center Left, \\ {\sf L = Left, R = Right, BC = Below Center, B/G = Background. } \end{array}$

Illustrations

337 Jon (KJA Artists): 17 (T); **Mark Duffin**: 17 (B), 80; **Thomas Girard** (Good Illustration): 50, 64, 66, 78 (B), 108, 116–117; **Daniel Gray-Barnett**: 51, 57, 92; **Quino Marin** (The Organisation): 17 (C), 18, 56, 70, 120; **Gavin Reece** (New Division): 2, 3, 5, 61, 123, 124; **Paul Williams** (Sylvie Poggio Artists): 60, 78 (T).

Photos

Back cover (woman with whiteboard): Jenny Acheson/Stockbyte/Gettylmages: Back cover (whiteboard): Nemida/GettyImages; Back cover (man using phone): Betsie Van Der Meer/Taxi/Gettylmages; Back cover (woman smiling): PeopleImages.com/DigitalVision/GettyImages; Back cover (name tag): Tetra Images/GettyImages; Back cover (handshake): David Lees/Taxi/GettyImages; screenshots on p. x from Interchange 5e Self-Study, Jack C. Richards with Jonathan Hull and Susan Proctor; screenshots on pp. xi-xiv from Interchange 5e Student's Book 1, Jack C. Richards with Jonathan Hull and Susan Proctor; screenshots on p. xv and p. xvi (T) from Interchange 5e Self-Study, Jack C Richards with Jonathan Hull and Susan Proctor; screenshot on p. xvi (B) from Interchange 5e Games, Jack C. Richards with Jonathan Hull and Susan Proctor; screenshots on p. xvii from Interchange 5e Workbook 1, Jack C. Richards with Jonathan Hull and Susan Proctor; screenshot on p. xviii from Interchange 5e Teacher's Edition 1, Jack C. Richards with Jonathan Hull and Susan Proctor; screenshot on p. xviii from Interchange 5e Complete Assessment Program, Jack C. Richards with Jonathan Hull and Susan Proctor; p. xix (woman with whiteboard): Jenny Acheson/Stockbyte/GettyImages; p. xix (whiteboard): Nemida/GettyImages; screenshots on p. xix from Interchange 5e Student's Book 1, Jack C. Richards with Jonathan Hull and Susan Proctor; screenshot on p. xx (L) from Interchange 5e Supplementary Resources Overviews, Jack C. Richards with Jonathan Hull and Susan Proctor; screenshot on p. xx (R) from Interchange 5e Teacher's Resource Worksheets, Jack C. Richards with Jonathan Hull and Susan Proctor; p. xxiii: Caiaimage/Chris Ryan/GettyImages; p. 2 (header), p. iv (Unit 1): M G Therin Weise/Photographer's Choice RF/Gettylmages; p. 4 (photo 1): Hill Street Studios/Tobin Rogers/Blend Images/GettyImages; p. 4 (photo 2): Steve Debenport/E+/GettyImages; p. 4 (photo 3): Monty Rakusen/Cultura/ Gettylmages; p. 4 (photo 4): Jose Luis Pelaez Inc/Blend Images/Gettylmages; p. 4 (photo 5): Peter Cade/Iconica/GettyImages; p. 4 (photo 6): Sofia p. 4 (photo 3), Peter Cade/Icolica/GettyImages, p. 4 (photo 5), Solia Bagdasarian/EyeEm/GettyImages; p. 4 (photo 7): Jon Feingersh/Blend Images/ GettyImages; p. 4 (photo 8): Echo/Cultura/GettyImages; p. 6 (T): Caiaimage/Sam Edwards/Caiaimage/GettyImages; p. 6 (B): DragonImages/iStock/Getty Images Plus/GettyImages; p. 7 (T): Jamie McCarthy/Getty Images Entertainment/ Gettylmages; p. 7 (B): Pool/Samir Hussein/Wirelmage/Gettylmages; p. 8 (header), p. iv (Unit 2): Hero Images/GettyImages; p. 8 (babysitter): Jonas unruh/ E+/Gettylmages; p. 8 (fitness instructor): Jutta Klee/Canopy/Gettylmages; p. 8 (office assistant): Sturti/E+/GettyImages; p. 8 (sales associate): Matthias Tunger/ DigitalVision/GettyImages; p. 8 (social media assistant): Tim Robberts/Taxi/ Gettylmages; p. 8 (tutor): Prasit photo/Moment/Gettylmages; p. 9 (T): Hero GettyImages; p. 5 (tutor): Prasti photo/Moment/GettyImages; p. 9 (1): Hero Images/GettyImages; p. 9 (C): Westend61/GettyImages; p. 9 (B): Westend61/ GettyImages; p. 10: Steve Debenport/E+/GettyImages; p. 11 (T): Marc Romanelli/Blend Images/GettyImages; p. 11 (B): Yellow Dog Productions/ Iconica/GettyImages; p. 11 (taxi driver): Monty Rakusen/Cultura/GettyImages; p. 11 (Kristina): Yellow Dog Productions/Iconica/GettyImages; p. 13 (Danny): Distriction and the second Maskot/Gettylmages; p. 15 (electrician): Pamela Moore/E+/Gettylmages; p. 15 (IT worker): Echo/Cultura/GettyImages; p. 15 (B): i love images/Cultura/ GettyImages; p. 16 (header), p. iv (Unit 3): John Fedele/Blend Images/ GettyImages; p. 16 (white mug): Steve Gorton/Dorling Kindersley/GettyImages; Det for the set of Stock/Getty Images Plus/GettyImages; p. 16 (orange mug): Markus Guhl/ Stock/GettyImages; p. 16 (red mug): ampols/iStock/GettyImages Plus/ GettyImages; p. 16 (pink mug): Pavlo Vakhrushev/Hemera/Getty Images Plus/ Gettylmages; p. 16 (purple mug): Ozii45/iStock/Getty Images Plus/Gettylmages; p. 16 (brown mug): spaxiax/iStock/Getty Images Plus/GettyImages; p. 16 (black mug): DaddyBit/iStock/Getty Images Plus/GettyImages; p. 16 (gray mug): ambassador806/iStock/Getty Images Plus/GettyImages; p. 17 (B): londoneye/ E+/GettyImages; p. 17: Nick David/Iconica/GettyImages; p. 17: londoneye/ Vetta/Gettylmages; p. 19 (tie): Phil Cardamone/E+/Gettylmages; p. 19 (bracelet): Elnur Amikishiyev/Hemera/GettyImages Plus/GettyImages; p. 19 (bracelet): Elnur Amikishiyev/Hemera/GettyImages Plus/GettyImages; p. 19 (ring): frender/iStock/GettyImages Plus/GettyImages; p. 19 (shirt): gofotograf/ iStock/Getty Images Plus/GettyImages; p. 19 (belt): clark_fang/iStock/Getty Images Plus/GettyImages; p. 19 (earrings): Tarzhanova/iStock/Getty Images Plus/ Gettylmages; p. 19 (flip-flops): subjug/E+/Gettylmages; p. 19 (socks): Gary Ombler/Dorling Kindersley/Gettylmages; p. 19 (B): Klaus Vedfelt/Iconica/ Gettylmages; p. 20 (jacket): White Packert/The Image Bank/Gettylmages; p. 20 (coat): Steve Gorton/Dorling Kindersley/Gettylmages; p. 20 (orange sweater): ARSELA/iStock/Getty Images Plus/Gettylmages; p. 20 (grey sweater): popovaphoto/iStock/Getty Images Plus/GettyImages; p. 20 (gold rings): Tarek El Sombati/E+/Gettylmages; p. 20 (silver rings): Burazin/Photographer's Choice/

Gettylmages; p. 21 (TR): Ivo Peer/EyeEm/Gettylmages; p. 21 (TL): martinedoucet/E+/Gettylmages; p. 21 (BR): Richard Boll/Photographer's Choice/ Gettylmages; p. 21 (BL): AI Freni/The LIFE Images Collection/Gettylmages; p. 22 (header), p. iv (Unit 4): Westendé/Gettylmages; p. 22 (T): Philip Othberg/ EyeEm/Gettylmages; p. 23 (T): Mark Metcalfe/Getty Images Entertainment/ Gettylmages; p. 23 (C): Leon Bennett/Wirelmage/Gettylmages; p. 23 (Seth): Halfpoint/iStock/Getty Images Plus/GettyImages; p. 23 (Leanne): Caiaimage/ Martin Barraud/Caiaimage/GettyImages; p. 23 (B): Ollie Millington/WireImage/ GettyImages; p. 24 (Adele): Joern Pollex/Getty Images Entertainment/ Gettylmages; p. 24 (Steph Curry): TPG/Getty Images Entertainment/ Gettylmages; p. 24 (Star Wars): Bravo/NBCUniversal/Gettylmages; p. 24 (Top chef): Atlaspix/Alamy; p. 25 (Alexis): Todor Tsvetkov/E+/GettyImages; p. 25 (Jacob): Neustockimages/E+/GettyImages; p. 25 (Tyler): fotostorm/E+/ GettyImages; p. 25 (Andrew): panic_attack/iStock/Getty Images Plus/ Gettylmages; p. 25 (B): Henrik Sorensen/Iconica/Gettylmages; p. 25 (Connor): Hero Images/GettyImages; p. 25 (Camila): Tetra Images/Brand X Pictures/ Gettylmages; p. 27 (B): STAN HONDA/AFP/Gettylmages; p. 27 (C): Noel Vasquez/GC Images/Gettylmages; p. 27 (T): Michael Tran/FilmMagic/ Gettylmages; p. 28 (leather jacket): deniztuyel/iStock/Getty Images Plus/ Gettylmages; p. 28 (wool jacket): Leonid Nyshko/iStock/Getty Images Plus/ GettyImages; p. 28 (silk shirt): popovaphoto/iStock/Getty Images Plus/ GettyImages; p. 28 (cotton shirt): gofotograf/iStock/Getty Images Plus/ GettyImages; p. 28 (laptop): MyImages_Micha/iStock/Getty Images Plus/ GettyImages; p. 28 (desktop computer): Ryan McVay/Photodisc/GettyImages; p. 29: Chad Slattery/The Image Bank/GettyImages; p. 30 (header), p. iv (Unit 5): eli_asenova/E+/GettyImages; p. 30 (James): alvarez/E+/GettyImages; p. 30 (Betty): Image Source/GettyImages; p. 30 (Bahles): Avale2 E*/GettyImages; p. 30 (Betty): Image Source/GettyImages; p. 30 (Robert): Siri Stafford/Stone/ GettyImages; p. 30 (Patricia): Courtney Keating/E+/GettyImages; p. 30 (Deborah): Juanmonino/E+/GettyImages; p. 30 (Arturo): Kevin Dodge/Blend Images/GettyImages; p. 30 (Joseph): Izabela Habur/E+/GettyImages; p. 30 (Keiko): Paul Simcock/Blend Images/GettyImages; p. 30 (Joshua): Liam Norris/ Cultura/Gettylmages; p. 30 (Nicole): Westend61/Brand X Pictures/Gettylmages; p. 30 (Veronica): lukas_zb/iStock/Gettylmages Plus/Gettylmages; p. 30 (Andrew): BDLM/Cultura/Gettylmages; p. 30 (Emily): Robert Daly/Caiaimage/ Gettylmages; p. 30 (Alyssa): Westend61/Gettylmages; p. 30 (Ethan): Compassionate Eye Foundation/Photodisc/GettyImages; p. 31 (Quincy Jones): Jason LaVeris/FilmMagic/GettyImages; p. 31 (Rashida Jones): Barry King/ FilmMagic/GettyImages; p. 31 (Ashton Kutcher): JB Lacroix/WireImage/ GettyImages; p. 31 (Mila Kunis): Vera Anderson/WireImage/GettyImages; p. 31 (Emma Roberts): Noam Galai/Getty Images North America/GettyImages; p. 31 (Julia Roberts): Dan MacMedan/WireImage/GettyImages; p. 31 (Cameron Diaz): (Jason LaVeris/FilmMagic/GettyImages; p. 31 (Nicole Richie): Jeffrey Mayer/ WireImage/GettyImages; p. 31 (BL): Vladimir Serov/Blend Images/GettyImages; p. 31 (Max): Flashpop/DigitalVision/GettyImages; p. 31 (Tina): Michael Blann/ Iconica/GettyImages; p. 31 (BR): Oliver Strewe/Lonely Planet Images/ GettyImages; p. 32 (man calling): Jed Share/Kaoru Share/Blend Images/ GettyImages; p. 32 (woman calling): Justin Lambert/DigitalVision/GettyImages; p. 32 (woman chatting): Johnny Greig/iStock/Getty Images Plus/GettyImages; p. 32 (girl chatting): Tim Robberts/The Image Bank/GettyImages; p. 33 (T): Stuart Fox/Gallo Images/GettyImages; p. 33 (B): David Sacks/DigitalVision/ Stuar Pox Galio Images/GettyImages; p. 33 (b): David Sacks/Digitalvision/ GettyImages; p. 33 (C): Aping Vision/STS/Photodisc/GettyImages; p. 33 (Luis): yellowdog/Image Source/GettyImages; p. 33 (Vicky): XiXinXing/GettyImages; p. 34 (T): Robert Daly/Caiaimage/GettyImages; p. 34 (B): Nerida McMurray Photography/DigitalVision/GettyImages; p. 35 (TR): Hero Images/GettyImages; p. 35 (TL): Francesco Ridolfi/Cultura/GettyImages; p. 35 (BR): Compassionate Eye Foundation/Natasha Alipour Faridani/DigitalVision/GettyImages; p. 35 (BL): Edgardo Contreras/Taxi/GettyImages; p. 36 (header), p. iv (Unit 6): Thomas Barwick/DigitalVision/GettyImages; p. 36 (TL): Thomas Barwick/Stone/ GettyImages; p. 36 (TR): RuslanDashinsky/iStock/Getty Images Plus/ Gettylmages; p. 36 (swimming fins): Bluemoon Stock/Stockbyte/Gettylmages; p. 36 (shoes): yasinguneysu/E+/GettyImages; p. 36 (golf ball): Duncan Babbage/ E+/GettyImages; p. 36 (volleyball): pioneer111/iStock/Getty Images Plus/ Gettylmages; p. 36 (karate uniform): Comstock/Stockbyte/Gettylmages; p. 36 (fitness ball): ayzek/iStock/Getty Images Plus/GettyImages; p. 36 (yoga mat): Serg Myshkovsky/E+/Gettylmages; p. 36 (soccer ball): Creative Crop/ DigitalVision/GettyImages; p. 36 (bicycle): Comstock/Stockbyte/GettyImages; p. 37 (TR): Mike Kemp/Blend Images/GettyImages; p. 37 (TL): Tim Kitchen/The Image Bank/GettyImages; p. 39 (TR): Jon Bradley/The Image Bank/GettyImages; p. 39 (BR): Studio J Inc/GettyImages; p. 39 (Steph): ATELIER CREATION PHOTO/ Stock/Getty Images Plus/GettyImages; p. 39 (Mick): ATELIER CREATION PHOTO/IStock/Getty Images Plus/GettyImages; p. 40 (T): ImagesBazaar/ GettyImages; p. 40 (Ex 12.1): Ann Summa/Photolibrary/GettyImages; p. 40 (Ex 12.2): Portra Images/Iconica/GettyImages; p. 40 (Ex 12.3): mediaphotos/E+/ Gettylmages; p. 40 (Ex 12.4): T./Stone/Gettylmages; p. 41 (1): Maximilian Stock Ltd./The Image Bank/Gettylmages; p. 41 (BR): Gary Burchell/DigitalVision/ Gettylmages; p. 42: Hero Images/Gettylmages; p. 43: Diana Mulvihill/The Image Bank/Gettylmages; p. 44 (header), p. iv (Unit 7): edwardolive/iStock/Getty Images Plus/Gettylmages; p. 44 (social media): sturti/iStock/Getty Images Plus/ Gettylmages; p. 44 (go dancing): Tom Merton/Caiaimage/Gettylmages; p. 44 (listen to music): Sam Edwards/Caiaimage/GettyImages; p. 44 (play video games): Robert Deutschman/DigitalVision/Gettylmages; p. 44 (read): John Lund/ Marc Romanelli/Blend Images/Gettylmages; p. 44 (relax): SolStock/E+/ Gettylmages; p. 44 (spend time): Image Source/Gettylmages; p. 44 (watch TV): Dan Dalton/Caiaimage/GettyImages; p. 44 (CR): Caiaimage/Paul Bradbury/ OJO+/Gettylmages; p. 44 (BR): Hero Images/Gettylmages; p. 44 (Cara): Caiaimage/Paul Bradbury/OJO+/GettyImages; p. 44 (Neil): Ezra Bailey/Taxi/ GettyImages; p. 45: Westend61/GettyImages; screenshot on p. xii from Interchange 5e Student's Book 1, Jack C. Richards with Jonathan Hull and Susan Proctor; p. 46: chinaface/E+/GettyImages; p. 47 (T): AleksandarNakic/E+/ Gettylmages; p. 47 (B): Songquan Deng/iStock/Getty Images Plus/Gettylmages; p. 48: Elena Elisseeva/iStock/Getty Images Plus/GettyImages; p. 49 (T) AYOTOGRAPHY/iStock/Getty Images Plus/GettyImages; p. 49 (C): Gato

Desaparecido/Alamy; p. 49 (B): simon's photo/Moment/GettyImages; p. 50 (header), p. iv (Unit 8): GARDEL Bertrand/hemis.fr/Gettylmages; p. 50: Miles Ertman/All Canada Photos/Gettylmages; p. 52: Chris Bennett/Gettylmages; p. 53 (downtown): Anne Sophie Dhainaut/EyeEm/Gettylmages; p. 53 (suburb): Bob O'Connor/Stone/Gettylmages; p. 53 (shopping district): Busà Photography/Moment/GettyImages; p. 53 (college campus): Witold Skrypczak/ Lonely Planet Images/GettyImages; p. 53 (business district): Julian Elliott Photography/Photolibrary/GettyImages; p. 53 (theater district): Jerry Driendl/ Stone/GettyImages; p. 53 (industrial district): ULTRA.F/Taxi Japan/GettyImages; p. 53 (small town): Barry Winiker/Photolibrary/Gettylmages; p. 53 (BR): UpperCut Images/Stockbyte/Gettylmages; p. 53 (Alana): UpperCut Images Stockbyte/GettyImages; p. 53 (Barry): franckreporter/E+/GettyImages; p. 54: Guillermo Murcia/Moment/GettyImages; p. 55 (T): Noriko Hayashi/Bloomberg/ GettyImages; p. 55 (C): Alessandra Santorelli/REX/Shutterstock; p. 55 (B): migstock/Alamy; p. 58 (header), p. vi (Unit 9): Tom Merton/Caiaimage/ Gettylmages; p. 58 (long hair): Portra Images/DigitalVision/Gettylmages; p. 58 (short hair): KidStock/Blend Images/GettyImages; p. 58 (straight hair): Rick Gomez/Blend Images/GettyImages; p. 58 (curly hair): Rainer Holz/Westend61/ GettyImages; p. 58 (bald): wickedpix/iStock/Getty Images Plus/GettyImages; p. 58 (mustache and beard): shapecharge/E+/Gettylmages; p. 58 (young): RedChopsticks/GettyImages; p. 58 (middle-aged): Caiaimage/Chris Ryan/ OJO+/Gettylmages; p. 58 (elderly): David Sucsy/E+/Gettylmages; p. 58 (handsome): Yuri_Arcurs/iStock/Getty Images Plus/GettyImages; p. 58 (good-looking): Wavebreakmedia Ltd/Getty Images Plus/GettyImages; p. 58 (pretty): AntonioGuillem/iStock/Getty Images Plus/GettyImages; p. 58 (short): Ana Abejon/E+/Gettylmages; p. 58 (fairly short): DRB Images, LLC/E+/ Gettylmages; p. 58 (medium height): 4x6/E+/Gettylmages; p. 58 (pretty tall): momentimages/Gettylmages; p. 58 (very tall): Photodisc/Stockbyte/ Gettylmages; p. 59: Tim Robberts/Taxi/Gettylmages; p. 61 (Boho): Christian Vierig/Wirelmage/Gettylmages; p. 61 (Classic): aleksle/E+/Gettylmages; p. 61 (Hipster): SeanShot/E+/GettyImages; p. 61 (Streetwear): Peter Muller/Cultura/ Gettylmages; p. 63 (TL): Robert Cornelius/Hulton Archive/Gettylmages; p. 63 (BL): Dougal Waters/DigitalVision/GettyImages; p. 63 (TR): NASA/Getty Images North America/GettyImages; p. 63 (BR): Tim Stewart News/REX/Shutterstock; p. 64 (header), p. vi (Unit 10): Paul Andrew Lawrence/Visuals Unlimited, Inc./ Gettylmages; p. 64 (theme park): Danielle Gali/AWL Images/Gettylmages; p. 64 (go dancing): Diverse Images/UIG/GettyImages; p. 64 (space center): Hiroyuki Matsumoto/Photographer's Choice/GettyImages; p. 64 (Cuban food): 424846/ Hemera/Getty Images Plus/GettyImages; p. 64 (alligator): LaDora Sims/ Moment/Gettylmages; p. 67: Masaaki Toyoura/The Image Bank/Gettylmages; p. 68: Dan Dalton/Caiaimage/GettyImages; p. 69 (TR): Anna_Shepulova/iStock/ Getty Images Plus/GettyImages; p. 69 (CL): James Devaney/WireImage/ Gettylmages; p. 69 (CR): Simon Brown NI/Photolibrary/Gettylmages; p. 69 (BL): Romilly Lockyer/Photographer's Choice/GettyImages; p. 71: CoCam/iStock/ Getty Images Plus/GettyImages; p. 72 (header), p. vi (Unit 11): Tetra Images/ Gettylmages; p. 72 (beautiful): Sylvain Sonnet/Gettylmages; p. 72 (ugly): donvictorio/iStock/Getty Images Plus/GettyImages; p. 72 (BR): Jane Sweeney/ AWL Images/GettyImages; p. 73: 2630ben/iStock/Getty Images Plus/ GettyImages; p. 74 (CR): Andrew Bain/Lonely Planet Images/GettyImages; p. 74 (photo 1): Michele Falzone/The Image Bank/GettyImages; p. 74 (photo 2): seng chye teo/Moment/GettyImages; p. 74 (photo 3): WitR/iStock/Getty Images Plus/GettyImages; p. 74 (photo 4): Photo by Hanneke Luijting/Moment/ GettyImages; p. 74 (photo 5): f11photo/iStock/Getty Images Plus/GettyImages; p. 74 (photo 6): Panoramic Images/Panoramic Images/GettyImages; p. 75 (TR): Julius Reque/Moment Mobile/GettyImages; p. 75 (CR): Christian Kober/ robertharding/Gettylmages; p. 75 (Jason): svetikd/E+/Gettylmages; p. 75 (Claudia): Hill Street Studios/Blend Images/GettyImages; p. 76 (TR): Eric Lo/ Moment/GettyImages; p. 76 (BR): 153photostudio/iStock/Getty Images Plus/ GettyImages; p. 77 (TR): Manfred Gottschalk/Lonely Planet Images/ Gettylmages; p. 77 (CL): Jeremy Woodhouse/Photographer's Choice RF/ Gettylmages; p. 77 (CR): Kimberley Coole/Lonely Planet Images/Gettylmages; p. 78 (header), p. vi (Unit 12): Paul Bradbury/Caiaimage/Gettylmages; p. 79 (sore throat): BSIP/UIG/Universal Images Group/Gettylmages; p. 79 (fever): Tom Le Goff/DigitalVision/Gettylmages; p. 79 (toothache): Eric Audras/ONOKY/ Gettylmages; p. 79 (burn): Jurgute/iStock/Getty Images Plus/Gettylmages; p. 80: annebaek/E+/Gettylmages; p. 81 (TR): Yuri_Arcurs/E+/Gettylmages; p. 81 (BR): simarik/E+/Gettylmages; p. 82: PeopleImages.com/DigitalVision/ Gettylmages; p. 83: rbiedermann/iStock/Getty Images Plus/GettyImages; p. 83 (B/G): Johnny Lye/iStock/Getty Images Plus/GettyImages; p. 85 (stomachache): IAN HOOTON/Science Photo Library/GettyImages; p. 85 (insect bite): BURGER/PHANIE/Canopy/GettyImages; p. 85 (nosebleed): LEA PATERSON/ SCIENCE PHOTO LIBRARY/Science Photo Library/GettyImages; p. 85 (hiccups): Peopleinages/istock/Getty Images Plus/GettyImages; p. 85 (CL): Image Source/Photodisc/GettyImages; p. 85 (CL): Pascal Broze/ONOKY/GettyImages; p. 85 (CR): kali9/E+/Gettylmages; p. 86 (header), p. vi (Unit 13): Hero Images/ Hero Images/GettyImages; p. 86 (apple pie): John Montana/StockFood Creative/GettyImages; p. 86 (chocolate): Thomas Francois/iStock/Getty Images Plus; p. 86 (french fries): Rachel Weill/UpperCut Images/GettyImages; p. 86 (hamburger): Westend61/GettyImages; p. 86 (ice-cream cone): Oksana Dzhaketi/EyeEm/EyeEm/GettyImages; p. 86 (pasta): jon whitaker/Dorling Kindersley/Gettylmages; p. 86 (sandwich): julie clancy/Moment/Gettylmages; p. 86 (sushi): Foodcollection/GettyImages; p. 86 (BR): Cultura RM Exclusive/ Matelly/Cultura Exclusive; p. 87 (bland): powerbeephoto/iStock/Getty Images Plus/Gettylmages; p. 87 (delicious): Agnieszka Kirinicjanow/E+/Gettylmages; p. 87 (greasy): Foodcollection/GettyImages; p. 87 (healthy): matka_Wariatka/ iStock/Getty Images Plus/GettyImages; p. 87 (rich): Luzia Ellert/StockFood Creative/GettyImages; p. 87 (salty): magnetcreative/iStock/Getty Images Plus/ GettyImages; p. 87 (spicy): Floortje/E+/GettyImages; p. 88 (board): Jon Schulte/E+/GettyImages; p. 88 (B/G): Sonya_illustration/iStock/Getty Images Plus; p. 88 (BR): andresr/E+/Gettylmages; p. 89: NicoleArnoldPhotography/ Gettylmages; p. 90 (TR): Justin Geoffrey/Iconica/Gettylmages; p. 90 (girl): Peopleinages, E+/Gettylmages; p. 90 (burger): Yurika Yamada/EyeEm/EyeEm/ Gettylmages; p. 91: JGI/Jamie Grill/Blend Images/Gettylmages; p. 92 (header), p. vi (Unit 14): Bjarki Reyr/Stone/GettyImages; p. 93: andresr/E+/GettyImages; p. 94 (L): Mint Images – Liesel Bockl/Mint Images RF/GettyImages; p. 94 (C):

Celia Peterson/arabianEye/GettyImages; p. 94 (R): Dave and Les Jacobs/ Kolostock/Blend Images/GettyImages; p. 95 (T): Witold Skrypczak/Lonely Planet Images/GettyImages; p. 95 (B): Stuart Westmorland/Photographer's Choice/GettyImages; p. 96: Al Rod/Stockbyte/GettyImages; p. 97 (TR): Canadian Space Agency/RADARSAT/NASA/Science Photo Library; p. 97 (CL): Australian Scenics/Photolibrary/GettyImages; p. 97 (BR): TERADAT SANTIVIVUT/E+/GettyImages; p. 99: itkin_photo/iStock/Getty Images Plus/ Gettylmages; p. 100 (header), p. vi (Unit 15): Diverse Images/UIG/Universal Images Group/Gettylmages; p. 100 (CR): Westend61/Gettylmages; p. 100 (BR): Harges Group/Gettylmages, p. 100 (cN), westerioo / Gettylmages, p. 100 (cN). Hero Images/Hero Images/Gettylmages; p. 102 (TR): Miroslav Georgijevic/ Vetta/Gettylmages; p. 102 (R): Ariel Skelley/Blend Images/Gettylmages; p. 102 (Jake): Ariel Skelley/Blend Images/GettyImages; p. 102 (Caitlin): Joan Vicent Canto Roig/E+/GettyImages; p. 103: Robert Daly/Caiaimage/ GettyImages; p. 105 (TR): Todor Tsvetkov/E+/GettyImages; p. 105 (CL): Tony Garcia/Image Source/GettyImages; p. 105 (CR): Getty Images/Staff/Getty Images News/GettyImages; p. 105 (BL): Cultura Exclusive/We Boldly Went/ Cultura Exclusive/GettyImages; p. 106 (header), p. vi (Unit 16): AntreyPopov/ iStock/Getty Images Plus/GettyImages; p. 106 (BR): Westend61/GettyImages; p. 107 (TR): franckreporter/E+/Gettylmages; p. 100 (BK): Westendo i/Gettylmages; p. 107 (TR): franckreporter/E+/Gettylmages; p. 107 (BR): Catherine Delahaye/Taxi/Gettylmages; p. 109 (CR): Peopleimages/E+/GettyImages; p. 109 (BR): Caiaimage/Tom Merton/OJO+/GettyImages; p. 110 (TR): andresr/E+/GettyImages; p. 110 (CR): andresr/E+/Gettylmages; p. 111 (TR): Michel Porro/Getty Images News/ Gettylmages; p. 111 (B): REMKO DE WAAL/Stringer/AFP/Gettylmages; p. 112: Aksonov/Vetta/GettyImages; p. 113: Wavebreakmedia Ltd/Wavebreak Media/ Getty Images Plus/GettyImages; screenshots on pp. T114-131 from Interchange 5e Student's Book 1, Jack C. Richards with Jonathan Hull and Susan Proctor

Video still on p. xv (B) by Nesson Media Boston Inc.